

KLE ACADEMY OF HIGHER EDUCATION AND RESEARCH

(Formerly known as KLE University)

(Deemed-to-be-University established u/s 3 & 12B of the UGC Act, 1956)
Accredited A+ Grade by NAAC (3rd Cycle) Placed in Category 'A' by MoE (Gol)

Name Of Value-Added Courses – 2023 Total- 75 (59) / (4876) students Sl. No VAC				
51, 110	Name of Institution	Code		
MEDICAL – 31 (19)				
1.	"Psychology-101; Mental Wellbeing & Rejuvenation"	VJ1		
2.	Basic Principles of Cell Culture Techniques	VJ2		
3.	NRP Workshop 2023	VJ3		
4.	Health Education and Promotion	VJ4		
5.	GLAUCOMA SCREENING	VJ5		
6.	Imaging in Neurology	VJ6		
7.	Health Behavior and Sociology	VJ7		
8.	Scientific Writing Skills	VJ8		
9.	Computer Skills	VJ9		
10.	CEREBRAL VISUAL IMPAIRMENT (CVI): "The Blind Brain!	VJ10		
11.	Helping Babies Breathe	VJ11		
12.	Laboratory A Clinicians Seventh Sense	VJ12		
13.	Interactive, hands on value added course on "Diagnostic Microbiology skills for better patient care" for Post graduates, Graduates' & Interns	VJ13		
14.	Basics of Mechanical Ventilation	VJ14		
15.	Basic of Perioperative Transesophageal Echocardiography	VJ15		
16.	Basic Course in Hematology	VJ16		
17.	Bioethics in Patient Care	VJ17		
18.	ECG Value Added Courses	VJ18		
19.	Basic Life Support	VJ19		
20.	Advanced Cardiac Life Support	VJ20		
21.	Disaster Management	VJ21		
22.	Health Communication	VJ22		
23.	Leadership Skills	VJ23		
24.	Personality Development	VJ24		
25.	Principles of Fracture Fixation	VJ25		
26.	Utilization of Artificial intelligence in Drug Research	VJ26		
27.	Health Tech Bridge Course	VJ27		



KLE ACADEMY OF HIGHER EDUCATION AND RESEARCH

(Formerly known as KLE University)

(Deemed-to-be-University established u/s 3 & 12B of the UGC Act, 1956)
Accredited A+ Grade by NAAC (3rd Cycle) Placed in Category 'A' by MoE (Gol)

28. Skills in the Diet Management VJ28 29. Plastering Techniques and Splinting VJ29 30. Urolithiasis and Diet VJ30 31. Preventive Nephrology VJ31 DENTAL – 13 32. Extra Oral Radiographic Techniques VD1 33. Preparation For Entrance Examination VD2 34. Hematological Interpretations VD3 35. Trans-Alveolar Method Of Tooth Extraction And IM/IV VD4 Demonstration VD5 36. Smile Designing VD5 37. Stainless Steel Crown In Primary Molars Of Children VD6 38. Molar Endodontics (Root Canal Treatment On Extracted Molar Tooth Using Hand Instruments) VD8 39. Minor Surgical Periodontics VD8 40. General & Clinical Photography VD9 41 Tobacco Counselling VD10 42. Communication Skill (2 Year Course) VD11 43. Early Clinical Exposure VD12 44. Medical Marketing And Medical Tourism VA			
30. Urolithiasis and Diet VJ30			
31. Preventive Nephrology VJ31			
DENTAL - 13			
32. Extra Oral Radiographic Techniques VD1 33. Preparation For Entrance Examination VD2 34. Hematological Interpretations VD3 35. Trans-Alveolar Method Of Tooth Extraction And IM/IV Demonstration VD4 36. Smile Designing VD5 37. Stainless Steel Crown In Primary Molars Of Children VD6 38. Molar Endodontics (Root Canal Treatment On Extracted Molar Tooth Using Hand Instruments) VD7 39. Minor Surgical Periodontics VD8 40. General & Clinical Photography VD9 41. Tobacco Counselling VD10 42. Communication Skill (2 Year Course) VD11 43. Early Clinical Exposure VD12 44. Medical Emergencies VD13 AYURVEDA – 12 (8) 45. Samsiddha Level III VA1 46. Medical Marketing And Medical Tourism VA2 47. Sadhanam VA3 48. Financial Management VA4 49. Samskara VA5			
33. Preparation For Entrance Examination VD2			
33. Preparation For Entrance Examination VD2 34. Hematological Interpretations VD3 35. Trans-Alveolar Method Of Tooth Extraction And IM/IV Demonstration VD4 36. Smile Designing VD5 37. Stainless Steel Crown In Primary Molars Of Children VD6 38. Molar Endodontics (Root Canal Treatment On Extracted Molar Tooth Using Hand Instruments) VD7 39. Minor Surgical Periodontics VD8 40. General & Clinical Photography VD9 41. Tobacco Counselling VD10 42. Communication Skill (2 Year Course) VD11 43. Early Clinical Exposure VD12 44. Medical Emergencies VD13 AYURVEDA – 12 (8) 45. Samsiddha Level III VA1 46. Medical Marketing And Medical Tourism VA2 47. Sadhanam VA3 48. Financial Management VA4 49. Samskara VA5 50. Personality Development VA7			
34. Hematological Interpretations VD3 35. Trans-Alveolar Method Of Tooth Extraction And IM/IV Demonstration VD4 36. Smile Designing VD5 37. Stainless Steel Crown In Primary Molars Of Children VD6 38. Molar Endodontics (Root Canal Treatment On Extracted Molar Tooth Using Hand Instruments) VD7 39. Minor Surgical Periodontics VD8 40. General & Clinical Photography VD9 41. Tobacco Counselling VD10 42. Communication Skill (2 Year Course) VD11 43. Early Clinical Exposure VD12 44. Medical Emergencies VD13 AYURVEDA – 12 (8) 45. Samsiddha Level III VA1 46. Medical Marketing And Medical Tourism VA2 47. Sadhanam VA3 48. Financial Management VA4 49. Samskara VA5 50. Personality Development VA6 51. GCP			
35. Trans-Alveolar Method Of Tooth Extraction And IM/IV Demonstration VD4 36. Smile Designing VD5 37. Stainless Steel Crown In Primary Molars Of Children VD6 38. Molar Endodontics (Root Canal Treatment On Extracted Molar Tooth Using Hand Instruments) VD7 39. Minor Surgical Periodontics VD8 40. General & Clinical Photography VD9 41. Tobacco Counselling VD10 42. Communication Skill (2 Year Course) VD11 43. Early Clinical Exposure VD12 44. Medical Emergencies VD13 AYURVEDA – 12 (8) 45. Samsiddha Level III VA1 46. Medical Marketing And Medical Tourism VA2 47. Sadhanam VA3 48. Financial Management VA4 49. Samskara VA5 50. Personality Development VA6 51. GCP VA7			
37. Stainless Steel Crown In Primary Molars Of Children VD6 38. Molar Endodontics (Root Canal Treatment On Extracted Molar Tooth Using Hand Instruments) VD7 39. Minor Surgical Periodontics VD8 40. General & Clinical Photography VD9 41. Tobacco Counselling VD10 42. Communication Skill (2 Year Course) VD11 43. Early Clinical Exposure VD12 44. Medical Emergencies VD13 AYURVEDA – 12 (8) 45. Samsiddha Level III VA1 46. Medical Marketing And Medical Tourism VA2 47. Sadhanam VA3 48. Financial Management VA4 49. Samskara VA5 50. Personality Development VA6 51. GCP VA7			
38. Molar Endodontics (Root Canal Treatment On Extracted Molar Tooth Using Hand Instruments) VD7 39. Minor Surgical Periodontics VD8 40. General & Clinical Photography VD9 41. Tobacco Counselling VD10 42. Communication Skill (2 Year Course) VD11 43. Early Clinical Exposure VD12 44. Medical Emergencies VD13 AYURVEDA – 12 (8) 45. Samsiddha Level III VA1 46. Medical Marketing And Medical Tourism VA2 47. Sadhanam VA3 48. Financial Management VA4 49. Samskara VA5 50. Personality Development VA6 51. GCP VA7			
Molar Tooth Using Hand Instruments) 39. Minor Surgical Periodontics VD8 40. General & Clinical Photography VD9 41 Tobacco Counselling VD10 42. Communication Skill (2 Year Course) VD11 43. Early Clinical Exposure VD12 44. Medical Emergencies VD13 AYURVEDA – 12 (8) 45. Samsiddha Level III VA1 46. Medical Marketing And Medical Tourism VA2 47. Sadhanam VA3 48. Financial Management VA4 49. Samskara VA5 50. Personality Development VA6 51. GCP VA7			
40. General & Clinical Photography VD9 41 Tobacco Counselling VD10 42. Communication Skill (2 Year Course) VD11 43. Early Clinical Exposure VD12 44. Medical Emergencies VD13 AYURVEDA – 12 (8) 45. Samsiddha Level III VA1 46. Medical Marketing And Medical Tourism VA2 47. Sadhanam VA3 48. Financial Management VA4 49. Samskara VA5 50. Personality Development VA6 51. GCP VA7			
41 Tobacco Counselling VD10 42. Communication Skill (2 Year Course) VD11 43. Early Clinical Exposure VD12 44. Medical Emergencies VD13 AYURVEDA – 12 (8) 45. Samsiddha Level III VA1 46. Medical Marketing And Medical Tourism VA2 47. Sadhanam VA3 48. Financial Management VA4 49. Samskara VA5 50. Personality Development VA6 51. GCP VA7			
42. Communication Skill (2 Year Course) VD11 43. Early Clinical Exposure VD12 44. Medical Emergencies VD13 AYURVEDA – 12 (8) 45. Samsiddha Level III VA1 46. Medical Marketing And Medical Tourism VA2 47. Sadhanam VA3 48. Financial Management VA4 49. Samskara VA5 50. Personality Development VA6 51. GCP VA7			
43. Early Clinical Exposure VD12 44. Medical Emergencies VD13 AYURVEDA – 12 (8) 45. Samsiddha Level III VA1 46. Medical Marketing And Medical Tourism VA2 47. Sadhanam VA3 48. Financial Management VA4 49. Samskara VA5 50. Personality Development VA6 51. GCP VA7			
44. Medical EmergenciesVD13AYURVEDA – 12 (8)45. Samsiddha Level IIIVA146. Medical Marketing And Medical TourismVA247. SadhanamVA348. Financial ManagementVA449. SamskaraVA550. Personality DevelopmentVA651. GCPVA7			
AYURVEDA – 12 (8) 45. Samsiddha Level III VA1 46. Medical Marketing And Medical Tourism VA2 47. Sadhanam VA3 48. Financial Management VA4 49. Samskara VA5 50. Personality Development VA6 51. GCP VA7			
45. Samsiddha Level III VA1 46. Medical Marketing And Medical Tourism VA2 47. Sadhanam VA3 48. Financial Management VA4 49. Samskara VA5 50. Personality Development VA6 51. GCP VA7			
46.Medical Marketing And Medical TourismVA247.SadhanamVA348.Financial ManagementVA449.SamskaraVA550.Personality DevelopmentVA651.GCPVA7			
47. Sadhanam VA3 48. Financial Management VA4 49. Samskara VA5 50. Personality Development VA6 51. GCP VA7			
48. Financial Management VA4 49. Samskara VA5 50. Personality Development VA6 51. GCP VA7			
49. Samskara VA5 50. Personality Development VA6 51. GCP VA7			
50.Personality DevelopmentVA651.GCPVA7			
51. GCP VA7			
52. GLP VA8			
53. Medical Ethics UG & PG VA9			
54. IPR VA10			
55. Samsiddha Level IV VA11			
56. Medical Education Technology VA12			
COP BELGAUM – 02			
57. Karyakoushalam VC1			
58. Basic Enterpreneurship skills VC2			
COP HUBBALI – 01			
59. Yoga and Nutrition VC3			
COP BANGALORE – 01			



KLE ACADEMY OF HIGHER EDUCATION AND RESEARCH

(Formerly known as KLE University)

(Deemed-to-be-University established u/s 3 & 12B of the UGC Act, 1956)
Accredited A+ Grade by NAAC (3rd Cycle) Placed in Category 'A' by MoE (Gol)

60.	Aromatherapy	VC4			
	PHYSIOTHERAPY – 08				
61.	Communication Skills	VP1			
62.	Stress Management	VP2			
63.	Emotional Intelligence	VP3			
64.	Entrepreneurship	VP4			
65.	Introduction To Lymphedema Management	VP5			
66.	Pre-Placement Training	VP6			
67.	Life Skill Training	VP7			
68.	Interpersonal Relationship	VP8			
	NURSING – 06				
69.	Pain Management	VN1			
70.	Psychosocial Rehabilitation	VN2			
71.	Diabetic Care Nursing	VN3			
72.	Infant And Young Child Feeding	VN4			
73.	Lactation Counselor	VN5			
74.	Respectful Maternity Care	VN6			
	HOMOEOPATHY – 01				
75.	75. Counselling Skills Fundamentals VH1				



Department of Pharmacology, Jawaharlal Nehru Medical College, KAHER (Deemed to be University), Belagavi



Organizing, Value Added Course On:

"Psychology-101; Mental Wellbeing & Rejuvenation"

Name of the Department: Pharmacology, J.N. Medical College.

Course Co-ordinator: Dr Anupama M.G.

Venue: Department of Pharmacology

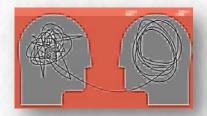


Sr.No	Details		
1.	Name of the Value	"Psychology-101; Mental Wellbeing & Rejuvenation"	
	Added Course		
2.	Need of the course	Sometimes due to mental stress or anxiety or a bad company, people get	
		addicted to toxic substances like drugs, alcohol, tobacco, etc. It is important	
		to remember that substance use disorders are chronic, relapsing disorders	
		associated with significant morbidity, mortality and disability. This course	
	1 1 1 1 1 1 1 1 1 1 1 1 1 1 1 1 1 1 1	propose that there should be some —minimum standards of services available	
1933		for the young youth of our college.	
	-((33)-	The specialized psychotherapies may be out-of-scope in most of colleges,	
	、	however the trained manpower and other facilities must be available for the	
	1.00	following psychosocial services like, Basic psycho-education about the nature	
		of illness, important of treatment adherence, Motivation Enhancement,	
		Reduction of high-risk behavior, Brief Interventions, Relapse Prevention &	
		Counselling for occupational rehabilitation.	
3.	Objectives of the	At the end of the course the student should be able to,	
	course	1. Know the facts and identify types of substance use disorder.	
		2. Promote collective initiatives & self-help for psychological wellbeing	
4.	Target Group	Undergraduate students of Medical Course (50 students in each batch)	
5.	Duration-	16 hrs	
6.	Conducted	Total 5-6 Weeks (On Every Saturday, Time: 2:00pm to 5:00pm)	
7.	Frequency	Once a year	
8.	Teaching Methods	Interactive Lectures, Guest Lectures, Interview with patients, Counselling Sessions & Activities –(Role play / Scripted drama play by students).	
9.	Fees	Nil	
10.	Assessment and Certification Done	Yes	
11.	Feedback collected	Yes	
12.	Pre Tests & Post Tests	Yes	

"Psychology-101; Mental Wellbeing & Rejuvenation"



Sl.No.	Date	Faculty	Topics	Activity
	(2pm to 6pm)			
1	21 / 01/ 2023	Dr. Vinayak Korpade	'Stress busters -	Interview and discussion
			Adopting good habits	with college UG Alumni
			for self-care'	
2	28/01/2023	Dr. Ravindra Honnungar	Elements of drug	Documentary on
			Abuse'	victims of substance
				abuse
3	04/02/2023	Dr. Nayana K. Hashilkar	'Say No to alcohol'	Debate / panel discussion
	2pm to 3pm			• "College drinking, What
	3pm to 4pm	Dr. Sunita Patil		is it? And what to do
				about it?"
4	11/2/2023	Dr. Yasmin Nadaf	'Mindfulness &	Students Activity
			Emotional	Poster Competition
	12000		Intelligence'	



When Youth Volunteer..

They learn..

They can improve the world



Contact Details:

Course Co-ordinator **Dr. Anupama M.G.**Associate professor,

Department of Pharmacology, J.N. Medical College, Belagavi

8970243353

PG Co-ordinator **Dr. Nandhini Devi S**.

Junior Resident,

Department of Pharmacology, J.N. Medical College, Belagavi

7708755253



Department of Pharmacology, Jawaharlal Nehru Medical College &



Basic Science Research Centre, KAHER (Deemed to be University) Organizing

Value Added Course On: "Basics of Cell Culture Techniques"

Course Co-Ordinator: Dr Rekha Nayaka M.R.

This value-added course will provide a solid basis for the understanding of the growth of animal/human cells, with formal lectures and laboratory exercises. Through integrated learning methods, utilizing hands-on training to reinforce lecture material, participants will learn the biological basis and relevance of the process of cell culture techniques. The certificate course will facilitate the trainees to translate these techniques according to their specific research needs.

INTENDED LEARNING OBJECTIVES

- 1.To learn the principles, concept and applications of cell culture techniques
- 2.Lab maintenance and subculturing of cells
- 3. Preservation and cell revival
- 4. Cytotoxicity assay (MTT assay)

WHO SHOULD ATTEND?

The course is designed to address the interest of PGs and PhD students of Medical and Allied Course, scientists and research scholars from different fields of biological sciences including molecular biology, biochemistry, genetics, and biotechnology.

COURSE CONTENT

The program includes a series of lectures and hands-on sessions on the following topics:

Theory

- Introduction to Cell cultures
- Basic techniques of Cell culture
- Application of cell culture techniques

Demonstration and Hands on trial on

- Handling of equipment for the maintenance of cell culture
- Subculturing of suspension cells



[Type here]

- Subculturing of Adherent cells
- Cell viability testing
- Cell counting hemocytometer
- Cell Thawing and Cell freezing
- MTT Assay

DURATION OF THE COURSE: 3 Days (16 Hours)

RESOURCE PERSONS: Faculty of BSRC and Faculty Of Pharmacology

TEACHING METHODS: Interactive Lectures, Hands on training

FREQUENCY OF THE COURSE: Twice in a year

TOTAL PARTICIPANTS: 15 per Batch

REGISTRATION FEES: 1000 Rs/Person

REGISTRATION PROCESS:

Certification Criteria: Certificate will be awarded after successful completion and Assessment of the course by DOAP. Feedback from the Participant will be collected at the end of the course

For Further Enquiry, Please Contact

Dr Rekha Nayaka M.R

Department of Pharmacology,

JNMC, Belagavi

9900017699

drrekhanayakamr@gmail.com

HOD of Dept of Pharmacology

Dr Nayana Hashilkar

Incharge director of BSRC Course Co-Ordinator

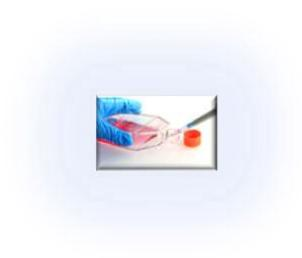
Ramesh Parajape

Dr Rekha Nayaka M.R













Indian Academy of Pediatrics & National Neonatology Forum Basic Newborn Care & Resuscitation Program (Part-1)







First Golden Minute Project



Organised by,

Department of Pediatrics

KLE Academy of Higher Education & Research's

J. N. Medical College, Belagavi &

Belagavi Association of Pediatrics, Belagavi

Venue: KLE Advanced Simulation Center & Clinical Skill Lab, KAHER, J N Medical College, Belagavi. Date: 26th February 2022

Partner Organizations:

Latter Day Saints Charities (LDSC), The Federation of Obstetric and Gynecological Societies of India (FOGSI), Society of Midwives of India (SOMI),

Trained Nurses Association of India (TNAI)

Under Academic Grant from @ Give2Asia, India







CONSTITUENT UNIT OF KLE ACADEMY OF HIGHER EDUCATION & RESEARCH
Accredited "A" Grade by NAAC (2nd cycle) Placed in Category "A" by MHRD (Gol)

DEPARTMENT OF PUBLIC HEALTH



Value Added Course

_____ On ____

HEALTH EDUCATION AND PROMOTION

AIM

This course aims to prepare dynamic health education specialists to work in a variety of settings including health care organizations, non-profit organizations, community settings, government organizations, private health care agencies, research, policy and educational institutions etc.

OBJECTIVE

At the end of the course candidates will be able to,

- > Explain the role of health education and promotion in health care as well as within culturally diverse populations.
- Assess individual and group health education and promotion needs.
- Create or select effective health education programs.

DURATION: 4 Weeks (16 hours) MEDIUM OF INSTRUCTION: English

COURSE CONTENT

- ➤ Introduction to Health education: Definition, Aims and objectives, changing concepts, scope and evolution of health education.
- ➤ Health promotion: Definition, Concept, Principles, Strategies of health promotion.
- > Principles of health education.
- > Role of Health education specialists.
- > Approaches to health education.
- > Models and contents of health education.
- ➤ Health education and training methods: Training need assessment (TNA), Formulation of objectives, Curriculum designing and implementation, Communications skills, Educational aids and evaluation.
- > Planning of health education.

KLE ACADEMY OF HIGHER EDUCATION AND RESEARCH (Deemed – to – be University) JAWAHARLAL NEHRU MEDICAL COLLEGE BELAGAVI DEPARTMENT OF OPHTHALMOLOGY

VALUE ADDED COURSE

GLAUCOMA SILENT THIEF OF SIGHT

Course Co-ordinators:

Dr. Chethana Warad Dr. Pragya Porwal Dr.Farheen Maniyar Dr.Rohini DK

Time: 9am to 2 pm

Venue: Seminar Hall, Dept. of Ophthalmology

S.No.		
1	Name of the value added	Glaucoma "silent thief of sight"
	course	
2	Need of the course	Glaucoma has been known at least since anti- and yet, researchers today still do not know causes it in most cases. There are treatments to vision loss, but no cure, making it a leading ca- blindness all over the world. With early detection treatment, it is possible to slow progression of disease and preserve vision.
		This course enables them to be aware and mindful entity.
3	Objective of the course	 IOP measurement by Digital tonometry, Schiotz tonometry, NCT, Goldman applanation tonometry, I care tonometry. Optic nerve evaluation by Fundus photo, Direct Ophthalmoscope, OCT. Demonstration of visual field evaluation
4	Target Group	M.B.B.S Students, DOT students, B.Sc Optometry Students.
5	Duration	15 hours
6	Conducted	Three days

7	Frequency	Once in a year
8	Teaching Methods	Didactic lecture, Demonstration
		Hands on training
9	Fees	Nil
10	Assessment & Certification	Yes
	done	
11	Feedback Collected	Yes
12	Pre-test & Post -test	Yes

DAY 1:

9:00 to 10:00 am: Registration

10:00 to 11:00 am: Introduction and Pretest.

11:00 am to 12:00 pm: Didactic Lecture on Glaucoma.

12.00 pm to 1:00 pm: Demonstration of various methods of IOP measurement (Digital

tonometry, Schiotz tonometry, NCT, Goldman applanation tonometry, I care).

1.00 to 2:00pm: Hands on training

DAY 2:

9:00 to 10:00 am: Lecture on diagnostic modalities (optic disc evaluation)

10 to 11:00 am: Demonstration of fundus photo evaluation

11:00 am to 12:00 pm: Demonstration of OCT

12:00 to 1:00 pm: Group activity – Interpretation of optic nerve images

1:00 to 2:00 pm: Discussion

DAY 3:

9:00 to 10:00 am: Lecture on visual field analysis

10 to 11:30 am: Demonstration of kinetic perimetry

11:30am to 12:30 pm: Importance of counselling

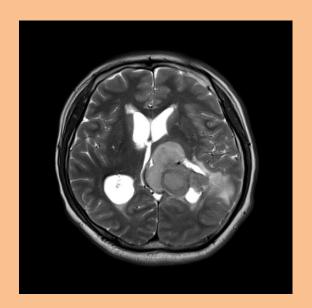
12:30 to 1:00 pm: Post test

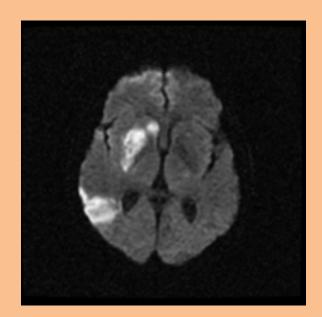
1:00 to 2:00 pm: Valedictory function



DEPARTMENT OF RADIO-DIAGNOSIS







Value Added Course IMAGING IN NEUROLOGY

The Department of Radio-diagnosis, Jawaharlal Nehru Medical College, KLE Academy of Higher Education and Research, Belagavi has been in the forefront in conducting Value Added Course in "Imaging in Neurology.

The main aim of the course is to train the participants in the skills and knowledge needed to form an accurate diagnosis in the field of neuro imaging and further assist the clinicians for appropriate treatment.

Objectives of the course

To detect various neurological pathologies

Target Participants

General Medicine PGs, General Surgery PGs, Neuro Medicine PGs, Neuro Surgery PGs.

Duration of Course: 16 hours

Course Content includes faculty lectures and demonstration lectures in:

- Basic neuroanatomy in X-ray, CT and MRI
- Neonatal Neuro-sonography
- Imaging in trauma and non-traumatic haemorrhage
- Imaging in stroke and metabolic disorders.
- Imaging in common CNS infections, inflammation and demyelinating diseases
- Imaging in common CNS neoplasms
- Basic neuroanatomy in CT/MRI angiography.
- Introduction to neuro-vascular Interventional radiology

Department of Radio-diagnosis
J. N. Medical College, KAHER, Belagavi
KLE Dr.Prabhakar Kore Hospital & MRC
Belagavi

Phone: 0831-2551163 Email:kleradiologypgs@gmail.com



J N MEDICAL COLLEGE



CONSTITUENT UNIT OF KLE ACADEMY OF HIGHER EDUCATION & RESEARCH

Accredited "A" Grade by NAAC (2nd cycle)

Placed in Category "A" by MHRD (Gol)

DEPARTMENT OF PUBLIC HEALTH



Value Added Course

____ On ____

HEALTH BEHAVIOUR AND SOCIOLOGY

AIM

Aim of this course is to train the participants on Health Behaviour and Sociology.

OBJECTIVE

At the end of the course candidates will be able to,

- > Bring about positive Health Behaviors among participants.
- Introduce basic social processes of society, social institutions and patterns of social behaviour.
- Understand and to interpret objectively the role of social processes, social institutions and social interactions in their lives.

DURATION: 8 Weeks (24 hours) MEDIUM OF INSTRUCTION: English

COURSE CONTENT

- ➤ Health Belief Model (HBM)/ Risk Perception
- ➤ Theory of Reasoned Action/ Theory of Planned Behavior
- > Social Cognitive Theory (SCT)/ Self-Efficacy (SE)
- > Trans Theoretical Model (TTM)
- > Motivation and Self-Efficacy; Stress, Coping, and Social Support
- **➤** Self-Determination Theory (SDT)
- ➤ Motivational Interviewing
- **Behavior Modification**
- ➤ Goal Setting, Attributions, Self-Regulation
- > Building Conceptual Frameworks
- ➤ Elaboration Likelihood Model/
- > Cognitive Load Theory
- > Theory-Informed Interventions



Critical Events Management



DEPARTMENT OF ANAESTHESIOLOGY

KLE Advanced Simulation Centre is a facility dedicated to providing interprofessional learning opportunities in a high-tech, realistically simulated, dynamic, controlled environment.

Simulation is used to augment clinical experience and allow the safe acquisition of skills. It is used not only for assessment purposes, but also for practice or rehearsal of scenarios prior to actual patient care

Various clinical case scenarios are conducted using our high fidelity simulators.

Objectives of the course

- Learn techniques to manage the airway of a patient
- To impart skills required to secure peripheral intravenous access
- To understand & manage events that may occur during the postoperative period
- To demonstrate & practice management of critical events such as Asthma, Anaphylaxis, Convulsions, PPH, MI, Choking, etc.

Target participants

MBBS interns

Duration of the course

16 hours (3 days)

DAY 1			
09:00 AM – 09:30 AM	Pre-test		
09:30 AM – 11:00 AM	Introduction to simulation based teaching		
11:00 AM – 11:15 AM	Tea break		
11:15 AM – 12:45 PM	Airway management with demo		
12:45 PM – 01:30 PM	Lunch		
01:30 PM - 03:00 PM	Scenario 1 and its management		
03:00 PM – 04:30 PM	Scenario 2 and its management		

	DAY 2
09:00 AM – 10:30 AM	Peripheral intravenous line access with demo
10:30 AM – 10:45 AM	Tea break
10:45 AM – 12:15 PM	Scenario 3 and its management
12:15 PM – 01:00 PM	Lunch
12:30 PM – 02:30 PM	Scenario 4 and its management

	DAY 3
09:00 AM – 10:30 AM	Monitoring in post operative period
10:30 AM – 10:45 AM	Tea break
10:45 AM – 12:15 PM	Scenario 5 and its management
12:15 AM – 01:00 PM	Lunch
01:00 PM – 02:30 PM	Scenario 6 and its management
02:30 PM - 03:00 PM	Post test









Department of Anaesthesiology

KLES Prabhakar Kore Hospital & MRC, Jawaharlal Nehru Medical College Campus, Belagavi

Phone: 0831-2551292

Email: anaesthesia47@gmail.com







CONSTITUENT UNIT OF KLE ACADEMY OF HIGHER EDUCATION & RESEARCH
Accredited "A" Grade by NAAC (2nd cycle)
Placed in Category "A" by MHRD (Gol)

DEPARTMENT OF PUBLIC HEALTH



Value Added Course

____ On ____

SCIENTIFIC WRITING

AIM

This course aims at imparting the knowledge on scientific writing skills for health professionals and life science students.

OBJECTIVE

- ➤ To introduce participants to different types of scientific articles and provide an outline of how to write an original research article describing their original scientific research.
- > To enable health professionals to write scientific research articles that can be published and to equip them with skills to cite and manage references/ bibliography while writing using a reference management tool

DURATION: 5 Weeks (15 hours) MEDIUM OF INSTRUCTION: English

COURSE CONTENT

- > Application writing for Grants.
- > Introduction to information system and sources of intelligence.
- > Format of writing a concept paper and mini protocol.
- > Critical issues and common errors in grant applications.



J N MEDICAL COLLEGE



CONSTITUENT UNIT OF KLE ACADEMY OF HIGHER EDUCATION & RESEARCH

Accredited "A" Grade by NAAC (2nd cycle)

Placed in Category "A" by MHRD (Gol)

DEPARTMENT OF PUBLIC HEALTH



Value Added Course

____ On ____

COMPUTER SKILLS

AIM

This course aims at teaching basics of computer knowledge and appreciate computer programs.

OBJECTIVE

At the end of the course candidates will be able to,

- > Train the participants on basic usage of computers, preparing personal and official letters, viewing information on internet, writing and sending emails, internet banking services etc.
- > Impart knowledge on file and folder making and saving of the documents.

DURATION: 5 Weeks (15 hours) MEDIUM OF INSTRUCTION: English

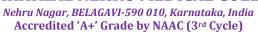
COURSE CONTENT

- > Introduction to information Technology.
- > Introduction to MS office, MS Word, MS Excel, MS power point presentation skills.
- ➤ Internet search strategies, Email and Email etiquettes.
- **➤** Online survey development tools.



KLE ACADEMY OF HIGHER EDUCATION AND RESEARCH (Deemed - to - be University)

JAWAHARLAL NEHRU MEDICAL COLLEGE,





DEPARTMENT OF OPHTHALMOLOGY

2: 0831-2473777/2471701 FAX: 0831-2470759 Intercom: 4181/4182 Web: http://www.jnmc.edu

VALUE ADDED COURSE

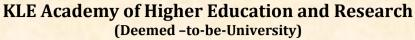
CEREBRAL VISUAL IMPAIRMENT (CVI): "The Blind Brain!" <u>BROCHURE</u>

PAY 01: 15th September 2023, Venue: Anubhav Mantap CEREBRAL VISUAL IMPAIRMENT 9.00 to 9.30 am Registration and Pretest. 9.30 - 10.30 am Didactic lecture on CVI Dr. Smitha K S 10.30 to 11.30 am Didactic lecture on visual acuity assessment in children- High Tea 11.45 to 12.45 pm Concepts of Refraction in children: static/dynamic retinoscopy 12.45 to 1.00 pm Quiz Dr. Farheen & Dr. D 1.00 to 2.00 pm Lunch Break 2.00 to 3.00 pm Demonstration of assessment in Dr. Shagyajyothi B					
9.00 to 9.30 am Registration and Pretest. 9.30 - 10.30 am Didactic lecture on CVI Dr. Smitha K S 10.30 to 11.30 am Didactic lecture on visual acuity assessment in children- High Tea 11.45 to 12.45 pm Concepts of Refraction in children: static/dynamic retinoscopy 12.45 to 1.00 pm Quiz Dr. Sharvani Pai Dr. Farheen & Dr. D 1.00 to 2.00 pm Lunch Break 2.00 to 3.00 pm Demonstration of assessment in Dr. Smitha K S Dr. Smitha K S					
9.30 - 10.30 am Didactic lecture on CVI Dr. Smitha K S 10.30 to 11.30 am Didactic lecture on visual acuity assessment in children- 11.30 - 11.45 am High Tea Concepts of Refraction in children: static/dynamic retinoscopy 12.45 to 1.00 pm Quiz Dr. Sharvani Pai Dr. Sharvani Pai Dr. Farheen & Dr. D 1.00 to 2.00 pm Lunch Break 2.00 to 3.00 pm Demonstration of assessment of CVI Dr. Smitha K S					
10.30 to 11.30 am Didactic lecture on visual acuity assessment in children- 11.30 - 11.45 am High Tea Concepts of Refraction in children: static/dynamic retinoscopy 12.45 to 1.00 pm Quiz Dr. Sharvani Pai Dr. Farheen & Dr. D Lunch Break 2.00 to 3.00 pm Demonstration of assessment of CVI Dr. Smitha K S Demonstration of Vision assessment in Dr. Bhagyajyothi B					
in children- 11.30 – 11.45 am High Tea Concepts of Refraction in children: static/ dynamic retinoscopy 12.45 to 1.00 pm Quiz Dr. Farheen & Dr. D 1.00 to 2.00 pm Lunch Break 2.00 to 3.00 pm Demonstration of assessment of CVI Dr. Smitha K S Demonstration of Vision assessment in Dr. Bhagyajyothi B					
11.45 to 12.45 pm Concepts of Refraction in children: static/ dynamic retinoscopy Dr. Sharvani Pai Dr. Sharvani Pai Dr. Farheen & Dr. D Lunch Break 2.00 to 3.00 pm Demonstration of assessment of CVI Dr. Smitha K S Demonstration of Vision assessment in Dr. Bhagyajyothi B	aisy				
dynamic retinoscopy 12.45 to 1.00 pm Quiz Dr. Farheen & Dr. D 1.00 to 2.00 pm Lunch Break 2.00 to 3.00 pm Demonstration of assessment of CVI Dr. Smitha K S 3.00 to 4.00 pm Demonstration of Vision assessment in Dr. Bhagyajyothi B	aisy				
1.00 to 2.00 pmLunch Break2.00 to 3.00 pmDemonstration of assessment of CVIDr. Smitha K S3.00 to 4.00 pmDemonstration of Vision assessment inDr. Bhagyajyothi B I	aisy				
2.00 to 3.00 pm Demonstration of assessment of CVI Dr. Smitha K S 3.00 to 4.00 pm Demonstration of Vision assessment in Dr. Bhagyajyothi B					
3.00 to 4.00 pm Demonstration of Vision assessment in Dr. Bhagyajyothi B					
1 03 73					
children (Teller acuity cards, Leas cards, Allen cards, Titmus stereo testing)	K				
4.00 to 5.00 pm Hands on training retinoscopy Dr. Sharvani Pai					
DAY 02: 16th September 2023, Venue: Anubhav Mantap					
MULTIDISCIPLINARY APPROACH					
9.00 to 10.00 am Role of pediatric neurologist in the management of a child with CVI					
10.00 to 11.00 am Role of child psychiatrist in the management of a child with CVI	e				
11.00 to 11.15 am High Tea					
11.15 to 12 noon Role of child psychologist in the management of a child with CVI Mrs. Chandan S. Bill	ur				
12.00 to 1.00 pm Role of speech therapist in the management of a child with CVI Mr. Pawan Kamble					
1.00 to 2.00 pm Lunch Break					
2.00 to 3.00 pm Role of Paediatric physiotherapist in the management of a child with CVI Dr. Deepa Metgud					
3.00 to 4.00 pm Visual stimulation exercises					
4.00 to 5.00 pm Post-test and valedictory					



JAWAHARLAL NEHRU MEDICAL COLLEGE

A Constituent Unit of





Accredited 'A' Grade by NAAC (2nd Cycle)

Placed in Category 'A' by MHRD (Gol)

DEPARTMENT OF PEDIATRICS

 Website: www.jnmc.edu
 0831 - 2471350 Extn: 4032

 Principal: 0831 - 2471701
 Fax: 0831 - 2470759

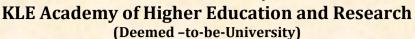


Helping Babies Breathe

JAWAHARLAL NEHRU MEDICAL COLLEGE



A Constituent Unit of





Accredited 'A' Grade by NAAC (2nd Cycle)

Placed in Category 'A' by MHRD (Gol)

DEPARTMENT OF PEDIATRICS

Website: www.jnmc.edu Principal: 0831 - 2471701 0831 - 2471350 Extn: 4032 Fax: 0831 - 2470759

Value added course on Helping Babies Breathe teaches the initial steps of neonatal resuscitation to be accomplished within *The Golden Minute*. *The* Faculty of Department of Paediatrics are trained in Helping Babies Breathe and provide this value added course every year according to American Academy of Paediatrics guidelines.

Objectives of the course

- To train birth attendants in essential skills of newborn resuscitation
- Understand key concept of HBB i.e 'THE FIRST GOLDEN MINUTE'
- Hands On skill development in newborn resuscitation on mannequins

Target Participants

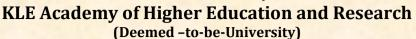
Undergraduate Students

Duration of Course: 16 HOURS



JAWAHARLAL NEHRU MEDICAL COLLEGE

A Constituent Unit of





Accredited 'A' Grade by NAAC (2nd Cycle)

Placed in Category 'A' by MHRD (GoI)

DEPARTMENT OF PEDIATRICS

Website: <u>www.jnmc.edu</u> Principal: 0831 - 2471701 0831 - 2471350 Extn: 4032

Course Content includes:

- Preparation before attending delivery of a newborn,
- Prevention of hypothermia,
- * Routine care of normal newborn babies,
- Initial steps of resuscitation,
- Positive pressure ventilation
- Transfer of babies requiring advanced resuscitation.

Method of Conduction:

• Didatic Lectures: 3 hours

• Online Module Teaching: 3 hours

• Hands on Workshop: 10 hours





Accredited at 'A+' Grade by NAAC (3rd Cycle) Placed in 'A' Category by MoE (GoI)

VALUE ADDED CERTIFICATE COURSE IN

"INVASIVE HEMODYNAMIC MONITORING IN INTENSIVE CARDIOVASCULAR CARE"



DEPARTMENT OF CARDIAC ANAESTHESIA

Aims and Objectives: Department of Cardiac Anaesthesia has started Invasive hemodynamic monitoring in intensive cardiovascular care targating the Allied health sciences related to cardiovascular system like cardiac perfusion technology, Cardiac care technology, Post graduate students in medicine, general surgery in view of need of the knowledge of insertion techniques and interpretation of invasive lines and hemodynamic indices. This knowledge is required for diagnosing Perioperative cardiac function and diagnosis of causes of Perioperative hemodynamic instability. On time diagnosis and treatment will help in improving the outcome.

Course: "Invasive hemodynamic monitoring in intensive cardiovascular care"

Course duration: 18 hours (Completed in 3 weeks)

Target audience: MBBS Interns, Post Graduate Students in Anaesthesia, Cardiology, Medicine, CVTS. B.Sc. and M.Sc. In cardiac care technology and Nursing.

Course contents: Introductory remarks from course director: 30 min.

- 1. Faculty lectures: 7 lectures (45 min each)
- Physiology of cardiovascular system.
- O Normal cardiovascular hemodynamic data and calculations.
- Principles of Invasive Hemodynamic monitoring in intensive cardiovascular units.
- Invasive blood pressure monitoring: Technique, Access, utility, advantages, disadvantages and complications.
- Invasive pulmonary artery pressure monitoring: Technique, Access, utility, advantages, disadvantages and complications.
- Cardiac output monitoring: Part 1
- Cardiac output monitoring: Part 2

2. Demonstration lectures: 6 lectures (45 min each)

Invasive blood pressure monitoring: Procedure, Technique, Access, utility and

Inference of waveform.

Invasive central venous monitoring: procedure, Technique, Access, utility and

inference of waveforms.

Invasive pulmonary artery pressure monitoring: procedure, Technique, Access,

utility and inferences of waveforms.

Cardiac output monitoring: Part 1- CCO monitoring using CCO catheter and

flowtraq.

Video demonstration of Non-invasive cardiac output monitoring.

Hemodynamic calculations using CCO.

3. Flip Class: - 6 classes (30 min each)

Physiology of cardiovascular system.

Normal cardiovascular hemodynamic data and calculations.

Principles of Invasive Hemodynamic monitoring in intensive cardiovascular units.

Invasive blood pressure monitoring: Technique, Access, utility, advantages,

disadvantages and complications.

Invasive central venous monitoring: Technique, Access, utility, advantages,

disadvantages and complications.

Invasive pulmonary artery pressure monitoring: Technique, Access, utility,

advantages, disadvantages and complications.

Course Completion address from Course Director: 30 min.

Certificate distribution: 15 min.

Course Director: Dr. Sharanagouda Patil

Course Co-ordinator: Dr. Abhijeet Shitole.



Department of Cardiac Anaesthesiology

KLE Dr. Prabhakar Kore Hospital & Medical Research Centre, Belagavi

Phone: 0831 2551248

email: cardiaanaesthesia@gmail.com



KAHER's

Jawaharlal Nehru Medical College, Department of Biochemistry, Belagavi Organizing



Value Added Course

"Laboratory: A Clinician's Seventh Sense"

Preamble

This course will help Post Graduate students of medical field to understand the importance of writing appropriate requisition, generating quality results and valid reports, which provides accurate and reliable results to the clinicians to arrive at final diagnosis.

INTENDED LEARNING OBJECTIVES

At the end of the course the post graduate student of medical field should be able to,

- Understand the flow of work in clinical Biochemistry laboratory.
- Realize the importance of providing the clinical and demographic characters of patient in requisition form
- Recognize and mitigate laboratory errors (Pre-analytical, Analytical and Post-analytical) to minimize false diagnosis
- Acknowledge the role of Quality Control Program for reliable and accurate results in helping clinicians for final diagnosis

DURATION OF THE COURSE: 2 Days (16 Hours)

RESOURSE PERSONS: Faculty of Biochemistry,

Pathology and Microbiology

TEACHING METHODS: Interactive Lectures, Small group discussion and Activities (Role play/Scripted drama play by students)

TOTAL PARTICIPANTS: 15 per Batch

Certification Criteria: Certificate will be awarded after successful completion and Assessment of the course by Post-test (minimum 50% score)

For Further Enquiry, Please Contact

Dr Sangamma Sajjan,
Assistant Professor,
Department of Biochemistry
J.N. Medical College, Belagavi
9980872468

Registration Details

REGISTRATION FEES: 1000 Rs/Person

Registration Link

https://forms.gle/oudQgkQsN1RoPpFW6

Day 1:17th August 2023

Time	Session	Faculty in charge
9:00 to 10:00am	Pre Test Orientation of Students to Value Added Course	Dr Sangamma Sajjan
10:00to 11 am 11:00 to 11.15am	Role of Clinical Biochemistry in Evidence Based Medicine (EBM) Tea Break	Dr Smita Sonoli
11.15to 12:00 pm	Biological variations of analytes in health, disease and physiological conditions	Dr Vanishree Bubanale
12:00 to 1:00 pm	Demonstrative sessions on Requisition, laboratory errors and Reporting	Dr Reshma D C
1:00 to 2:00 pm 2:00 to 3:00 pm	Lunch break Patient preparation for different clinical investigations Group Discussion	Dr Preeti Maste
3:00 to 5:00 pm	Sample transport, Preparation, Acceptance and Rejection of the samples Role play by students	Dr A.M. Harlapur

Day 2:18th August 2023

Time	Session	Faculty in charge
9:00 am to 11pm	Visit to Hi-Tech laboratory	
	Laboratory errors (Pre-analytical, Analytical and postanalytical errors) Mitigation of laboratory errors in Hi-Tech Lab	Dr Vijayetha Patil
11:00 am to 11:15am	Tea Break	
1:15am to 1:00pm	Automation in Clinical Biochemistry Laboratory NABL v/s Non-NABL-How they make difference Hands on training on Selection of standard methods and Quality Control	Dr Anil M
1:00 to 2:00 pm	Lunch Break	- 7
2:00 to 3:00pm	Understanding of Documentation and records in laboratory Reporting and release of the laboratory reports	Mr. Ganesh Chavan
3:00 to 5:00pm	Post-test on value added course Feedback from the students Certificate distribution	Mrs Maya and Mrs Akshata



KLE Academy of Higher Education and Research Jawaharlal Nehru Medical College Department of Microbiology



Value Added Course for Post Graduates, Graduates, Interns of JNMC, Belagavi

"Diagnostic Microbiology skills" For Better Patient Care

Microbiological investigations aid in specific diagnosis of infectious diseases and syndromes. Thus, learning the basic microbiology skills is paramount. Arriving at the clinical diagnosis and ordering the most appropriate test in each clinical scenario is an important first step. Validity of a test is based on choosing the right clinical specimen, its proper collection and prompt transport to the laboratory. Understanding the concepts of sterilization, disinfection, asepsis, and biosafety in clinical practice are essential. Providing the laboratory with patient's personal identification data and necessary details on present and past clinical status are equally important for better interpretation of test results. Test results make more sense when clinician understands the concepts and principles of diagnostic tests.

Objectives:

At the end of the training program, the learners shall be able to,

- 1. Arrive at the clinical diagnosis, select, and order the appropriate diagnostic test in each clinical scenario.
- 2. Choose and collect the right clinical specimen aseptically, and be able to promptly transport it to the laboratory.
- 3. Fill the necessary patient's details in the Sample request forms.
- 4. Interpret and apply the laboratory results for better patient care.
- **↓** Duration of the course: 2 Days (16 Hours)
- Resource persons: Faculty of Microbiology
- ♣ Frequency of the course: Once in a year
- **↓** Total participants: 40 students per batch

Day 1:

Topics to be covered during this secession				
8.30am – 9.00 am			Registration	
	9.00am -	9.15am	Inauguration	
9.15 am- 9.30am			Introduction for the session-	
			Dr. Manjula. Vagarali, Prof & Head	
9.30am-10.00am		Pre-test Pre-test		
STATION	Date /Day	TIME	TOPIC (CASE BASED DISCUSSION)	IN CHARGE STAFF
I	17/10/23 Tuesday	10.00am – 1.30pm	Surgical Site Infection (SSI)	Dr. M. B. Nagamoti
II			LRTI with Septicemia	Dr. Jyoti Nagamoti
Lunch break (1:30 pm-2:30 pm)				
III	17/10/23 Tuesday	2.30pm -5.30pm	Diarrhea & Dysentery	Dr. Sumati. Hogade
IV			URTI	Dr. Sheetal Harakuni

DAY 2:

STATION	Date/Day	TIME	TOPIC (CASE BASED DISCUSSION)	IN CHARGE STAFF
I	18/10/23 Wednesday	9.00am – 12.30pm	Blood stream infections (BSI)	Dr.Madhumati. Patil
II			Ear infections	Dr. Soumya. S
	Lunch break (12.30 pm – 1.30 pm)			
III	18/10/23	1.30pm-4:00pm	Genital ulcer	Dr. Rubeena Mulla
IV	Wednesday		Urinary tract infection (UTI)	Dr. Manjula Vagarali
4.00pm -5.00pm		Post test follow	ved by Valedictory	

[≠] E- Certificate distribution: soft copy will be sent to respective email ID provided

For Further Enquiry, Please Contact:

Resource persons: Faculty of Microbiology

Coordinator:

Dr. Ahuti Pandya Senior resident

Contact no: 8949514633

Email ID :ahutipandya05@gmail.com

Dr. Anugula. Amritha

Senior resident

Contact no: 9766198050

Email ID: dramritha2111@gmail.com

Google form link for registration:

 $https://docs.google.com/forms/d/e/1FAIpQLSfKi5REKXy4wiPxRLl\\ cvjKRecnocQ-9J7pMNAhff-Iw8LDBDQ/viewform?usp=sf_link$

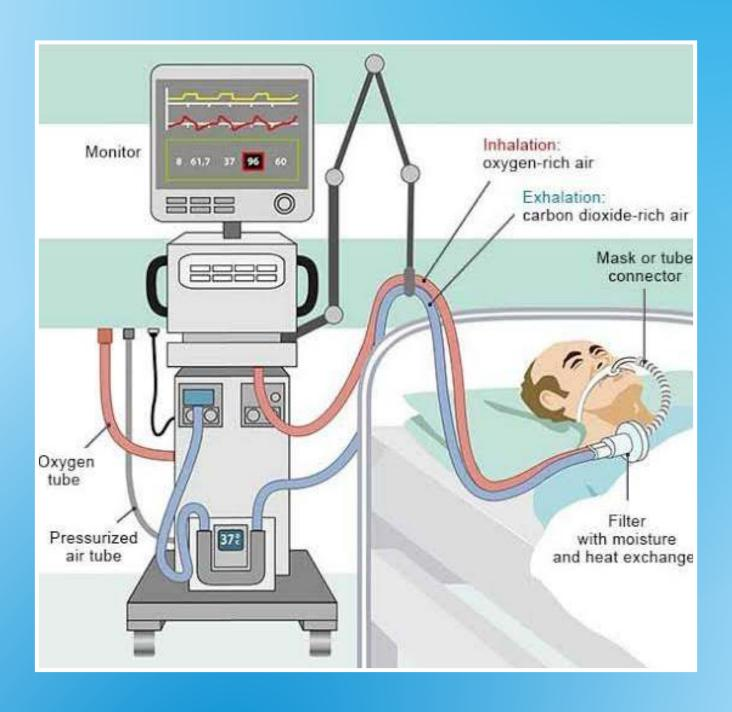




Accredited at 'A+' Grade by NAAC (3rd Cycle)
Placed in 'A' Category by MoE (GoI)

VALUE ADDED
CERTIFICATE COURSE IN

"BASICS OF MECHANICAL VENTILATION"



DEPARTMENT OF CARDIAC ANAESTHESIA

Aims and Objectives: Department of Cardiac Anaesthesia has started the Basic course in Mechanical ventilation targating the Allied health sciences students and the interns of MBBS in view of need of the knowledge of mechanical ventilation. In view new and emergent epidemics like COVID 19 and other viral respiratory illnesses requiring oxygen and ventilatory support requires the knowledge of such treatment strategy. The health care needs are increasing and so the hands should. Targeted training of allied health sciences students will make it possible.

Course: "Basics of Mechanical Ventilation"

Course duration: 18 hours (Completed over 3 weeks)

Target audience: MBBS interns, Post Graduate students in

Internal Medicine, Surgery, M. Sc. in Nursing.

Course contents: Introductory remarks from Course Director: 30 min.

1. Faculty lectures: 9 lectures (45 min each)

- Basics of ventilation and oxygen delivery.
- Respiratory physiology and mechanics.
- Respiratory failure and ARDS
- Modes of oxygen delivery.
- Modes of ventilation CPAP and HFNV.
- Modes of mechanical ventilation Pressure and volume control.
- Modes of mechanical ventilation SIMV and Pressure support.
- Weaning from mechanical ventilation.
- ECMO: basics, indications and role in respiratory failure.

2. Demonstration lectures: 7 lectures (45 min each)

Introduction to ventilator machine and knobology.

Introduction to instrumentation and gadgetry required for

mechanical ventilatory support.

Setting up and initiation of CPAP and Non-invasive ventilation.

Setting up and initiation of mechanical ventilation.

Demonstration of Modes of mechanical ventilation.

Weaning criteria and Strategies for weaning off ventilator.

Video demonstration of ECMO.

Two hours hands on training.

Course Completion address from Course Director: 15 min.

Certificate distribution: 15 min.

Course Director: Dr. Anand Vagarali.

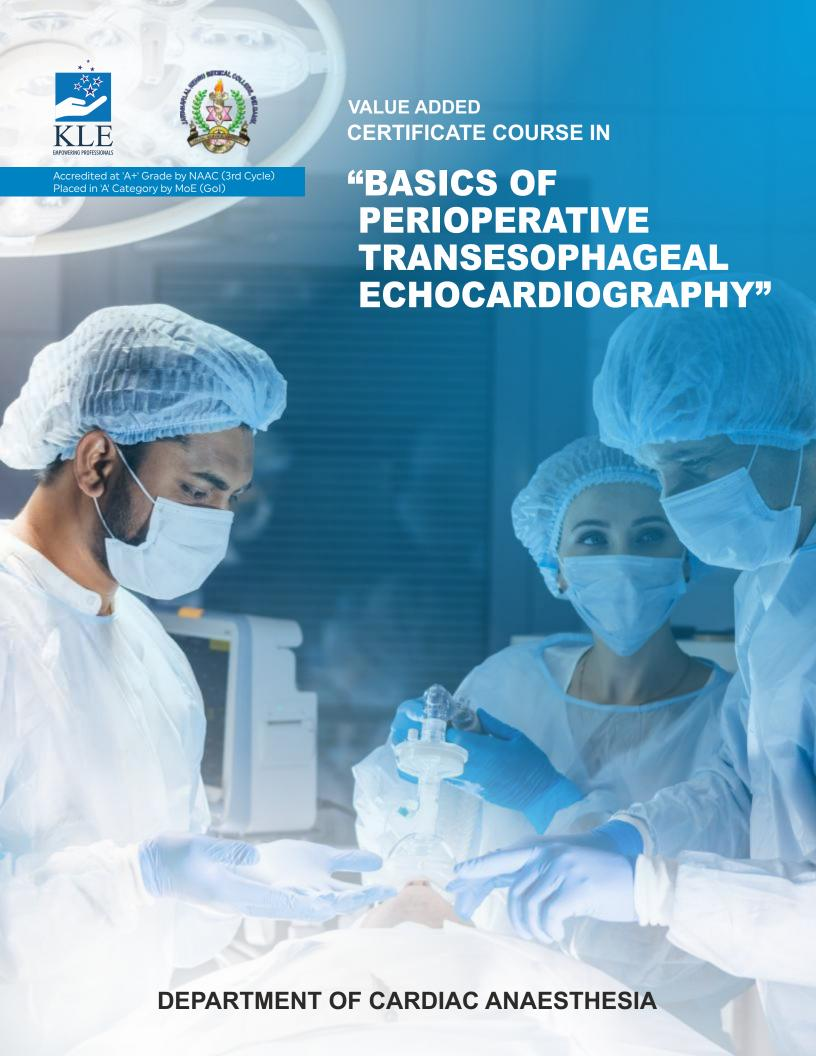
Course Co- ordinator: Abhijeet Shitole.

Department of Cardiac Anaesthesiology

KLE Dr. Prabhakar Kore Hospital & Medical Research Centre, Belagavi

Phone: 0831 2551248

email: cardiaanaesthesia@gmail.com



Aims and Objectives: Department of Cardiac Anaesthesia has started Basic course in Perioperative Transesophageal Echocardiography targating the Allied health sciences related to cardiovascular system like cardiac perfusion technology, Cardiac care technology, Masters in Echocardiography students and the Post graduate students in Anaesthesia in view of need of the knowledge of Echocardiography. This knowledge is required for diagnosing Perioperative cardiac function and diagnosis of causes of Perioperative hemodynamic instability. On time diagnosis and treatment will help in improving the outcome.

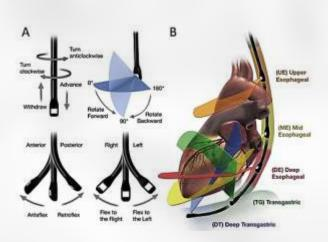
Course: "Basics of Perioperative Transesophageal Echocardiography"

Course duration: 20 hours (Completed over 4 weeks)

Target audience: Post Graduates in Anaesthesia, Cardiology, Medicine, CVTS, B.Sc. and M.Sc. in cardiac care technology and Echocardiography.

Course contents: Introductory remarks from course director: - 30 min.

- 1. Faculty lectures: 8 lectures (45 min each)
- Basic physics of TEE Echocardiography.
- Comprehensive perioperative TEE.
- Assessment of LV systolic function using TEE.
- Assessment of LV diastolic function using TEE.
- Assessment of RV function using TEE.
- Assessment of mitral valve using TEE.
- Assessment of Aortic valve using TEE.
- Assessment of Tricuspid Valve using TEE.



2. Demonstration lectures: 8 lectures (45 min each)

- Basic Knobology of TEE workstation with understanding of physics of TEE Echocardiography.
- Comprehensive perioperative TEE views.
- Measuring LV systolic function using TEE.
- Grading LV diastolic function using TEE.
- Measuring the RV function using TEE.
- Assessment of Mitral valve using TEE.
- Assessment of tricuspid valve using TEE.
- Assessment of Aortic valve using TEE.

3. Hands on training: 180 min (6sessions of 30 min)

- 4. Flip Class: 8 classes (30 min each)
- Physics of TEE Echocardiography Ultrasound.
- Comprehensive perioperative TEE.
- Assessment of LV systolic function using TEE.
- Assessment of LV diastolic function using TEE.
- Assessment of RV function using TEE.
- Assessment of mitral valve using TEE.
- Assessment of Aortic valve using TEE.
- Assessment of Tricuspid valve using TEE.

Course Completion address from Course Director: 15 min.

Certificate distribution: 15 min.

Course Director: Dr. Abhijeet Shitole.

Course Co- ordinator: Dr. Anand Vagarali.

Department of Cardiac Anaesthesiology

KLE Dr. Prabhakar Kore Hospital & Medical Research Centre, Belagavi

Phone: 0831 2551248

email: cardiaanaesthesia@gmail.com




JAWAHARLAL NEHRU MEDICAL COLLEGE

A Constituent Unit of KLE Academy of Higher Education and Research



(Deemed –to-be-University)

DEPARTMENT OF PATHOLOGY





INTRODUCTION:

Hematology investigations have become indispensable tools in diagnosis and management of patients. The interpretation of the investigations requires in-depth understanding of pathophysiology of the disease, the criteria used in diagnosis and defining the various terms used in the reports. The clinicians need to understand the language of the laboratory physicians so that the information given is beneficial to patient care.

The junior residents working in the clinical departments play a very important role in the health care team and are often very important in conveying the reports of investigations to the clinicians. It is necessary that the residents are able to interpret the reports appropriately and convey the same to clinicians.

Pre-analytical factors play a very important role in quality control of the hematological investigations measures.

Junior residents are involved in facilitating sample collection and transfer to the laboratory, hence they need to understand various pre-analytical factors which need to be considered before analyzing the sample.

Hence the course intends to train the junior residents regarding the interpretation of the hematology reports and also about the quality control measures with main focus on pre-analytical factors in their early residency program.

Course eligibility:

Post graduate students admitted to clinical departments in the first 6 months of their residency.

Duration of Course:

2 ½ days with 16 hours of interactive teaching.

Course fees: Nil

Vision:

Empowering clinical postgraduates in handling Hematology laboratory investigation reports and quality control.

Mission:

- 1. To educate the clinical postgraduate students regarding the pre-analytical factors affecting hematological investigations.
- 2. To educate the clinical postgraduate regarding the basics of quality control in hematology laboratory.
- 3. To provide basic training to the clinical post graduates about the interpretation of hematology investigations.

GOAL:

To be competent in interpretation of hematology reports and understand the importance of pre-analytical factors in the Quality control of Hematology laboratory.

Objectives:

At the end of the course the postgraduate students should be able to-

- 1. Apply the knowledge of pre-analytical factors in quality control of hematology investigations.
- 2. Interpret the hematology laboratory reports in the context of a clinical situation appropriately.

Course Content:

	Topics	Duration	Mode of Conduct
	Pretest	Obj	ective type Questions
1.	Blood Collection, Types of vacutainers, Precautions, Anticoagulants	2 hrs	Lecture, observation
2.	Importance of Clinical details & Fully filled requisition Forms	2 hrs	Lecture
3.	Preanalytical variables affecting reporting & interpretation	2 hrs	Lecture
4.	Interpretation of Common hematology tests & Bone marrow tests reports	2 hrs	Lecture, observation
5.	Anaemias – Overview with clinical importance, Recent advances	2 hrs	Interactive lecture & Demonstration



6. Leukemias – Overview with clinical importance 2 hrs & recent advances
 7. Blood Banking- Blood group, Crossmatching, Coomb's 2 hrs
 Interactive lecture & Demonstration
 Lecture, observation

7. Blood Banking- Blood group, Crossmatching, Coomb's 2 hrs
Test

8. Blood Banking – Blood components, 2 hrs Lecture, observation Transfusion reactions

Post test & Feedback

Objective type Questions

Teaching learning methods

Interactive Lectures, Small group case-based discussion, Demonstration,
Observation

Resources:

- Teaching faculty,
- Laboratory resources including analyzers,
- Teaching facility (Lecture halls, Laboratory space)

Assessment: Objective type questions

Criteria for certification: 100% attendance for all the sessions

Department of Public Health

Value-Added Course

Bioethics in Patient Care

2016-17



Accredited 'A' Grade by NAAC (2nd Cycle)

Placed in Category 'A' by MHRD (GoI)

KLE ACADEMY OF HIGHER EDUCATION AND RESEARCH

JNMC Campus, Nehru Nagar, Belagavi – Karnataka, India

Phone: +91 0831-2472777, 2493779, FAX: +91 0831 - 249377

E-mail: info@kledeemeduniversity.edu.in Website: kledeemeduniversity.com

Bioethics in Patient Care

1. Name of the course: Bioethics in Patient Care

2. Aim: This course aims at developing skills for making appropriate decisions based on morale, values and facts for highest patient care.

Objectives: The program is designed to focus on the acquisition of knowledge and skills applicable to deal with patients. Upon completion of the programme, the student will be:

- Aware of ethical issues, principles of ethics in patient care,
- Gain knowledge and skills of communication and empathy.

3. Course contents:

Topics:

- Introduction to Bioethics in patient care
- Essential competencies
 - o Interpersonal communication
 - o Cognitive skills
 - Work related skills
 - Professionalism
- Principals of Health care ethics
- Code of conduct
- Beginning and end of life:
 - o Right to life
 - Assisted reproductive technologies
 - o Care of terminally ill
 - o Euthanasia
- Ethics consultation
- **4. Duration of the course:** 8 weeks
- **5. Timing of the course:** 2 hours per week

6. Eligibility Criteria: Candidate should have completed graduation in any Health science stream with as basic courses or equivalent course established under law considered equivalent thereto by KAHER.

7. Fees:

8. Resource persons:

- 1. Dr. B. S. Kodkany,
- 2. Dr. Mubashir Angolkar
- 3. Dr. Manisha Bandenkar
- 4. Dr. Ashwini Narasannavar

9. Method of assessment:

- Completion of 2 assignments
- Online quiz,
- 10. Feedback: Online google form

11. List reference books:

- 1. C.M. Francis, Medical ethics, Jaypee Brothers, Medical Publishers.1st Edition 1993
- What Is Medical Ethics, and Why Is It Important? https://www.medscape.com/courses/section/898060
- 3. Internet Encyclopedia of Philosophy https://www.iep.utm.edu/h-c-ethi/#H1

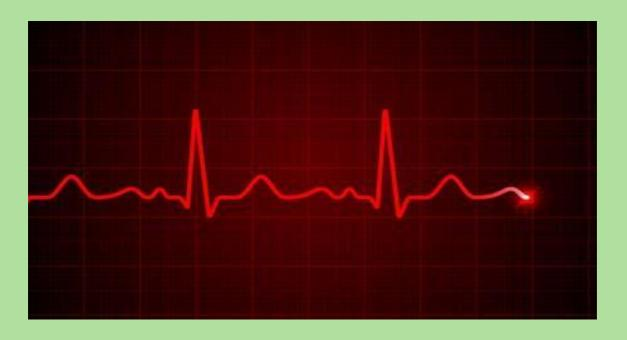
12. Criteria for completion:

- Completion of assignments
- 50 marks MCQ
- One case presentation



KLE ACADEMY OF HIGHER EDUCATION AND RESEARCH (Deemed –to – be University) Jawaharlal Nehru medical college, Belagavi

DEPARTMENT OF GENERAL MEDICINE - VALUE ADDED COURSE



Course Co-ordinators:

- 1. Dr Rekha S Patil- Organising Chairperson
- 2. Dr Anjali R Metgudmath- Organising Secretary
- 3. Dr Raju H Badiger- Course Coordinator

Need of the course:

ECG is the investigation that should be done for every patient in the emergency department on presentation. It is simple, non invasive, swift, and cost effective investigation.

Even with the advancement of technology in cardiology, ECG still remains a valuable and unparallel initial investigation in any cardiac diseases. It is indeed easy in principle, but the variations in pattern observed in normal and with cardiac diseases can make the ECG seem more complex than it really is. The greatest challenge is the interpretation of ECG.

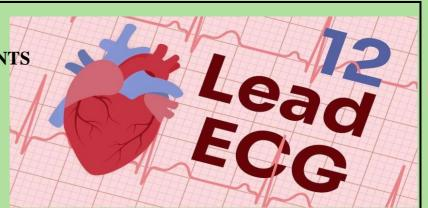
Objective of the course

- 1. Identify and understand the basics of ECG
- 2. Interpretation and diagnosis of common heart diseases
- 3. Hands on skill development in ECG

Target Group: MBBS UG STUDENTS

Duration: - 16 hours

Course Conducted – 3 days



Schedule of the Course

Date/days	Topics	Speaker
Day 1	Introduction	
	Basics of ECG	Dr. V.A. Kothiwale
	The lead system and electrical Axis	Dr. Manisha D
	Heart rate and Voltages	Dr. N Prabodh Kiran
□Narrow QRS complex		Dr. Dnyanesh Morkar
		Dr. Prasad M.R.
	Bradyarrhythmias □Sinoatrial & Bundle Branch Block	Dr. Sameer Amber
Day 3 ACS (Acute Coronary System) STEMI NSTEMI		
		Dr. SuhasiniAtharga
		Dr. Raju Badiger
	Hands on ECG Machine	Dr. Rekha S Patil
Day 3	Wolff Parkinson white syndrome	Dr.VijayMetgdumath.
	Chamber Enlargement Hypertrophy	Dr.Prakash Babaliche
Bundle Branch Block		Dr. Madhav Prabhu
	Electrolyte ECG in Abnormalities	Dr. Arathi Darshan.



DEPARTMENT OF ANAESTHESIOLOGY





Value Added Course

BASIC LIFE
SUPPORT

The Department of Anaesthesiology, Jawaharlal Nehru Medical College, KLE Academy of Higher Education and Research, Belagavi has been in the forefront in conducting Basic Life Support (BLS) workshops since the 2000s.

The faculty of the Department are trained BLS & ACLS instructors and are updated as per the latest BLS guidelines regularly brought out by the American Heart Association (AHA).

The main aim of the course is to train the participants in the skills and knowledge need to provide immediate medical care in cardiorespiratory arrest until proper medical care at a hospital can be given

Objectives of the course

- Identification of Cardio-respiratory Arrest
- Understanding the concepts of Basic Life Support
- Hands on Skills development of BLS on Mannequins

Target Participants

Medical, Dental, Nursing, Physiotherapy Faculty and Students

Duration of Course: 16 hours

Course Content includes:

- · Early recognition and activation
- Early high-quality CPR
- · Early defibrillation
- Early transfer

Method of Conduction:

- Didatic Lectures: 3 hours
- Online Module Teaching: 3 hours
- Hands on Workshop: 10 hours







Department of Anaesthesiology KLE Dr.Prabhakar Kore Hospital & MRC Belagavi

Phone: 0831-2551292/2551293 Email:anaesthesia47@gmail.com





Value Added Course

Advanced Trauma Life Support



DEPARTMENT OF ANAESTHESIOLOGY

The Department of Anaesthesiology, Jawaharlal Nehru Medical College, KLE Academy of Higher Education and Research, Belagavi has been in the forefront in conducting Advanced Trauma Life Support (ATLS) workshops.

Objectives of the course

- Assess the patient's condition rapidly and accurately
- Have an organized approach for evaluation & management of seriously injured patients
- Resuscitate and stabilize the patients according to priority
- Arrange appropriately for the patient's definitive care
- Ensure that optimum care is provided

Target participants

- Post MBBS
- Post graduates
- Medical and Paramedical courses

Duration of course

• 16 hours (3days)

Course content

- Initial Assessment and Management of Trauma patient
- Airway and Ventilatory Management
- Management of Shock
- Thoracic Trauma Management
- Abdominal and Pelvic Trauma Management
- Spine and Spinal Cord Trauma Management
- Head Trauma Management
- Musculoskeletal Trauma Management
- Paediatric Trauma Care
- Thermal Injuries
- Geriatric Trauma
- Trauma in Pregnancy
- Transfer to Definitive

DAY 1			
9.00 AM to 9.30AM	Pretest		
9:30AM to 10.00AM	Introduction to ATLS		
10:00AM TO 11.00AM	Initial assessment & management of trauma patient		
11:00AM TO 11.15AM	Tea Break		
11:15AM TO 12.15PM	Airway and ventilation management		
12.15PM TO 1.15PM	Management of shock		
1.15PM TO 2.00PM	Lunch		
2:00PM TO 3.00PM	Triage scenarios		
3:00PM TO 4.00PM	Skills stations		
4.00PM	Tea Break		

DAY 2		
9.00 AM to 9.30AM	Thoracic trauma	
9.30AM to 10.00AM	Abdominal and pelvic trauma	
10:00AM TO 11.00AM	Skills stations	
11:00AM TO 11.15PM	Tea break	
11.15AM TO 12.15PM	Musculoskeletal trauma	
12.15PM TO 1.15PM	Skills stations	
1.15PM TO 2.00PM	Lunch	
2:00PM TO 2.30PM	Head trauma	
2.30PM TO 3.00PM	Spine and spinal cord trauma	
3.00PM TO 4.00PM	Skills stations	
4.00PM	Tea Break	

	DAY 3
9.00 AM to 10.00AM	Paediatric Trauma
10.00AM to 11.00AM	Obstetric Trauma
11:00AM TO 11.15AM	Tea Break
11:15AM TO 12.15PM	Skills stations
12.15PM TO 1.00PM	Assessment
1.00PM onwards	Lunch break





Department of Anaesthesiology

KLES Prabhakar Kore Hospital & MRC, Jawaharlal Nehru Medical College Campus, Belagavi

Phone: 0831-2551292

Email: anaesthesia47@gmail.com

Department of Public Health

Value-Added Course

Disaster Management

2016-17



Accredited 'A' Grade by NAAC (2nd Cycle)

Placed in Category 'A' by MHRD (GoI)

KLE ACADEMY OF HIGHER EDUCATION AND RESEARCH

JNMC Campus, Nehru Nagar, Belagavi – Karnataka, India

Phone: +91 0831-2472777, 2493779, FAX: +91 0831 - 249377

E-mail: info@kledeemeduniversity.edu.in Website: kledeemeduniversity.com

Disaster Management

1. Name of the course: Health communication

2. Aim: This course aims to raise the level of awareness and preparedness as well as to

enhance analytical skills and professional competencies of different key stakeholders in

various areas of Disaster Risk Management.

Objectives-

> To professionalise disaster risk reduction and emergency management in India by

developing an independent cadre of professionally trained emergency and mitigation

managers.

To promote formal training and education for disaster management in India and in the

region

3. Course contents:

Topics

1. Understanding Disasters and Disaster Management

2. Disaster Health care management

3. Disaster Trends

4. Geological Disasters

5. Hydro-Meteorological Disasters

6. Dos' and Don'ts' For Various Hazards/Disasters

7. Differential Impact of Disasters on Women and Men

8. Engendering Disaster Management

9. Empowering Women and Men in Disaster Risk Management

10. Village Disaster Management Plan

4. Duration of the course: 8 weeks

- **5. Timing of the course:** 3 days a week
- **6. Eligibility Criteria :** Life science students, Doctors, Practitioners, BSW & MSW students, School Counsellors, Health Inspectors and Health Care Workers.

7. Fees:

8. Resource persons:

- 1. Dr. Mubashir Angolkar
- 2. Dr. Ashwini Narasannavar
- 3. Dr. Nagaraj Patil
- 4. Dr. Rajashree Koppad
- **9. Method of assessment** multiple choice questions at the end of every week
- **10. Feedback** Google forms

11. List reference books

- 1. Disaster Management by G.K. Ghosh
- 2. Emergency Medical Services And Disaster Management: A Holistic Approach by P.K. Dave
- 3. Disaster Management Recent Approaches by Arvind Kumar
- 4. Textbook of Preventive and Social Medicine by Mahajan & Gupta
- 5. Textbook of Community Medicine by Dr Sunder Lal, Dr Adarsh and Dr Pankaj
- 6. K. Park, Park's Textbook of preventive and social medicine.
- **12. Criteria for completion** the student must have attended at least 80% of the lectures and completed all the assignments.

Department of Public Health

Value-Added Course

Health Communication

2017-18



Accredited 'A' Grade by NAAC (2nd Cycle)

Placed in Category 'A' by MHRD (GoI)

KLE ACADEMY OF HIGHER EDUCATION AND RESEARCH

JNMC Campus, Nehru Nagar, Belagavi – Karnataka, India

Phone: +91 0831-2472777, 2493779, FAX: +91 0831 - 249377

E-mail: info@kledeemeduniversity.edu.in Website: kledeemeduniversity.com

Health communication

- 1. Name of the course: Health communication
- **2. Aim:** This course aims to introduce the basic principles of communication and provide an understanding of effects of communication in promoting various health goals

Objectives:

- Explain the role of health education in health care.
- Articulate and clearly understand health communication models and strategies
- Establish effective communication with people in diverse health fields.

3. Course contents:

Topics

- Introduction to communication: Definition, principles of communication, communication skills
- 2. Communication process
- 3. Types of communication and barriers in communication
- 4. Application of communication in health education.
- 5. Models of communication process.
- 6. Media of communication.
- 7. Behaviour change communication.
- 8. IEC Strategy
- **4. Duration of the course -** 3 weeks
- **5. Timing of the course** 3 days a week
- **6. Eligibility Criteria :** Life science students, Doctors, Practitioners, BSW & MSW students, School Counsellors, Health Inspectors and Health Care Workers.

7. Fees

8. Resource persons:

- 1. Dr. Ashwini Narasannavar
- 2. Dr. Annapurna Kari
- 3. Dr. Nagaraj Patil
- 4. Dr. Pooja Nilgar
- 9. Method of assessment multiple choice questions at the end of every week
- **10. Feedback** Google forms

11. List reference books

- Health behavior and health education: theory, research, and practice by Karen Glanz,
 Barbara K. Rimer, and K. Viswanath.
- 2. Theoretical Foundations of Health Education and Health Promotion by Manoj Sharma and John A. Romas.
- 3. Textbook of Preventive and Social Medicine by Mahajan & Gupta
- 4. Textbook of Community Medicine by Dr Sunder Lal, Dr Adarsh and Dr Pankaj
- 5. Promoting Health: A Practical Guide To Health Education by Ewles L and Simnet I
- 6. K. Park, Park's Textbook of preventive and social medicine

Criteria for completion – attended at least 7 out of the 9 lectures and completed all the assignments.

Department of Public Health

Value-Added Course

Leadership Skills

2017-18



Accredited 'A' Grade by NAAC (2nd Cycle)

Placed in Category 'A' by MHRD (GoI)

KLE ACADEMY OF HIGHER EDUCATION AND RESEARCH

JNMC Campus, Nehru Nagar, Belagavi – Karnataka, India

Phone: +91 0831-2472777, 2493779, FAX: +91 0831 - 249377

E-mail: info@kledeemeduniversity.edu.in Website: kledeemeduniversity.com

Leadership Skills

1. Name of the course: Leadership Skills

2. Aim: Leadership is the process of leading individuals as a group to achieve a common objective. The aim of the leadership training is to make leaders competent to function effectively and manage and influence the employees. It assists in organizing and synthesizing complex ideas into a tapestry of words and images.

Objectives:

- ➤ To bring out the best in employees by communicating effectively about what needs to be done and why it matters.
- ➤ To bring out the best in employees through careful instruction as well as management practices aimed at motivating workers to do their best.
- To improve the critical skill- visioning process and eventually aiding in analyzing the past, understanding the present and exploring options to craft a clear future vision.

3. Course contents:

Topics:

- 1. SWOC Analysis
- 2. Leadership Qualities and Challenges
- 3. Types of Leaders
- 4. Motivation
- 5. Ethics and responsibilities
- 6. Communication
- 7. Management
- 8. Team Building

- **4. Duration of the course:** 5 weeks
- **5. Timing of the course:** Weekly 3 classes of 1 hour duration.
- **6. Eligibility Criteria:** Life science students, Doctors, Practitioners, BSW & MSW students, School Counsellors, Health Inspectors and Health Care Workers.
- 7. Fees:
- 8. Resource persons:
 - 1. Dr. Mubashir Angolkar
 - 2. Dr. Ashwini Narasannavar
 - 3. Dr. Annapurna Kari
 - 4. Mr. S. G. Patil
- **9. Method of assessment:** Assignments and Quiz
- **10. Feedback:** Google feedback forms
- 11. List reference books:
 - 1. The Leader in You by Dale Carnegie
 - How to Develop Self-Confidence & Influence People by Public Speaking by Dale Carnegie
 - 3. The Power of your Subconscious Mind by Joseph Murphy
- **12. Criteria for completion:** If the participants attend 10 hours out of 15 hours and complete assignments & quiz

Department of Public Health

Value-Added Course

Personality Development

2017-18



Accredited 'A' Grade by NAAC (2nd Cycle)

Placed in Category 'A' by MHRD (GoI)

KLE ACADEMY OF HIGHER EDUCATION AND RESEARCH

JNMC Campus, Nehru Nagar, Belagavi – Karnataka, India

Phone: +91 0831-2472777, 2493779, FAX: +91 0831 - 249377

E-mail: info@kledeemeduniversity.edu.in Website: kledeemeduniversity.com

Personality Development

1. Name of the course: Personality Development

2. Aim: The programme **aims** at grooming the participants through sensitizing them about proper behavior, socially and professionally, in formal and informal circumstances.

Objectives: The **objective** of the programme is to build self-confidence, enhance self-esteem and improve overall **personality** of the participants.

3. Course contents:

Topics:

- 1. Personality development
- 2. Types of personality
- 3. Influencing factors
- 4. Leadership qualities
- 5. Five factor model
- 6. Freud's tripartite theory
- 7. Developmental stage theories
- 8. Motivation and confidence
- **4. Duration of the course:** 5 weeks
- **5. Timing of the course:** Weekly 3 classes of 1 hour duration.
- **6.** Eligibility Criteria: Life science students, Doctors, Practitioners, BSW & MSW students, School Counselors, Health Inspectors and Health Care Workers.

7. Fees:

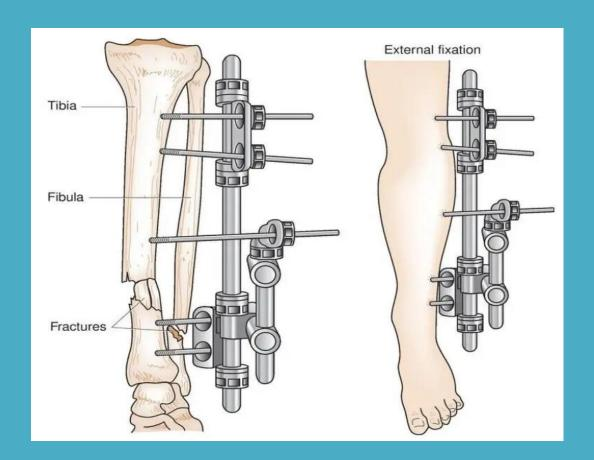
8. Resource persons:

- 1. Dr. Mubashir Angolkar
- 2. Dr. Annapurna Kari
- 3. Mr. S. G. Patil
- 4. Dr. Sphootrhi Mastiholi
- **9. Method of assessment:** Assignments and Quiz
- 10. Feedback: Google feedback forms

11. List reference books:

- 1. Personality Development and Soft Skills by Barun Mitra
- 2. The Ace of Soft Skills: Attitude, Communication and Etiquette for Success by Gopalaswamy Ramesh
- 3. Communication Skills by Sanjay Kumar, Pushp Lata
- **12. Criteria for completion:** If the participants attend 10 hours out of 15 hours and complete assignments & quiz.

ORTHOPAEDICS



VALUE ADDED COURSE – EXTERNAL FIXATION

The Department of Orthopaedics, Jawaharlal Nehru Medical College, KLE Academy of Higher Education and Research, Belagavi has been in the fore front in conducting Workshop on External Fixator since the 2000s.

The faculty of the Department are trained Workshop on External Fixator instructors and are updated as per the latest Workshop guidelines.

The main aim of the course is to train the participants in the skills and knowledge need to provide Fracture Managements at a Hospital level.

Objectives of the course

- **1. To understand fractures and indications for fracture fixation**
- 2. To appreciate the varieties of orthopaedic instruments
- 3. To appreciate the types of orthopaedic implants
- 4. To understand the principles of fracture fixation

Target Participants

25 Under-Graduates Students

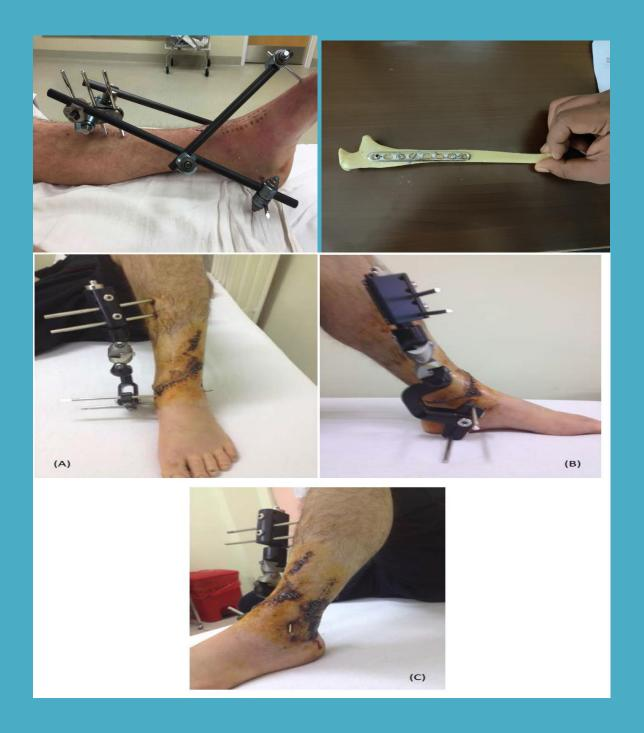
Duration of Course: 16 hours

Course Content includes:

- Fractures and indications for fracture fixation
- Appreciate the varieties of Orthopaedic instruments
- Appreciate the types of Orthopaedic implants
- Understand the principles of fracture fixation

Method of Conduction:

- Didatic Lectures: 3 hours
- Online Module Teaching: 3 hours
- Hands on Workshop: 10 hours



Department of Orthopaedics KLE Dr. Prabhakar Kore Hospital & MRC Belagavi

Phone: 0831-2551312/2551314 Email:orthopaedic.jnmc@gmail.com



Department of Pharmacology "Jawaharlal Nehru Medical College, KAHER (Deemed to be University) Organizing



Value Added Course On:

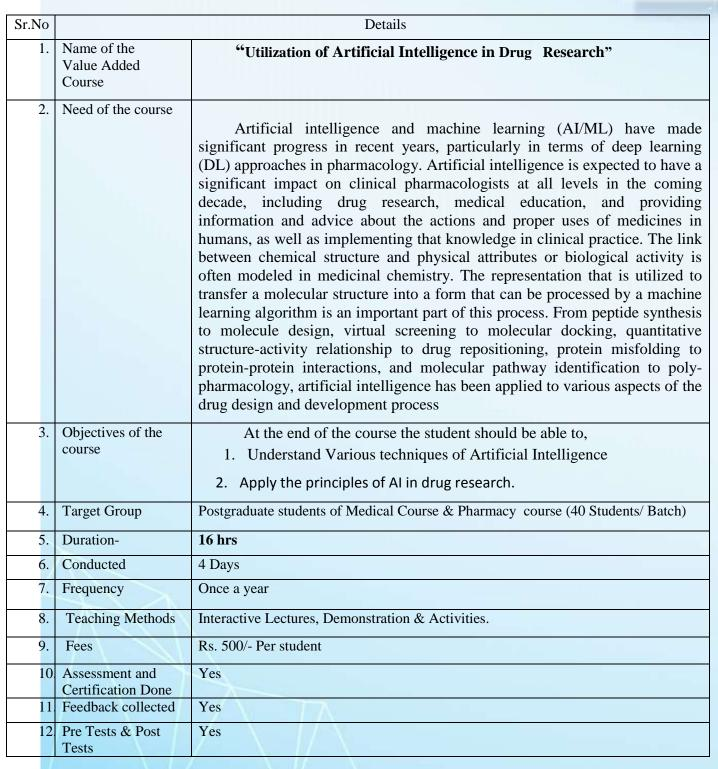
"Utilization of Artificial Intelligence in Drug Research"

Name of the Department: Pharmacology, J. N. Medical College.

Course Co-ordinator: Dr. Nayana K. Hashilkar & Dr. Anupama M.G.

Venue: Department of Pharmacology, J.N. Medical College.





Day 1

First half

Introduction to Bioinformatics & its applications

Biological databases:

- Literature search NCBI, PubMed
- Primary and secondary databases
- Protein and nucleic acid Sequence databases
- Structure databases
- Small molecule databases
- File formats for sequences and structures

Second half

Demonstration



First half

Sequence analysis

- Characterizing the disease causing mutations at structural and functional level biomolecular structure retrieval and its visualization using Rasmol, Pymol, Chimera
- Protein structure prediction
- Homology modeling & Validation of modeled structure

Network pharmacology

- Mining of phytocompounds from traditional medicinal plants using online databases.
- Chemical information of phytocompounds using PubChem database
- ADMET profile prediction using AdverPred, ADMETlab 2.0, admetSAR,
- Phytocompounds Probable protein Target prediction using BindingDB and SwissTargetPredcition and others

Scond half

Demonstration of Modeller

Demonstration of above steps of network pharmacology

Day 3

First half

Biomolecular docking

Secondary structure analysis

Prediction of binding site

Biomolecular docking: AutoDock

Analysis of docked complexes

Protein-Protein/peptide docking

Second half

Demonstration of docking using AutoDock.

Demonstration of Gene set pathway enrichment analysis. (Cont. day 2 network pharmacology)



First half

Molecular dynamics simulation

- Introductions and applications
- ADMET analysis, Lipinski rules

Second half

- Demonstration of MD and its analysis
- Demonstration of Network Pharmacology (Cont. day 3 network pharmacology)







BROCHURE

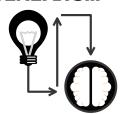
Health-tech Bridge Course



OBJECTIVE - Bridging the gap between Healthcare & Technology

WHAT IS THE PROBLEM?	WHAT IS THE CURRENT STATE?	WHAT ARE THE CHALLENGES?
 During the UG or PG courses in medical domain, students are not trained with respect to basic digital literacy skills, health-tech skills and regarding the recent upgrades or trends in the industry. Which in return increases the gap between the providers and health-tech 	 Doctors, dentists or nurses are using telemedicine platforms, EMR/EHR/HIMS Technicians/phlebotomist/pathol ogists uses LIMS Pharmacist uses e-prescription, opt for research & remote patient monitoring in clinical trials. Individuals want to explore other opportunities beyond being a clinician but lack of in depth knowledge, awareness and training in digital healthcare. 	 Non availability of courses in college curriculum. Lack of awareness in med- school students regarding opportunities in healthcare sector with digital revolution in industry. Unaware how grab new opportunities, what are requirements, how to start & get through.


BENEFITS...



BRODER HORIZON WITH COURSE **EXPOSURE**



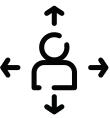
EFFICIENT CLINICAL PERFORMANCE



DIGITAL LITERACY & AWAENESS




NEW HEALTH-TECH SKILLS ACQUIRED



INCREASED OPPORTUNITIES IN HEALTHCARE ECOSYSTEM



SHOWCASE SKILLS IN **RESUME FOR PLACEMENTS**



Course Content

1 & 2nd SUNDAY

HEALTHCARI SOFTWARES

- EMR, EHR
- HIMS, LIMS
- Medical imaging, billing, database
- e-prescription, appt. scheduling
- Health tracking Apps and much more....

3rd SUNDAY

- TECHNOLOGIES
- Telemedicine Remote patient monitoring
- Wearables & IOT devices
- Digital health & therapeutics
- In Home-Care . e-clinical trails

4 & 5th SUNDAY

MARKET UNDERSTANDING

- Healthcare market research
- User persona building
- Competitive Analysis
- Research evaluation & metrics Healthcare business development
- and much more....


- · About each software used in hospitals, labs, clinics etc
- . What & how each technology work in industry
- Get hands-on experience
- Understand with case studies
- Learn about data flow, benefits, usage & features
- Exposure to companies in market & Indian players
- Understand models
- · Learn with concept videos











Who can apply?

Clinicians who want to get into corporate & management

Clinicians looking to manage their practice better

Clinicians looking for alternative non- clinical careers in healthcare industry Students of UG or PG looking for side contribution in R&D along clinician practice.

Pharma students looking for better alternative & want to increase recruitment opportunities in well-known companies.

Open for: MBBS/BDS/Nursing/Pharma/ Physiotherapy

Duration : 1 Week [5 days, 2 hours per day]

2 days [3 hours per day]

<u>Number of Participants – 50 students/ session</u>

Frequency – 4 times a year

Sessions: Offline

Fees: Rs 2000/- per candidate

Speaker: Dr. Himani Singh

Professor and Head of Department of Pharmacology

Dr. Nayana K Hashilkar

Course Co-ordinator

Dr. Aarti Bhosale

Assistant Professor

Department of Pharmacology

For further queries, kindly contact

Dr. Aarti Bhosale

Assistant Professor, Department of Pharmacology

Email - draartibhosale.mbbs@gmail.com

Phone - 9632707766



J. N MEDICAL COLLEGE



CONSTITUENT UNIT OF
KLE ACADEMY OF HIGHER EDUCATION & RESEARCH
Accredited "A" Grade by NAAC (2nd cycle)
Placed in Category "A" by MHRD (Gol)

DEPARTMENT OF PUBLIC HEALTH



SKILLS IN DIET MANAGEMENT

Aim of this course is to improve the understanding of Fundamentals of Nutrition and acquire skills in planning diets for different age groups and common health conditions.

ELIGIBILITY

UG & PG- Allied Programs, Medical Students & Dental Students, Ayurveda, Pharmacy, Nursing, Physiotherapy and PhD Scholars.

TAKEAWAY FROM THIS COURSE

- 1. To understand the basics of Nutrition and its application at personal level.
- 2. To plan diets according to the individual's requirement in health and disease conditions at personal level.

DURATION: 6 Weeks (3 hours a week)

PROPOSED INTAKE – 25

MEDIUM OF INSTRUCTION: English

COURSE CONTENT

Introduction to Nutrition
Macronutrients & Micronutrients- Definition, types,
sources and significance in health & disease.

- Basics of Dietetics
- Dietary Guidelines
- Food Groups & Food Composition Tables
- Meal Planning and Food Exchange
- Lifecycle Nutrition
- Nutritional & Dietary Considerations across lifespan-Pregnancy and fetal development, Lactation, Childhood years, adults and Old age.
- Role of Diet and Exercise in management of NCD Diabetes, CVD, Hypertension, Stroke and Cancer.
- Trends in Nutrition & Healthy Practices
- Functional foods & Nutraceuticals, Probiotics & Prebiotics, Nutrigenomics
- Basic Cooking Techniques and ways to prevent nutrient losses, Basics on Storage, Food Safety.

DEPARTMENT OF ORTHOPAEDICS





VALUE ADDED COURSE –
Plaster Techniques and Splinting

The Department of Orthopaedics, Jawaharlal Nehru Medical College, KLE Academy of Higher Education and Research, Belagavi has been in the fore front in conducting Value added courses on Plaster Techniques & Splinting since many year.

The faculty of the Department are trained for Workshop on Plaster Techniques and Splinting and are regularly updated as per the latest Workshop guidelines.

The main aim of the course is to train the participants in the skills and knowledge needed to provide Plaster Techniques and Splinting Techniques at the Hospital level.

Objectives of the course

- 1. Enhance Clinical Competence: Provide participants with comprehensive knowledge and hands-on skills in plaster technology and splinting techniques, enabling them to apply orthopedic casts effectively and with precision in diverse clinical scenarios.
- 2. Optimize Patient Care: Equip healthcare professionals with advanced expertise in plaster technology and splinting, empowering them to contribute to improved patient outcomes through accurate assessment, customized casting solutions, and the prevention of complications related to orthopedic interventions.

Target Participants

25 MBBS Under-Graduates Students

Duration of Course: 16 hours

Course Content includes:

Module 1: Fundamentals of Plaster Technology

Module 2: Anatomy and Physiology Relevant to Casting

Module 3: Techniques in Plaster Application

Module 4: Splinting Techniques

Module 5: Complications and Management

Module 6: Advanced Applications and Emerging Trends

Module 7: Patient Communication and Care

Module 8: Practical Assessment and Certification

Method of Conduction:

Didactic Lectures: 3 hours + 3 hours = 6 hours

Simulation Model Teaching: 3 hours+3 hours =6 hours

Hands on Workshop: 2 hours + 2 hours = 4 hours


= 16 hours





Department of Orthopaedics KLE Dr. Prabhakar Kore Hospital & MRC Belagavi

Phone: 0831-2551312/2551314 Email:orthopaedic.jnm c@gmail.com







KAHER'S JAWAHARLALA NEHRU MEDICAL COLLEGE DEPARTMENT OF PHYSIOLOGY,

Re-accredited 'A' Grade by NAAC (3 Cycle) and Placed in Category 'A' by MHRD (Gol)

VALUE ADDED COURSE On

Non Invasive Physiological Basis of Biopotentials in Yoga

Title of the Course: "Neuro-Physiological intercepts of Yoga

Preamble:

Yoga is the greatest Gift of Traditional Indian Culture to the world across. Yoga has been associated with a spiritual, physical and mental well -being. Through this course we conceptualize the scientific basis of understanding the neuro circuitry underlying yoga based practices so that it can be effectively adapted and applied in various clinical, educational and recreational settings.

Aim of the Course:

At the end of successful completion of the course the participant shall be able to comprehend the physiological basis underlying various yoga asanas, acquisition of knowledge of technique of quantification of various Non -Invasive electrophysiological markers for yoga and demonstrate yogic asanas effectively for promoting health and mental well-being.

Objectives of the Course:

At the end of the Module the student shall be able to-

- To understand the principles of Well-Being and relate it with Yoga
- To know and explain the Neuro- physiological basis underlying various asanas in yoga.
- To promote the concept of holistic mind -body interface with the help of neurophysiological insights in yoga.
- To demonstrate Neuro-physiological recordings (EEG, VEP&BERA) effectively to corroborate bodily changes in response to yoga.
- To promote research based on knowledge of yoga to promote Traditional Indian Medicine

Learning Outcomes:

- To demonstrate accurately the Knowledge of Physiological underpinnings of Yoga
- Demonstrate the ability to record the EEG, VEP and BERA changes in response to Yoga and correlate to neural activity.
- **Duration:** 16 Hours.
- Is It an Accredited Course?: Yes. The course is accredited under KAHER UNIVERSITY POLICY
- Periodicity of the course: yearly, Admisions open once every year
- Admission month: Feb

- Course Fees: 500 per candidate
- Who can attend: UG, PG, Ph D Students, Yoga enthusiasts, Yoga trainers, AHSC,+2 students, Health sciences, Biomedical Graduates, FACULTY.
- <u>Class Schedule</u>: Every Saturday from 10-11 am-Theory Thursday 2<u>-</u>5 pm- Practicals
- **Eligibility:** The course requires the participant to have a minimum of 35% marks eligibility in + 2 as a qualification.
- Medium of Instruction: English
- <u>CGPA based evaluation:</u> Evaluation of course will be on the basis of attendance, behaviour & discipline, practical knowledge obtained during training period.

Percentage	Grade Point	Letter Grade	Description	Classification of final result
85 & above	8.5-10.0	0	Outstanding	First class with Distinction
70-84.99	7.0-8.49	$A^{\scriptscriptstyle{+}}$	Excellent	First class with Distinction
60-69.99	6.0-6.99	Α	Very Good	First Class
55-59.99	5.5-5.99	B+	Good	Higher Second Class
50-54.99	5.0-5.49	В	Above Average	Second Class
40-49.99	4.0-4.99	С	Average	Pass Class
Below 40	0.0	E	Fail/ Dropped	Dropped
	0	AB	Absent	

• Credits awarding methodology:

- Every 15 hours of Didactic teaching-learning session will be awarded one credit while 30 practical/ demonstrations will be awarded 1 credit. This is a Grading system wherein a Letter grade will be offered to the participant in his certificate.
- Educational hours-(Theory 15 Hrs+ Practical 30 Hrs)

- Certificate will be issued with the credit hours by the KAHER Deemed to be University.
- 2 Credits shall be offered on successful completion of the course
- Educational Approach: Modular
- 2 Modules:
 - <u>Intake capacity</u>: 10 per batch. 80% attendance is compulsory to get certificate.

• Infrastructure and Support Staff:

KAHER'S JNMC Department of physiology has a dedicated NEURO-PHYSIOLOGY LAB with adequate facilities to conduct Theory/practical sessions for Yogabhyasa program. Students will be provided access to central facilities available in the KAHER Campus (Central library). Various online resources will be shared with them as appropriate.

Teaching Learning Methods:

Teaching aids -

- Didactic Lectures and Interactive lectures
- AV Demonstrations / Hand outs
- Yoga practice (Hands on Training)
- Electrophysiological recordings using Octopus 8 channel Neuropack.

Assessments and Evaluation-

1)Formative

- a)Group presentation of poster
- **b)** Student Seminars/ Quiz
- c) Fortnightly Assignments

Followed by Multi Source Feedback from self, peer and Faculty

LOGBOOK weightage :5 marks

2) Summative:

Theory-50 marks

Practical-20 marks

Pass Requirements: 80% attendance in sessions and 50% marks in evaluation.

Marks will be converted into grades as per the KAHER University norms

Details of Syllabus:

Sl. no	Name of the Module	Contents of the Module	Teaching / Learning Methodologi es	Educational Strategies	Hours
1	Yoga for Holistic Wellbeing	Introduction to yoga	Theory	Interactive lecture	1 Hr
	(COGNITIVE)	 Definition of Yoga, Health and Wellness. Yogic Concept of Health and wellness 	Theory	Think pair and share	1 Hr
		Role of Yoga in Health Promotion	Theory	Think pair and share	1 Hr
		Holistic concept of mind-body	Theory	Think pair and share	1 Hr
		Differences between Yoga and Exercise	Theory	Interactive lecture	1 Hr
		Classification of various Asanas and their physiological basis	Theory	AV Clipping/ Hand outs	1 Hr
		Neural circuitry underlying electrophysiological responses	Theory	AV Clipping/ Hand outs	3 Hr
		Neurophysiological	Theory	AV Clipping	2 Hr

	basis of EEG			
	 Neurophysiological basis of VEP 	Theory	AV Clipping	2 Hr
	Neurophysiological basis of BERA	Theory	AV Clipping	2 Hr
Yoga Practices (Psychomotor)	• Introduction to Electrophysiological basis of all biopotential recordings	Practical	AV Clipping	3 Hr
	Orientation to Octopus Neuropack Assembly	Demo		1 Hr
	Orientation to Octopus Neuropack ,montages and electrode placements	Demo	Hands on	3 Hr
	Hands on practice for EEG,VEP,BERA	Hands on		3 Hr
	 EEG record interpretation and	Demo	DOAP session	3 Hr
	a regular Yoga asana practitioner and its interpretation			
	 Participant Hands On recordings of EEG 			3 Hr
	VEP record interpretation and normal values	Demo	DOAP session	3 Hr.
	VEP recording on a regular Yoga asana practitioner and its interpretation			

	Participant Hands On recordings of VEP			3Hr
	BERA record interpretation and normal values	Demo	DOAP session	3 Hr
	BERA recording on a regular Yoga asana practitioner and its interpretation			
	 Participant Hands On recordings of BERA 			3 Hr
Transformative Change(Attitude	Perceptions and reflections regarding the Hands on component		Reflective writing	2 Hr

Suggested Books and References

S.No	Name of Author / Commentators	Title of the book	Editio n	Name of the publication
1)	Kerry Mills	Oxford textbook of clinical Neurophysiology	2017	Oxford
2)	UK Misra , J Kalita	Clinical Electroencephalography	2018	Elsevier
3)	Satish Khadilkar	EEG Simplified	2017	Treelife Media
4)	Shri. B.K.S. Iyengar	Light on Yoga	2004	Harper Collins
5)	R.H.Singh	Foundation of The Contemporary Yoga	1991	Choukambha Sanskrit Pratishthan, Varanasi
6)	S Dutta Ray	Yogic Exercises	RP 2008	Jaypee Brothers Medical Publishers Pvt. Ltd. No. 10587/A, Jawad

				Building, Behind Ramdev Hotel, Nehru Nagar, Belgaum,
				Karnataka, 590010
7)	Saraswati, Swami Satyananda	Surya Namaskar	2001	Bihar School of Yoga, Munger.
8)	A K JAIN			
9)	G K Pal			
10)	UK Misra , J Kalita	Clinical Neurophysiology Nerve Conduction Electromyography	2005	Elsevier
		Evoked Potentials		

Resource Persons-

- 1) Outside the Department- 2
- 2) Inside the Department-

Attitudes:

Conduct and Behaviour Transformation of attitude, conduct and character of a student is a very important part of Yoga Education. Hence, emphasizing is given upon observance of the moral codes prescribed by Patanjali (Yamas and the Niyamas) by the practitioners of Yoga. There will be continuous observation and assessment of conduct, Behaviour, Regularity, Punctuality, Commitment and Sincerity towards duties etc. of the Students throughout the Session which will be reflected as Grades like Grade A(surpasses

expectations), Grade B(meets expectations) and Grade C(below	
expectations).	





VALUE ADDED COURSE: UROLITHIASIS AND DIET





KLE ACADEMY OF HIGHER EDUCATION AND RESEARCH

JAWAHARLAL NEHRU MEDICAL COLLEGE, BELAGAVI

DEPARTMENT OF UROLOGY

VENUE:

TIMINGS:-

REGISTRATION FEE:- AS PER KAHER UNIVERSITY

Co-ordinaters:-

DRS.I.NEELI DR VIKRAM PRABHA DR VISHAL KADELI





KLE ACADEMY OF HIGHER EDUCATION AND RESEARCH

JAWAHARLAL NEHRU MEDICAL COLLEGE, BELAGAVI

DEPARTMENT OF UROLOGY

VALUE ADDED COURSE

As per

Competency Based Medical Education Curriculum

Name:	Roll No:
University Registration No.	

VALUE ADDED COURSE:

Value Added Course: A Value Added Course is a learning experience created in the

curriculum to provide an opportunity for the learner to explore, discover and experience areas

or streams of interest.

<u>Log Book</u>: Is a verified record of the progression of the learner documenting the acquisition

of the requisite knowledge, skills, attitude and/or competencies.

Portfolio: is a collection of the learner's progression in tasks and competencies. A portfolio

is an evidence of events documented in the log book. It includes selected assignments, self-

assessment, feedback, work-based and in-training formative assessments, reflections and

learnings from planned activity in the curriculum.

Log books are thus linked to portfolios and may be included in the portfolio.

Objectives:

To provide the learner with opportunities:

(a) For diverse learning experiences,

(b) To do research/community projects that will stimulate enquiry, self-directed, experiential

learning and lateral thinking.

It is mandatory for learners to do a value added course. The course time should not be used to

make up for missed clinical postings, shortage of attendance or other purposes.

Structure:

(a) The learner shall rotate 16 lectures in total

(b) These lectures will cover the basics and provide insights into the field which will help the

students gain interest in that particular science

During the course, regular clinical postings shall continue.

A Grade during elective postings is required for eligibility to appear in the final MBBS

examination.

Grading: Percentage above 70 % = A +

Percentage above 50 to 70 % = A

Percentage less than 50 % = B

	VALUE ADDED COURSE
WHEN AND WHOIM	AFTER TEACHING HOURS, ANY HEALTH CARE PROFESSIONAL STUDENT
FOCUS OF ELECTIVES	CLINICAL SPECIALITIES
NATURE OF LEARNING	SUPERVISED, SELF DIRECTED
REGULAR CLINICAL POSTINGS	WILL NOT BE OFFERED
ATTENDANCE	MANDATORY 75%
ASSESSMENT	LOG BOOK & REFLECTION
OUT OF INSTITUTION EXPERIENCE	NOT ALLOWED
OUT OF CITY OR STATE EXPERIENCE	NOT ALLOWED

INTRODUCTION TO THE COURSE

UROLITHIASIS & DIET

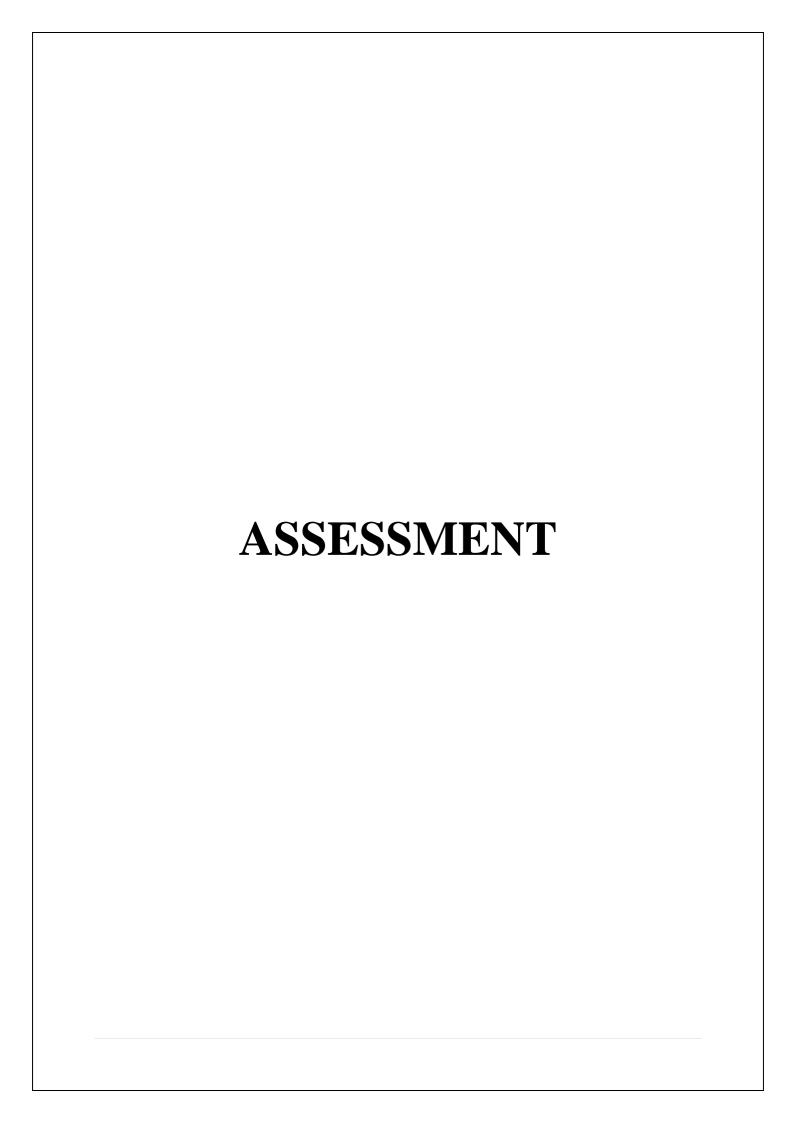
Urolithiasis is a global problem spanning all geographic regions with an estimated annual incidence of 1%, prevalence of 3–5% and a lifetime risk of 15–25%. Once afflicted, urolithiasis tends to be recurrent in the majority of cases. The 50% of kidney patients have reappearance within 10 years. In a recent study the recurrence rates are estimated at about 10% per year, totaling 50% over a 5–10 years period and 75% over 20 years. In India, 12% of the people is estimated to have urinary stones, out of which 50% may end up with loss of kidneys or renal damage.

Because of the high diagnostic and treatment costs of kidney stones and their association with serious complications it is important to target modifiable risk factors for the prevention of developing urinary tract stone formation. Accumulating evidence has shown that higher urinary excretion of calcium, oxalate, uric acid, and creatinine as well as lower excretion of urinary citrate are potential urinary metabolic risk factors for kidney stone formation. About 80% of kidney stones are made up calcium salts, of which calcium oxalate stones are the main calcium-containing stones. The tendency to calcium oxalate crystal formation is directly associated with urinary concentrations of uric acid, oxalate and calcium, and inversely related to citrate and magnesium exertion.

Many urinary etiologic factors in the development of kidney stones could be sufficiently modified by diet, as the urine ionic composition and supersaturation are straightly associated with diet. Certain dietary factors, especially low intake of fiber, potassium, calcium, and fluids well as high intake of sodium, animal protein and fat, have been identified to be main dietary contributors to the risk of kidney stones. The dietary guidelines for prevention of kidney stones focus on the nutrients and foods having effects on the urinary saturation. A diet which is high in vegetables and fruits, legumes and nuts, low-fat dairy products, whole grains, and low in animal protein, sweetened beverages, and sodium has a potential for kidney stone prevention.

Course Content:

- 1. Introduction to Urolithiasis
- 2. Prevalence of urolithiasis
- 3. Risk factors for Urolithiasis
- 4. Saturation, Nucleation and Crystal growth
- 5. Inhibitors and Promotors of Crystal formation
- 6. Anatomic pre-disposition to stones
- 7. Classification of Urolithiasis
- 8. Symptoms and signs of Urolithiasis
- 9. Dietary assessment in stone formers
- 10. Nutrition therapy for low volume urine
- 11. Nutrition therapy for High Urine Calcium
- 12. Nutrition therapy for High Urine Oxalate
- 13. Nutrition therapy for Low Urine Citrate/ Magnesium/ Potassium
- 14. Nutrition therapy for High Urine Uric acid
- 15. Therapeutic Nutritional Strategies when no risk factors are apparent
- 16. Strategies for providing nutritional therapy and education to patients



ACTIVITY	FACULTY COMMENTS & SIGNATURE	GRADING
INTERACTIVE LECTURE 1 (INTRODUCTION TO UROLITHIASIS)	INTERACTIVE IN SESSION YES/NO	FAIR/ SATISFACTORY/ EXCELLENT
INTERACTIVE LECTURE 2 (PREVALENCE OF UROLITHIASIS)	INTERACTIVE IN SESSION YES/NO	PRESENT/ ABSENT

ACTIVITY	FACULTY COMMENTS & SIGNATURE	GRADING
INTERACTIVE LECTURE 3 (RISK FACTOR FOR UROLITHIASIS)	INTERACTIVE IN SESSION YES/NO	FAIR/ SATISFACTORY/ EXCELLENT
INTERACTIVE LECTURE 4 (SATURATION, NUCLEATION AND CRYSTAL GROWTH)	INTERACTIVE IN SESSION YES/NO	PRESENT/ ABSENT

ACTIVITY	FACULTY COMMENTS &	GRADING
	SIGNATURE	
INTERACTIVE	INTERACTIVE IN SESSION	FAIR/ SATISFACTORY/
LECTURE 5	YES/NO	EXCELLENT
(ANATOMIC		
PREDISPOSITION		
OF STONES)		
INTERACTIVE	INTERACTIVE IN SESSION	PRESENT/
LECTURE 6	YES/NO	ABSENT
(INHIBITORS AND		
PROMOTERS OF		
CRYSTAL		
FORMATION)		
		<u>. </u>

ACTIVITY	FACULTY COMMENTS & SIGNATURE	GRADING
INTERACTIVE	INTERACTIVE IN SESSION	FAIR/ SATISFACTORY/
LECTURE 7	YES/NO	EXCELLENT
(CLASSIFICATION OF UROLITHIASIS)		
INTERACTIVE LECTURE 8	INTERACTIVE IN SESSION YES/NO	PRESENT/ ABSENT
(SYMPTOMS AND SIGNS)		

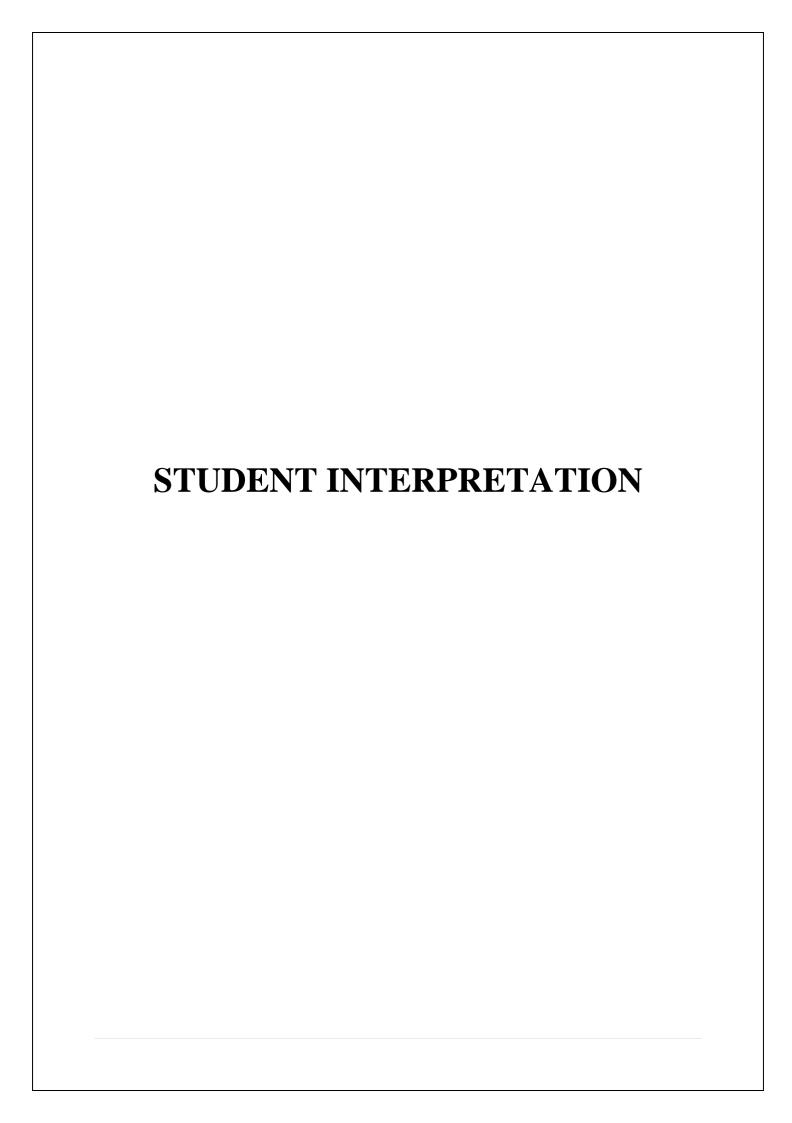
ACTIVITY	FACULTY COMMENTS & SIGNATURE	GRADING
INTERACTIVE LECTURE 9 (DIETARY ASSESSMENT IN STONE FORMERS)	INTERACTIVE IN SESSION YES/NO	FAIR/ SATISFACTORY/ EXCELLENT
INTERACTIVE LECTURE 10 (NUTRITION THERAPY FOR LOW VOLUME URINE)	INTERACTIVE IN SESSION YES/NO	PRESENT/ ABSENT

ACTIVITY	FACULTY COMMENTS & SIGNATURE	GRADING
INTERACTIVE LECTURE 11 (NUTRITION THERAPY FOR SPECIFIC LITHOGENIC RISK HIGH URINE CALCIUM)	INTERACTIVE IN SESSION YES/NO	FAIR/ SATISFACTORY/ EXCELLENT
INTERACTIVE LECTURE 12 (NUTRITION THERAPY FOR SPECIFIC LITHOGENIC RISK HIGH URINE OXALATE)	INTERACTIVE IN SESSION YES/NO	PRESENT/ ABSENT

ACTIVITY	FACULTY COMMENTS &	GRADING
	SIGNATURE	
INTERACTIVE	INTERACTIVE IN SESSION	FAIR/ SATISFACTORY/
LECTURE 13	YES/NO	EXCELLENT
(NUTRITION THERAPY FOR		
SPECIFIC LITHOGENIC RISK		
LOW URINE CITRATE,		
MAGNESIUM AND POTTASIUM)		
INTERACTIVE LECTURE 14	INTERACTIVE IN SESSION YES/NO	PRESENT/ ABSENT
(NUTRITION		
THERAPY FOR SPECIFIC		
LITHOGENIC RISK HIGH URINE URIC		
ACID)		
		1

ACTIVITY	FACULTY COMMENTS & SIGNATURE	GRADING
INTERACTIVE LECTURE 15 (THERAPEUTIC NUTRITIONAL STRATEGIES WHEN NO RISK FACTORS ARE APPARENT)	INTERACTIVE IN SESSION YES/NO	FAIR/ SATISFACTORY/ EXCELLENT

INTERACTIVE LECTURE 16	INTERACTIVE IN SESSION YES/NO	PRESENT/ ABSENT
(STRATEGIES FOR PROVIDING NUTRITIONAL THERAPIES AND EDUCATION TO PATIENTS)	YES/NO	ABSENT



	INTRODUCTION	TO UROLITHIASIS	\	
			•	
WHAT DID YOU LE	ARN?			
	PREVALENCE O	F UROLITHIASIS		
WHAT DID YOU LE	ARN?			

RISK FACTORS OF UROLITHIASIS WHAT DID YOU LEARN?

SATURATION, NUCLEATION AND CRYSTAL GROWTH

WHAT DID YOU LEARN?

INHIBITORS AND PROMOTERS OF CRYSTAL FORMATION	
WHAT DID YOU LEARN?	
ANATOMIC PREDISPOSITION OF STONES	
WHAT DID YOU LEARN?	

	CLASSIFICATION OF UROLITHIASIS
WHAT DID YOU LEAD	<u>RN?</u>
	SYMPTOMS AND SIGNS OF UROLITHIASIS
	SYMPTOMS AND SIGNS OF UROLITHIASIS
	SYMPTOMS AND SIGNS OF UROLITHIASIS
WHAT DID YOU LEA	
WHAT DID YOU LEAD	

:	DIETARY ASSESS	MENT IN STONE	E FORMERS	
WHAT DID YOU	LEARN?			
	NUTRITION THI	ERAPY FOR LOW	V VOLUME URIN	<u>E</u>
WHAT DID YOU	LEARN?			

	NUTRITION THERAPY FOR HIGH URINE CALCIUM
WHAT DID	YOU LEARN?
	NUTRITION THERAPY FOR HIGH URINE OXALATE
WHAT DID	YOU LEARN?
vvana Bib	

APY FOR HIG	H URINE URIO	<u>CACID</u>
	PY FOR HIG	APY FOR HIGH URINE URIO

THERAPEUTIC NUTRITIONAL STRATEGIES WHEN NO RISK FACTOR IS APPARENT WHAT DID YOU LEARN?

STRATEGIES OF PROVIDING NUTRITIONAL THERAPIES AND EDUCATION TO PATIENTS

WHAT DID YOU LEARN?

PREVENTIVE NEPHROLOGY







PREFACE

The worldwide incidence of CKD is inexorably on the rise&India is not spared from the alarming statistic. Currentlykidney disease is included in the list of top 10 causes of morbidity and mortality. And for developing country, the burden of the disease and its economic implication is staggering. The urgency at its emergence has never been more vital.

In an effort to quell kidney disease at its roots, knowledge regarding kidney disease as well as its preventive aspect is considered to be paramount importance. Acute kidney injury as such has no awakening in the society as well as practitioners, which can progress to CKD calling for continuous dialysis and renal transplantation. One such example is diagnosing surgical cause of AKI. If treated timely and accurately, most patients walk out of the hospital without need for dialysis in feature.

A good diet, active life style and drugs may slow the progression of CKD in the early stages and assist to maintain the vital bodily equilibriums that the kidneys normally regulate. When the kidneys are not functioning properly, fluid and metabolic waste build up and must be removed from the body.

People must take care of end stage renal disease for the rest of their lives, since it is incurable. Patients progression toward renal failure can be slowed down if it is caught early in up. Heart attacks and strokes can as well be triggered by CKD itself loading to early death or disability. The cost of end stage renal disease care as well as its limited availability in developing country like India have a big influence on both the patient's and their carer givers quality of life.



So, it goes without saying 'PREVENTION IS BETTER

THAN CURE'and in the aspect prevention is the foremost, since chronic disease is incurable and can take of its heavy toll on patient and care givers life.

COURSE CONTENT

1. **INTRODUCTION:** ANATOMY

RENAL PHYSIOLOGY

2. URINE EXAMINATION

3. **PREVENTION OF AKI:** Major Risk Factors for Acute Kidney Injury

ICU

DIABETICS
LIVER DISEASE
CARDIAC DISEASE
ELDERLY POPULATION
RENAL STONE DISEASE

COLLAGEN VASCULAR DISEASE

CONTRAST INDUCED NEPHROPATHY

IN PREGNANCY

IN CANCER PATIENTS

Drugs Used in Prevention of Acute Kidney Injury

4. PREVENTION OF PROGRESSION OF CKD

DM

RENAL STONE DISEASE

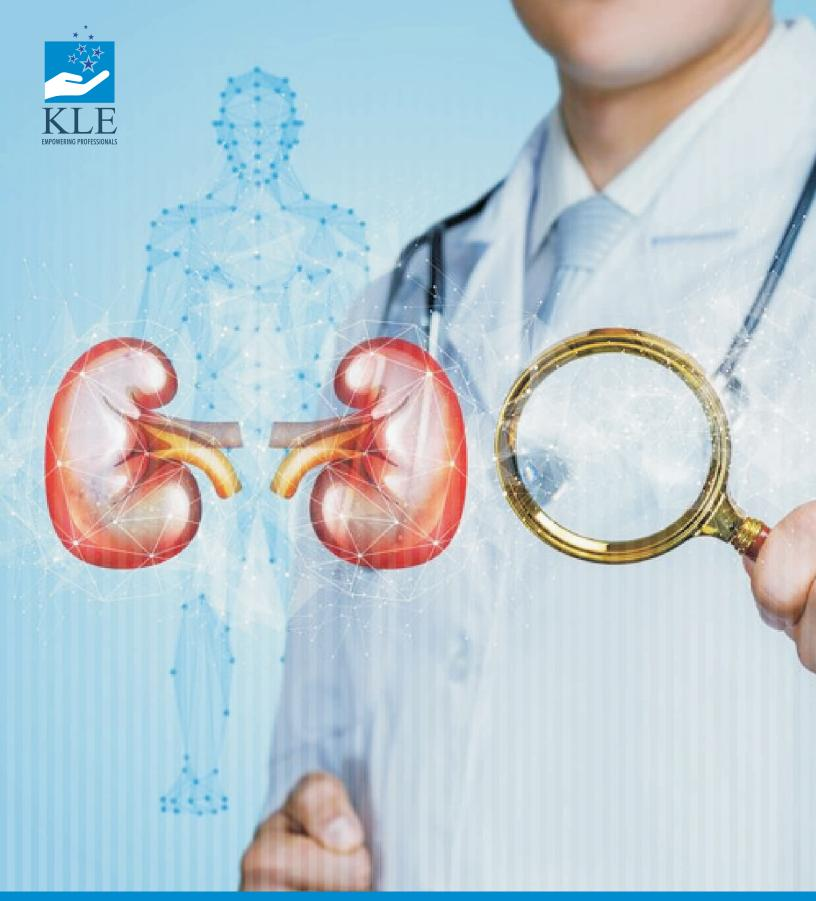
ADPKD

5. ROUTINE HEALTH CHECK UP AND PREVENTION/ RETARDING PROGRESSION OF RENAL DISEASE

6. DRUGS AND AKI-ATN

Drugs Responsible for AIN/CIN

- 7. CHRONIC INTERSTITIAL NEPHRITIS ASSOCIATED WITH HEAVY METAL EXPOSURE
- 8. ANTI CANCER DRUGS AND KIDNEY DISEASE



DEPARTMENT OF NEPHROLOGY

KLE Dr. Prabhakar Kore Hospital & Medical Research Centre, Belagavi

Phone : 0831 2551302

email: nephrologydept28@gmail.com

Value Added Courses of KLE VK Institute of Dental Sciences Belagavi

Communication Skills Early Clinical Exposure Value Added Courses for **DENTAL** Interns Medical Emergencies Tobacco in Dental Cessalion Clinic Awareness Course

PREFACE

Supplementing the curriculum with value added courses for higher

education institutions is to prepare students to meet the global demand as well

as inculcate in them the true ethos of health science education to not only be

good health care providers but also good human beings.

KLE VK Institute of Dental Sciences offers not only the dental degrees

but offers a variety of short term certificate courses. These courses are

conducted by professionals and experts that help students stand apart from

the rest, by adding further value to their learning resources, aptitude,

knowledge and resume.

These value added courses aim to provide additional learner centric, graded,

skill-oriented training, with the objective of improvising clinical skills, attitude

and professionalism in students.

Objectives:

• To provide students an understanding of the expectations of patients.

• To improve skills in management of students.

• To foster competencies in students to compete at global level.

• To provide an opportunity to develop inter-disciplinary skills.

This booklet is prepared by

Principal

KLE VK Institute of Dental Sciences

Nehru Nagar, Belagavi – 590010

Phone: 0831-2470362

email: principal@kledental-bgm.edu.in

Edition Year: 2019

CONTENTS

Sl. No.	Particulars	Page No.
1	Communications Skills	1-9
2	Early Clinical Exposure	8-13
3	Medical Emergencies in Dental Clinic	14-19
4	Tobacco Cessation Awareness Programme	20-23
	Value Added Courses for Interns	24
5	Extra Oral Radiographic Techniques	25
6	Preparation for Entrance Examination	27
7	Smile Designing Principles & Veneer preparation : Hands-on course	28
8	Hematological Interpretations	30
9	Trans-alveolar method of Tooth Extraction and IM/IV Demonstration	32
10	Stainless Steel Crown in Primary Molars of Children	34
11	Molar Endodontics (Root Canal Treatment on Extracted molar tooth using hand instruments)	35
12	General & Clinical Photography	37
13	Minor Surgical Periodontics	39

COMMUNICATION SKILLS

PREAMBLE

Communication is the key to education, understanding and peace.

Communication

Oral communication is the process of expressing information or ideas by word of mouth. This book will help you to find out how you can improve your own oral communication abilities while dealing with patients and relatives. Great communication skills are your ticket to success in the clinical work in urban & rural set and academic. But have you ever been overcome by fear or anxiety prior to speaking in front of patients? Knowing when to choose oral communication and polishing your speaking skills can help you at every stage of your career.

'Communication' comes from Latin *commūnicāre*, meaning "to share" which is the purposeful activity of information exchange between two or more participants in order to convey or receive the intended meanings through a shared system of signs and semiotic rules.

Communication takes place inside and between three main subject categories: human beings, living organisms in general and communication-enabled devices (for example sensor networks and control systems). Communication in living organisms (studied in the field of biosemiotics) often occurs through visual, auditory, or biochemical means. Human communication is unique for its extensive use of language.

Human language can be defined as a system of symbols (sometimes known as lexemes) and the grammars (rules) by which the symbols are manipulated. The word "language" also refers to common properties of languages. Language learning normally occurs most intensively during human childhood. Most of the thousands of human languages use patterns of sound or gesture for symbols which enable communication with others around them. Languages tend to share certain properties, although there are exceptions. There is no defined line between a language and a dialect. The communication is two way process instead of one way.

The "information communication revolutions":

1. Written communication first emerged through the use of pictographs. The pictograms were made in stone, hence written communication was not yet mobile.

- 2. The next step occurred when writing began to appear on paper, papyrus, clay, wax, etc. with common alphabets. Communication became mobile.
- 3. The final stage is characterized by the transfer of information through controlled waves of electromagnetic radiation (i.e., radio, microwave, infrared) and other electronic signals.

Communication is thus a process by which meaning is assigned and conveyed in an attempt to create shared understanding. This process, which requires a vast repertoire of skills in interpersonal processing, listening, observing, speaking, questioning, analyzing, gestures, and evaluating enables collaboration and cooperation.

Misunderstandings can be anticipated and solved through formulations, questions and answers, paraphrasing, examples, and stories of strategic talk. 'Good Communication is the bridge between confusion and clarity'. Written communication can be clarified by planning follow-up talks on critical written communication as part of the everyday way of doing business. A few minutes spent talking in the present will save valuable time later by avoiding misunderstandings in advance. A frequent method for this purpose is reiterating what one heard in one's own words and asking the other person if that really was what was meant.

'Communication works for those who work at it'.

(compiled from https://en.wikipedia.org /wiki /Communication)

OBJECTIVES

- 1. To formally impart education on communication skills.
- 2. To enhance the capacity of students in communicating with patients, relatives, colleagues and facilitators.
- 3. To conduct interactive session and workshop to augment the skills acquired.
- 4. To develop effective communication skills required in academics, practice of Dentistry and in general.

DURATION OF COURSE: 72 Hours

Course will contain 3 phases

Phase I will be conducted during I BDS Course: Total 22 hours. (16 days)

Phase II will be conducted in II BDS: Total 18 hours. (16 days)

Phase III will be conducted in III and Final BDS: Total 32 hours – (16 days)

ELIGIBILITY

- 1. Phase I will be for all I BDS Students.
- 2. Phase II will be for all II BDS Students.
- 3. Phase III will be for III and Final BDS students

LIST OF MODULES AND COURSE CONTENT

** Phase I **

Module I: 6 Hours

Communications skills

- Introduction
- Fundamentals of Articulation
- Body Language:
 - i) Types
 - ii) Effects of Body language
 - iii) How to improve body language
- Importance of Grooming

Module II: 8 Hours

Presentation skills & Public Speaking

- Introduction
- Crucial Elements
- Requisites for Effective Presentation:
 - i) Controlling anxiety
 - ii) Audience centered
 - iii) Accomplished objective
 - iv) Create interest in audience (fun for audience and self)
 - v) Conduct within time frame
- Presentation sequence
- Creating Effective Visual Aids
- Presentation Techniques
- Practice

Module III: 8 Hours

Interpersonal skills

Ability to convey your point and listen and value others speak

- What are Interpersonal Skills
- Why do Interpersonal Skills matter
- 10 key Interpersonal Skills

i) Self confidence	vi) Listening
ii) Work ethic	vii) Collaboration
iii) Relationship Management	viii) Showing Appreciation
iv) Receptiveness to feedback	ix) Positive attitude
v) Body language	x) Work place etiquette

** Phase II **

Module IV: 10 Hours

Time management

- Planning: Understanding the difference between urgent and important
- Time management skill

i) Delegate tasks	vi) Avoid stress
ii) Prioritize work	vii) Avoid multitasking
iii) Schedule task	viii) Start Early
iv) Set up deadlines	ix) Take regular breaks
v) Avoid Procrastination	x) Learn to say no

• Increase in effectiveness and efficiency

Module V: 8 Hours

- 1. Interactive Session and group activity with Resource Person and participants.
- 2. Oral presentations by the students.
- 3. Assessment of Log Book by Resource Person.

Note:

Phase I will consist of modules I, II and III

Phase II will consist of modules IV & V

Phase III will consist of modules VI

Assessment Method

- 1. Interactive Sessions will be graded throughout the programme.
- 2. At the end of Phase I the log book of activities will be assessed and signed off by the Resource Person.
- 3. At the end of Phase II the log book of activities will be assessed and signed off by the Resource Person and by the Principal.

About the Resource Person

 Resource person is a well-known trainer on communication and soft skills with deep knowledge and wide experience in areas of business communication, oral presentation and public speaking

COMMUNICATION SKILLS

** Phase III **

Preamble

Communication skill plays an important role in health care. Effective communication helps establish rapport with patient and helps to obtain information, explain the findings of the diseases to patient, explain need for any further investigation. It also helps to discuss various treatment options to patient and the family member / relative and obtain informed consent before examination or any procedures. The effectiveness of treatment depends on post treatment and follow-up instructions. Patient care could be multidisciplinary, it necessary for student to understand and develop sound interpersonal relationship so as to provide holistic management. An effective communication will help in case presentation and scientific deliberation. Hence communication has become a core clinical skill rather than an optional curricular component. including formal training in communication skills is an integral part of the undergraduate dental curriculum. Students can be trained through series of skill that can be taught, learned an retained. In the light of above knowledge an informal program to impart communication skill is planned.

Target Learners – III BDS and Final BDS students
(Module to be conducted during the clinical postings in each department)

Aim: To impart training on communication skills which includes listening, observing, speaking understanding interpersonal process, questioning, analyzing, non-verbal and written communication.

Course objectives – Every under graduate will understand and use communication (verbal and written) effectively.

Objectives – By end of the training session every student will be able to

- a. Collect relevant information for diagnosis and effective management of patient
- b. Convey relevant information (before / during and after) pertaining to effective management
- c. Communicate written information / write notes about patient care including clinical observations, lab notes, referral notes for other investigations, prescription etc.
- d. Demonstrate an appropriate non-verbal communication during entire procedure of patient care. (body language and gestures)
- e. Demonstrate effective interpersonal skill during team work with colleagues, paramedics and support staff.

Educational strategies

Module VI (Continued from the previous modules done in I & II BDS)

The III BDS students will have refresher programme at the beginning of the course. The students will be trained for effective communication for the following: -

- 1. Counselling for diet, oral health care and tobacco
- 2. Case history taking
- 3. Consent and assent
- 4. Advising chair side lab investigations
- 5. Advise for radiography
- 6. Instructions during treatment procedures
- 7. Post treatment instructions
- 8. Conveying and handling mishaps

Protocol for Training

1. Counselling – for diet, oral health care and tobacco – will be taken by the Department of Public Health Dentistry

- 2. Case history taking will be taken by the Department of Periodontics
- 3. Consent will be taken by the Department of Oral Surgery
- 4. Assent will be taken by the Department of Pedodontics
- 5. Advising chair side lab investigations will be taken by the Department of Oral Pathology and Microbiology
- 6. Advise for radiography will be taken by the Department of Oral Medicine and Radiology
- 7. Instructions during treatment procedures will be taken by the Department of Orthodontics
- 8. Post treatment instructions will be taken by the Department of Prosthodontics
- 9. Conveying and handling mishaps will be taken by the Department of Conservative Dentistry

Students will be instructed about the various communication skills required in each dental department and about the criteria of assessment. Every student will receive feedback on their performance in the clinic.

- 1. History taking relevant to each dental department
- 2. Informed consent for diagnostic and treatment procedures
- 3. Advising investigations referral writing
- 4. Interpreting investigations and advising treatment
- 5. Explain the procedure to the patient / relative (before and during treatment)
- 6. Post treatment instructions
- 7. Counseling for tobacco / stress related diseases, diet, oral hygiene
- 8. Breaking bad news (fracture of instruments, accidental trauma from burs, chemical burns etc)

Assessment - Through checklist, log books and feedbacks

Programme evaluation

- 1. Department-wise assessment
 - a. Immediate outcome for understanding the skill and use effectively
 - b. Mid-term outcome: fair well in assessment conducted
 - c. Long-term outcome: communication skill will be integral part of dental curriculum and all the objectives will be achieved.

Feed back of students on training – Department wise Feedback by patients – randomly in each department Necessary revisions in the program as per feed back

References

- Hannah A. Milli Champ CJ, Ayers KM. A communication skills course for undergraduate dental students. J Dental Educ 2004; 68(9); 970-7
- Oh J, Sega R, Gordon J, Boal J, Jotkowitz A Retention and use of patient centered interviewing skills after intensive training. Acade Med 2001; 76(6): 647-50

EARLY CLINICAL EXPOSURE

Aim:

As there is tectonic changes in Dental knowledge, skill, technology, and practice and with changes in the clinical environment, patients expectation, need for accountability of stakeholders, there is need for understanding these basis demand. Early effective approach to the learning and the preparation of learners will be of immense benefit.

Objectives:

- To acquire knowledge about common dental diseases
- To assess knowledge pertaining to oral hygiene aids
- To know the status of dental disease in the community
- Orientation to several aspects of dental practice
- Introduction to clinical skills (history taking, oral examination)
- To learn communication skills, patients perspectives and aspects of professionalism
- To understand oral health and disease
- Orientation to community health education

I BDS

Program Details: 32 hours (7 days)

- **Phase I** Sensitization Lecture
- **Phase II** Visit to Dental Health Education Camp
- **Phase III** Visit to Primary Health Centre and Satellite Centers
- **Phase IV** Visit to Various Specialty Department of KLE VK Institute of Dental Sciences and Interaction with the Staff

Phase I

Sensitization Lecture: 2 Hours (1 day)

- Gross introduction on common oral health and disease.
- Introduction on Survey procedures and information about Primary Health Care Centre and Satellite Clinic.

Phase II

Visit to Village for Screening and Dental Health Education Camp: 8 hours (1 day)

Students will participate and conduct:

- 1. Health Education
- 2. School Oral Health Check Up
- 3. Door To Door Survey.

Phase III

Visit to PHC Center and Satellite Center: 8 hours (1 day)

The students will be divided into groups for the visit to:

- 1. Primary Health Centre at Kiniya
- 2. Satellite centre at KLE Centenary Charitable Hospital and MRC, Yellur, Belagavi

Phase IV: Visit to all speciality Department of KLE VK Institute of Dental Sciences and Interaction with the Staff. – **4 Hours (1 day)**

EARLY CLINICAL EXPOSURE II BDS

Phase I – Sensitization Lecture : 2 hours (1 day)

1. Research – Cross-sectional studies/Questionnaire studies

In-vitro studies

In-vivo studies

2. Paper/Poster

Presentation - Scientific Convention

Conferences – IDA

3. Publication – Preparation of article for publication in the Journal

Phase II – Visit to Dental and other Laboratories : 5 hours (1 day)

A group of 50 students each in two batches will be taken to:

- 1. Prosthodontics Laboratories
- 2. Oral Pathology and Microbiology Laboratories
- 3. Dr. Prabhakar Kore Basic Science Research Centre, Belagavi (BSRC)
- 4. National Institute of Traditional Medicine, Belagavi (RMRC/NITM)

Phase III: 3 hours (1 day)

In divided batches students will visit to all departments of Dentistry to observe the ongoing treatment procedures and to have more insight during surgical operation (OT) procedures.

Evaluation of students participation:

- 1. Attendance of students for every phase to be recorded
- 2. Recording in log book and preparation of summary report
- 3. Concerned Teacher in-charge to approve every phase
- 4. Final approval and completion certificate with grades by the HOD.

MEDICAL EMERGENCIES IN DENTAL CLINIC

Duration: 15 hours

Aim:

To train Post-graduates students to manage complications and medical emergencies in Dental clinics .

Objectives:

By the end of the course the learner will be able to

- 1. Evaluate and assess the patient by identifying the emergency.
- 2. Perform emergency procedures and maneuvers (CPR).
- 3. Understand the emergency cart and drug kit.
- 4. Administration of appropriate treatment by establishing IV/IM lines.
- 5. Patient follow up.

Course content:

S1. No	Topics
1.	BLS, Foreign body, Chocking Airway Management
2.	Anaphylaxis, Drug Trolley, IV, IM, Subcutaneous, ryle's tube insertion
3.	Trauma & Shock
4.	Suturing & Hand eye co-ordination
5.	Case Scenarios

Modules of the course (15 hours)

Proposed topics to be covered – Department wise

5 Modules -

Module 1 - 3 hours

Dept of OMFS

- Syncope
- Anaphylaxis

Dept of Oral Pathology

- Establishing IV Access
- IM Demonstration

Module 2 - 2 hours

Dept of Pedodontics

- Epilepsy
- Asthma

Module 3 - 3 Hours

Dept of Periodontics

- Bleeding in Dental clinics

Module 4 - 2 Hours

Dept of Endodontics

- Foreign Body Aspiration

Module 5 - 5 Hours

Dept of Prosthodontics

- Suturing in Dentistry

Education Strategies

Instruction methods	Assessment Methods
1. Didactical lectures	
2. Interactive lectures	5. Pre-course evaluative test
3. Case scenarios	6. Post-course evaluative test
4. Power Point presentations	

Program evaluation

- Feedback- students.
- Assessment scores

Mode of conduct of course: IN SKILL LAB, KAHER

- Power point presentations and lectures.
- Case scenarios.
- Perform emergency procedures and maneuvers.

Eligibility: All PG students

Course Duration: 15 hours

Respective Departments will prepare :
 Power point presentations of the given topics.

- As per discussed in meeting with Dr. Abhijeet Gogte, Principal,
 Vice Principal and all H.O.Ds, Medicine and Anesthesia staff
 from JNMC will give demonstrations on the required topics.
- The Co-ordinators will co-ordinate the dates with the skill lab, ppts, pre-test and post-test questionaires and feedbacks.

Course Co-ordinator: Dr. Tejraj P Kale

Department Co-ordinators:

Oral Medicine - Dr Anjana Bagewadi

Public Health Dentistry - Dr Vinuta Hampiholi

Prosthodontics - Dr Swapnil Shankargouda

Oral Pathology - Dr Deepa Mane

Pedodontics - Dr Neeraj Gokhale

Maxillofacial Surgery - Dr Sanjay Rao

Periodontics - Dr Abhishek Zingade

Orthodontics - Dr Rohan Hattarki

Conservative - Dr Sonal Joshi

Course Co-ordinator: Dr. Tejraj P Kale, Dept of Oral & Maxillofacial Surgery

Member Secretary: Dr. Anjana Bagewadi, Dept of Oral Medicine & Radiology

Members: All Department HODs.

Advisory Committee

- Dr. Alka Kale- Principal, KLE VKIDS
- Dr. Anjana Bagewadi- Vice Principal, KLE VKIDS
- ► Dr. Sonal Joshi- Dean, KLE VKIDS
- Dr. Abhijeet Gogte, Incharge Skill lab, KAHER

Resource Persons:

- **■** Co-ordinators of all departments.
- Department of Anaesthesia.
- **■** Department of General Medicine.

Expected Outcomes

By the end of this course the learner will be able to

- Identify and analyse a medical emergency situation.
- ▶ Perform emergency procedures and maneuvers till further help arrives and knowledge of emergency drugs.
- Utilization of Skill lab.
- Acquire skills to successfully handle an emergency situation in a dental setup.

TOBACCO CESSATION AWARENESS PROGRAMME III, IV BDS & Interns

Preamble

The chief commercial crop of tobacco is *Nicotina tabacum*, though more than 70 species of tobacco are known, the more potent variant *N. rustica* is also used around the world. Tobacco contains the highly addictive stimulant alkaloid 'nicotine' apart from other alkaloids and chemicals. Dried tobacco leaves are mainly used for smoking in cigarettes, cigars, as well as pipes and shishas (Hookah). They are also consumed as snuff dipping, chewing tobacco and using it as dentifrices.

Tobacco use is a cause or risk factor for many diseases; especially those affecting heart, liver, lungs and oral cavity. The treatment of these diseases and cancer is huge financial burden on patient's family. In 2008, the World Health Organization named tobacco use as the world's single greatest preventable cause of death. Its use is one of the leading causes of preventable morbidity and mortality in the world.

Tobacco dependence is an addiction that is hard to quit and requires repeated intervention and multiple attempts to quit. Oral cancer is the 4th most common cancer in Indian males and 5th most common in Indian females. Dentist get opportunity to see the patients and create awareness among patients at the earliest. Inclusion of education on tobacco cessation into clinical setup provides the opportunities to the doctor to remind the tobacco users about the ill effects of tobacco and motivating them to quit. Identifying and assessing tobacco user increases clinician intervention and thus prevention. Tobacco cessation is the process of discontinuing tobacco smoking. Nicotine withdrawal often makes the process of quitting difficult.

Objectives:

a. Knowledge

At the end of course the student is excepted to know:

- 1. Basic concepts of types of tobacco
- 2. Use of tobacco in different forms
- 3. Ill effects of tobacco and common oral lesions cause by tobacco use
- 4. Methods of bring about tobacco awareness
- 5. The protocol to be followed for tobacco cessation

b. Skill

At the end of course the student is excepted to make use of the knowledge for:

- 1. Identify tobacco users in the daily practice
- 2. Identify any tobacco associated oral diseases
- 3. Educate patients about the ill effects of tobacco use
- 4. Counsel the patients to quit tobacco habit
- 5. Refer the patients to tobacco counseling cells / centres
- 6. Refer the patient for specific treatment for tobacco associated lesions

Duration of the course: 26 Hours (6 days)

Course will contain: 3 phases

Phase I: III BDS - 8 Hours (2 days)

Phase II: IV BDS – 5 Hours (1 day)

Phase III: Interns – 13 Hours (3 days)

Course Content

Phase	Program	Duration
	a. Lecture on Tobacco : types & uses	30 minutes
	b. Lecture on ill effects of Tobacco	30 minutes
	c. Epidemiology of cancer	1 hour
	d. Lecture on Tobacco cessation Protocol	1 hour
	e. Demonstration of Patient educational tools	1 hour
Phase I	f. Patient registration for counseling and	30 minutes
for	consent form	1 hour : 30
III BDS	g. Demonstration on patient counseling	minutes
	h. Observation of actual patient being advised	2 hours
	and counseled by tobacco counselor	
	(Demonstration and Patient counseling at the	(2 Days)
	Tobacco cessation cell in the Dept. of Oral	
	Medicine and Radiology)	
	a. Students introduced to patients with	
	tobacco habits.	
Phase II	b. Registration of patient & filling of consent form	5 hours
for	c. Perform counseling cessation under staff	(1 Day)
IV BDS	supervision.	(1 Day)
	d. Feedback is given to the students about	
	their counseling the patients	
	a. One day workshop is conducted to improve	8 hours
Phase	the student's knowledge and understanding	(2 days)
III	of Tobacco cessation strategies and boost	
for	their skills and ability in providing effective	
Interns	tobacco cessation interventions.	
11101113	b. Intern should counsel 5 patients by the end	
	of internship	5 hours

Phase	Program	Duration
	c. Reinforcement of tobacco and its associated	(1 Day)
	diseases : Identification, confirmation of	Done during the
	diagnosis and treatment plan.	regular teaching
		learning process
		in all
		departments.

Resources:

- Faculty: Trained faculty of Tobacco Cessation Cell.
 All other faculty members of depts. of Oral Medicine, Oral Pathology,
 Oral Surgery and Public Health Dentistry.
- 2. Reading material and educational pamphlets
- 3. Patients

Methods of Instruction / Training

Lectures, demonstration, videos, case scenario.

VALUE ADDED COURSES FOR INTERNS

Preamble

We believe that Dental education goes beyond addressing the capacity-demand problem and may serve as an ideal starting point for building a new vision for the future of Dental education. In the first year of dental programme if the students are engaged in basic dental care team and involve in meaningful roles of providing care appropriate to their stage of training will motivate them to be more pro-active in subsequent years of training.

We addressed these courses as "value-added courses for interns", where powerful pragmatic learning experiences will add value and capacity to the dental care delivery system. This can be attained by training and involving dental students in targeted patient care duties. Students are generally motivated and look forward to engage in direct patient care and hence take on the responsibilities with enthusiasm.

Leadership is required to be persuasive to achieve the vision, to build relationships with the clinical training methods. These **course** can provide basis of leadership skills that helps in decision making, effective planning, work independently and as a team for best clinical outcome. This will require to set in early clinical training, including patient communication and physical exam courses. Value-added educational courses have the potential to develop interest, capacity building and actively engage in patient care chores that contribute to the Dental health of their patient populations.

DEPARTMENT OF ORAL MEDICINE AND RADIOLOGY

Topic: Extra Oral Radiographic Techniques

Duration-20 hours

Aim:

To develop proficiency in identifying and interpretation of various extra oral radiographic views, (normal anatomical landmarks with variations and clinical applications of each radiographic projection).

Course Objectives:

By the end of this course all interns should be able

- 1. Identify the radiographic view.
- 2. Identify the normal anatomical landmarks and pathology.
- 3. Prescribe right radiograph.
- 4. Provide radiographic differential diagnosis

Course content

Extra oral radiographic views

1. Paranasal sinus

PA Projection

Standard Occipitomental view

Modified Occipitomental view

Water's View (PNS)

2. Base of the skull

Submentovertex

3. Mandible

PA mandible

Rotated PA mandible

Lateral oblique

- -Body
- Ramus

4. Temperomandibular joint

Transcranial

Transpharyngeal

Transorbital

- 5. Reverse Towne
- 6. Skull

Lateral cephalogram

7. Orthopantomograph

Teaching methods:

The topics will be covered through videos, demonstrations, handouts, power-point presentations of normal anatomical landmarks and pathologies.

Assessment:

1. After session - Assessment sheet / checklist

References:

- 1. Oral Radiology- Principles and Interpretation Stuart C White and Michael J Pharoah 5th and 6th edition
- 2. Essentials of Dental Radiography and radiology, 4th edition, Author-Eric Whaites

DEPARTMENT OF PUBLIC HEALTH DENTISTRY

Topic: Preparation for Entrance Examination

Duration - 18 hours during clinical rotations

Aim: To sensitize students to the NEET preparation of Public Health Dentistry.

Objective:

By the end of the course at least 90% of the interns will be able to

- 1. Understand the importance Public Health Dentistry questions in NEET.
- 2. Improve their competency level in attempting questions of Public Health Dentistry
- 3. Recall the correct answers of the MCQ's.

Course Content:

- 1. Indices
- 2. Preventive dentistry
- 3. General epidemiology
- 4. Survey and planning
- 5. Epidemiology of dental diseases
- 6. Biostatics
- 7. Flourides
- 8. Environment and health
- 9. Health education

Approach:

Lectures and Demonstrations

Assessment and Monitoring:

MCQ Test

Reference Books:

- 1. Dental Pulse
- 2. Gouri Shankar
- 3. Manish Prabakar
- 4. Vivek Jain
- 5. Satish Chandra

DEPARTMENT OF PROSTHODONTICS CROWN & BRIDGE

Topic: Smile Designing Principles & Veneer preparation: Hands-on course

Duration: 16 hours

Aim : To provide knowledge to students for Practical orientation of case selection in Veneer preparation for management and esthetic treatment of patients to improve esthetic smile.

Objectives:

By the end of the course the Interns should be able to demonstrate competence in the following skills

- 1. Learn diagnosis and evaluation of patient for Veneers
- 2. Understand and use of Diagnostic tools
- 3. Acquire knowledge in model preparation by incorporating smile design principles
- 4. Learn the detail techniques of Veneer preparation on study models

Approach:

- Module 1 Introduction to case selection, use of Diagnostic tools,
 Crown and Bridge teeth preparation (4 hours)
- Module 2 Soft Tissue management, Impression making,
 Temporization. (4 hours)
- Module 3 Wax pattern fabrication, Temporization cementation procedures (4 hours)
- Lectures and demonstrations (4 hours)

Course Content:

- 1. Case selection
- 2. Use of Diagnostic tools
- 3. Veneer preparation on Study models
- 4. Wax up
- 5. Soft Tissue management
- 6. Impression making
- 7. Temporization
- 8. Cementation procedures.

Assessment:

By conducting Objective Structured Clinical Examination (OSCE)

Reference Books:

- 1. Esthetic in dentistry by R. E. Goldstein, 3rd Edition Vol 1 & 2 willey Publisher
- 2. Science and art of Porcelain laminate Veneers by Gulop Gurel Quintessence publishing 1st Edition.
- 3. Change your smile by Ronald E. Goldstein, 4th Edition Quintessence publishers

DEPARTMENT OF ORAL & MAXILLOFACIAL PATHOLOGY & ORAL MICROBIOLOGY

Topic: Hematological Interpretations

Course duration: 15 hrs (One hour every day for 15 days)

Aim: To make interns training programme in clinical pathology effective so as to develop independent capabilities in a student to learn and apply the knowledge of hematology through interpretation of test results in identifying blood related problems and their diagnosis.

Objectives:

- 1. To train a student so as to ensure higher competency in clinical pathology dealing with blood (blood related diseases, their causes, processes and effects).
- 2. He/she is expected to perform collection of blood from different sites depending on age of patient and procedures to be done.
- 3. He/she is expected to perform routine haematological evaluation such as complete blood count (haemoglobin estimation, bleeding time, clotting time, Random blood sugar, total RBC count, total WBC count and Differential WBC count) of collected blood samples.
- 4. He/she is expected to have an understanding of collection and interpretation of data. He/she is expected to have an understanding of normal ranges and altered values, diseases in which they are altered and processes involved.
- 5. He/she is expected to deal with correct professional handling, examination, interpretation.

Skills:

1. To develop confidence in graduate students to handle and to manage laboratory and research responsibilities in future.

Course Content:

- I. Introduction and scope of hematology
- II. Physiology of Blood
 - a. Blood cells
 - i. RBC
 - ii. WBC
 - iii. Platelets
 - b. Plasma
- III. HematologyTests: complete blood count tests
- IV. Interpretation of complete blood count tests
 - a. Normal values
 - b. Altered values
 - i. Conditions in which values are increased
 - ii. Conditions in which values are decreased
- V. Blood disorders and disease processes

Approach: Topics to be covered as didactic lectures, demonstrations and seminars.

Assessment and monitoring:

- 1. Log books.
- 2. Objective structures clinical examination (on patients) with checklist.
- 3. Objective structures practical examination (using previously stained slides of blood smears and questions framed relating to the interpretation).

Reference Books:

- 1. Textbook of Haematology by Tejindar Singh
- 2. Bethesda Handbook of Clinical Hematology 3rd Edition
- 3. Hematology for Students and Practitioners by Ramnik Sood
- 4. Practicals and Quick Review by Ganga S.Pilli
- 5. For Applied aspects: Textbook of Oral Pathology by Shafer
- 6. Text book of human physiology by Chaterjee

DEPARTMENT OF ORAL AND MAXILLOFACIAL SURGERY

Topic: Trans-alveolar method of Tooth Extraction and IM/IV

Demonstration

I. Trans-alveolar method of tooth extraction

Duration: 15 hours

Objectives:

By the end of the course all the interns will be able to

- 1. Understand the indications for transalveolar extraction.
- 2. Identify instruments required for trans-alveolar extraction.
- 3. Understand the principles of incision and flap design, methods of bone cutting, tooth removal, suturing.
- 4. Perform transalveolar extraction (open extraction) on patients.

Course Content for transalveolar extraction : -

- 1. Introduction of trans-alveolar extraction 1 hour
- 2. Indications of trans-alveolar extraction 1 hour
- 3. Principles of incision and flap design 1 hour
- 4. Methods of bone removal, tooth division, socket toilet 2 hours
- 5. Video demonstration of bone removal, tooth division, socket toilet 1 hour
- 6. Suturing and aftercare 1 hour

Approach:

- 1. Lectures
- 2. Video demonstration
- 3. Live demonstration of transalveolar extraction

Assessment and monitoring

1. Assessment while performing on patients using checklist

II. IM/ IV injection Techniques - 8 hours

Aim: To train the students perform IM/ IV injection

Objective:- At end of the course, students should be able to explain how to give IM/ IV injection and individually perform IM/IV injections

Duration: – 8 hours

- 1. Power Point Presentation on anatomical landmarks for IV 1 hour
- 2. Power Point Presentation on anatomical landmarks for IM 1 hour
- 3. Video demonstration of IV / IM 2 hour
- 4. Demonstration on the patient for IM 1 hour
- 5. Demonstration on the patient for IV 1 hour
- 6. Students to perform on patient 2 hours

Course contents:-

- 1. Introduction and Brief anatomy at the area of injection.
- 2. Technique of IM/IV injection theoretic knowledge and demonstration

Approach:

- 1. Power point presentation of IM/IV techniques
- 2. Video demonstration
- 3. Live demonstration of IM/IV techniques

Assessment of students – To assess how much each student has understood about the course by observation and checklist.

Reference Books:

- 1. Clinical Surgery Michael H.
- 2. Fundamental of Nursing Potter and Perry and Jeoffrey Thomson

DEPARTMENT OF PEDODONTICS AND PREVENTIVE DENTISTRY

Topic: Stainless Steel Crown in Primary Molars of Children

Duration: 16 hours

Aims:

The interns should acquire adequate knowledge and necessary skills towards placement of a Stainless Steel Crown also understand the basic concepts in occlusion.

Objectives:

The interns should acquire the following during the period of training:

- 1. Knowledge about Anatomy of primary and permanent teeth
- 2. Attributes, Indications and contraindications for stainless steel crowns.
- 3. Demonstrate Crown Preparation methods for Stainless steel crowns.

Skills:

- 1. Able to differentiate indications and contraindications for placement of Stainless Steel Crown.
- 2. Acquire skills to prepare a tooth for receiving a Stainless Steel Crown.
- 3. Select an appropriate size crown.
- 4. Skills to maintain occlusal relation and to identify any occlusal disharmony and take measures to correct it if any need arises.

Course Content:

Week 1:

- 1. Introduction to anatomy of primary and permanent teeth in brief and different crowns in Pediatric Dentistry
- 2. Introduction to stainless steel crowns.
- 3. Indications and contraindications for stainless steel crowns.
- 4. Crown Preparation for Stainless steel crowns.

Week 2:

- 1. Methods of Placement of Stainless steel crowns.
- 2. Demonstration of Placement of Stainless steel crown on typhodont/ extracted teeth by the faculty.
- 3. Placement of Stainless steel crown on typhodont/ extracted teeth by the Interns.

Week 3:

- 1. Live Demonstration on placement of Stainless steel crown on patient by faculty.
- 2. Placement of Stainless steel crown on extracted tooth by interns.

Approach:

- 1. Lectures and demonstrations
- 2. Hands-on training with dummy models.

Assessment:

Review of Performance by the Interns

References Books:

- Mathewson R. J. Fundamentals of Pediatric Dentistry, 3rd Edition.
 Boston: Quintessenec Books, 1995
- 2. Kennedy DB, Roberts JF, Curzon ME, J Kennedy's Pediatric Dentistry, 4th edition, Oxford Wright, 1997
- 3. Tandon S. Textbook of Pedodontics. 2nd Eition. Hydrabad : Paras Publications 2009

DEPARTMENT OF CONSERVATIVE DENTISTRY & ENDODONTICS

Topic: Molar Endodontics (Root Canal Treatment on Extracted molar tooth using hand instruments)

Duration of Course: 15 Hours Maximum

Aim : To provide basic knowledge about molar root canal therapy to aid in clinical practice

Objectives:

By the end of this course all the interns should be able

- 1. To know the root canal anatomy of molar teeth.
- 2. To identify and use endodontic hand instruments and material required for the procedure.
- 3. Perform all the steps involved in Molar Endodontics
- 4. Perform RCT on extracted molar using endodontic hand instruments.

Course Content:

- 1. Basic knowledge on anatomy of molar and root canal system 1 hour
- 2. Lecture and demonstration on Access Opening 2 hours
- 3. Methods of measurement of Working Length 2 hours
- 4. Demonstration of Cleaning and Shaping 2 hours
- 5. Discussion on Irrigation Protocol 2 hours
- 6. Interaction on Master Cone 2 hours
- 7. Methods of Obturation 2 hours
- 8. Techniques of Core Buildup 2 hours

Approach: Discussion and Demonstrations

Assessment and Monitoring:

- 1. Observation using check list
- 2. The Faculty on intern duty will be monitoring the work done by interns.

Reference Books:

- Grossman's Endodontics Practice 12th Edition B. Suresh Chandra V.
 Gopi C. Krishna
- 2. Ingle's Endodontics 6th Edition Ingle, Bakland, Baumgartner.

DEPARTMENT OF ORTHODONTICS AND DENTOFACIAL ORTHOPAEDICS

Topic: General & Clinical Photography

Duration: 15 hours

Aim:-

1. To train to students in clinical dental Photography

Objectives:

By the end of the course at least 80% of the Interns will be able to

- 1. Recall Theoretical, practical, esthetic aspects of photography
- 2. Recall concepts in Medical and Dental photography
- 3. Demonstrate proficiency in Dental photography

Course Content:

1. Applications of Photography for

- i. Documentation and record
- ii. Progress of the case
- iii. Education, Teaching, Presentation
- iv. Publication, Communication, Teledentistry
- v. Marketing

Approach:

Lectures and demonstrations

- 1. Specific lenses
- 2. Standardized views
 - a. Extra-oral
 - b. Intra-oral
 - c. Single tooth
 - d. Pathology

Assessment

3 rounds of Practical assessment

- 1. Extra oral front photograph
- 2. Extra oral lateral photograph
- 3. Extra oral 3/4th photograph
- 4. Intraoral front photograph
- 5. Intraoral right lateral photograph
- 6. Intraoral left lateral photograph
- 7. Intraoral upper occlusal photograph
- 8. Intraoral lower occlusal photograph

Reference Books:

1. Clinical photography in Dentistry – A new perspective – Peter Sheridan

DEPARTMENT OF PERIODONTICS

Topic: Minor Surgical Periodontics

Duration: 41 hours

Objectives:-

At the end of the training the Intern should be able to:

Recall, understand and perform procedure of Gingivectomy, Gingivoplasty, Frenectomy & Frenotomy

Course Content:


- 1. Nonsurgical
- 2. Root Planning
- 3. Treatment
- 4. Local Drug Delivery
- 5. Subgingival irrigation
- 6. Treatment of dentinal
- 7. Hypersensitivity
- 8. Use of Electrocautery Frenotomy
- 9. Frenectomy
- 10. Gingival depigmentation
- 11. Hemostasis
- 12. Use of Laser Frenotomy
- 13. Frenectomy
- 14. Gingival depigmentation

Approach: Lectures and demonstrations

Assessment: Observed assessment

Reference Books:

- 1. Carranza's Clinical Periodontology 13th edition
- 2. Clinical Periodontology and Implant Dentistry volume 1 and volume 2
 - 6th edition
- 3. Decision making in Periodontology 3rd edition
- 4. Periodontal Medicine 2000





Pain Management



Management of Acute Pain

Department of Anaesthesiology and Pain Management Jawaharlal Nehru Medical College

DEPARTMENT OF ANAESTHESIOLOGY

Introduction

Pain is a universal symptom. Acute pain is seen in many clinically injuries and Post Operatively. All healthcare professionals require a thorough understanding of the impact of pain on physiological parameters. They should also know how to manage this multifaceted problem in an effective and safe manner. The course in acute pain management has been developed by the faculty of department of anesthesiology and Pain Medicine of the J N Medical college. The authors of this course are experts in the field of pain management or related disciplines. The course contains standardized, high-quality content for post graduate students of all specialties for better management of Pain.

The objective of this course is to improve the students' knowledge and clinical practice in acute pain and post operative pain management and ensure standardized, high-quality patient care. This course is relevant for all post graduate students who care for patients suffering from acute pain.

Course Outline:

- Equips you with the knowledge to assess and manage acute, pain
- Highly interactive content with case studies, animations, and questions
- Learn how to diagnose and manage pain effectively

Course Content

Module 1: Introducing Pain Management

- Epidemiology and the Burden of Pain
- Definitions and Mechanisms of Pain
- History, Examination, and Assessment of Pain
- Common Medications and Therapies for Pain
- Acute Pain Management

Module 2: Acute Pain

- History, Organization, and Objectives of Acute Pain Teams
- History, Examination, and Simple Uni-dimensional Tools
- Preventative versus Pre-emptive Analgesia
- Post-surgical Pain
- Step I: Administration Techniques, Bolus, PRN (as needed), Infusion
- Step II: Administration Techniques, Intravenous Patient-Controlled Analgesia
- Step III: Administration Techniques Oral, Intramuscular,
 Subcutaneous, Rectal, Sublingual and Inhaled
- USG Demonstration of Nerve Plexus blocks
- Pharmacological treatment and nonpharmacological treatments
- Complementary and alternative medicine therapies

Objectives of the course

- Improve your recognition of unrelieved acute pain amongst patients
- Provide appropriate assessment
- Manage pain effectively
- Ensure patient safety

Target participants

Post Graduate students of Medical and Surgery allied branches

Duration of the course

• 16 hours (3 days)

Day 1

Time	Programme	
9:00am to 9:30am	Pretest	
9:30am to 10:00am	Epidemiology and the Burden of Pain	
10:00am to 11:00am	History, Examination, and Simple Uni-	
	dimensional Tools	
11:00am to 11:15am	Tea break	
11:15am to 12:00pm	History, Examination, and Assessment of Pain	
12:00pm to 1:pm	Common Medications and Therapies for Pain	
1:00pm to 2:00pm	Lunch break	
2:00pm to 4:00pm	Case Scenarios	

Day 2

Time	Programme	
9:00am to 10:00am	Common Medications and Therapies for Pain	
	overview	
10:00am to 10:30am	Post-surgical Pain	
10:30am to 10:45am	Tea break	
10:45am to 12:00pm	Step I: Administration Techniques, Bolus, PRN	
	(as needed), Infusion	
12:00pm to 1:pm	Step II: Administration Techniques,	
	Intravenous Patient-Controlled Analgesia	
1:00pm to 2:00pm	Lunch break	
2:00pm to 4:00pm	USG Demonstration of Nerve Plexus blocks	

Day 3

Time	Programme
9:00am to 9:30am	Recap
9:30am to 10:30pm	Step III: Administration Techniques – Oral,
	Intramuscular, Subcutaneous, Rectal,
	Sublingual and Inhaled
10:30am to 11:30am	Pharmacological treatment and
	nonpharmacological treatments
11:30am to 1:00pm	Complementary and alternative medicine
	therapies, Post Test.

<u>KAHER's</u> SHRI B. M. KANKANAWADI AYURVED MAHAVIDYALAYA SHAHAPUR BELAGAVI

Post Graduate Studies & Research Centre

A Constituent Unit of

KLE ACADEMY OF HIGHER EDUCATION & RESEARCH

_(Re-Accredited "A+" Grade by NAAC (3rd Cycle)











First AYUSH Institution Having NAAC & NABH Accreditation

Brochure of Value Added Courses - 2023

Value Added Course - 2023

- 1. Samsiddha Level III
- 2. Personality Development
- 3. Samsiddha Level IV
- 4. Medical Ethics-UG & PG
- 5. Sadhana(Interns)
- 6. Finance Management
- 7. Samskara
- 8. GCP
- 9. GLP
- 10. IPR
- 11. Medical EducationTechnology
- 12. Medical Marketing & Medical Tourism

Samsiddha Level III

Aim

The course is aimed at triggering interest and preparing mindset in proactive learning among third year BAMS students.

Objectives

- 1. To make the students to be acquainted with third year subjects and learning methods.
- 2. To impart good teaming skills and adopting techniques about third year BAMS subjects.
- 3. To prepare student's mindset to learn the subjects with practical approach.

Personality Development

Aim

- 1. To create awareness amongst the UG and PG Scholars regarding the principles Success
- 2. To Train UG and PG Scholars on developing a stronger inner personality

Samsiddha Level IV

• <u>Aim:</u>

- 1. Acquaint Comprehensive Understanding of Clinical Curricular design and develop propensity to understand the importance knowledge based skillful learning.
- 2. Develop Professional Attitude, High-Quality Communication, Professional & etiquettes in order to acquaint with the IV professional clinical curriculum.
- 3. Develop scientific aptitude and expertise relating to hospital management acquaintance

• Objectives:

- 1. Knowledge based skillful learning is addressed through orientation of the students by Professional & hospital etiquettes.
- 2. Enhancement of the Professional attitudes and communication skills by orienting the
- 3. students through code of conduct professional responsibilities.3.Quality in health care is addressed through Approach towards doctor-centered, patient centered, disease-onented and problem-orientation. Students are onented to hospital administration and documentation of policies.

Medical Ethics-UG & PG

• <u>Aim:</u>

1. Enable the medical professionals to practice sound medical ethics and overcome the conflicts with more competencies.

• Objectives:

- 1. To understand the importance of ethics and professionalism in the practice of medicine To understand the relationship between medical ethics and medical professionalism
- 2. To understand ethical and legal aspects relating to informed consent, decision making and advance directives etc.

Sadhana (Interns)

• Aims:

- 1. To enable the participants to understand concept of clinical skills and effective administration in Healthcare organizations.
- Objectives:
- 1. To enhance clinical skills
- 2. To orient the responsibilities and duties in OPD and IPD.
- 3. To develop diagnostic and management skills of all specialties
- 4. To incorporate the NABH standard in Healthcare organizations

Finance Management

• Aim:

1. Develop Proficiency in students to -Over-viewing and planning of current Financial status with funds management

• Objectives:

- 1. To understand the concept of finance system in Indian society and various ways to increases income sources
- 2. Safe and Risky funds management system
- 3. Planning of Saving and expenditure in term of future saving

Samskara

• Aims and Objectives:

- 1. To make the PG scholars familiar and acclimatize with the college campus.
- 2. To prepare PG scholar well to identify the research area and expertise in quality synopsis
- 3. To the make them they aware of rule and regulations of Instution, Society and University.
- 4. To make them familiar with basics of PG general academic activities.

Good Clinical Practice (GCP)

• Aim & Objectives:

- 1. GCP training aims to ensure that: The rights, safety, and well-being of human subjects are protected Clinical trials are conducted in accordance with approved plans with rigor and integrity
- 2. The responsibilities of investigators, sponsors, monitors in the conduct of clinical trials are well understood. Data derived from clinical trials are reliable.

Good Laboratory Practice (GLP)

• Aim:

- 1. Proficient to Understand and follow the SOP for Drug testing.
- 2. Identification of instruments and equipment. Quality control standards for Ayurveda formulations/ drugs

• Objectives:

- 1. Able to identify laboratory reagents and instruments and equipment's used for analytical testing of Ayurvedic drugs.
- 2. Able to incorporate advance analytical procedure and standardization techniques of different procedures.
- 3. Able to establish a Good laboratory for Ayurvedic pharmaceutics.

Intellectual Property Rights IPR

Aim and Objectives

- 1. To Impart basic knowledge regarding Intellectual property Rights and its outlines.
- 2. To stimulate inventive and creative ideas of their minds and intellect.
- 3. To connect the bridge between Ayurveda and Intellectual property Rights
- 4. To support in filing of Patent and their guidelines of National and International level.

Medical Education Technology

• Aims

1. To create awareness amongst the PG Scholars regarding the principles of Medical education technology.

• Objective.:

- 1. To Train PGs into different Methods of teaching used for Medical Education
- 2. To make future teachers as confident teachers making the process of learning and teaching an enjoyable productive process

Medical Marketing & Medical Tourism

• <u>Aim:</u>

- 1. Able to make efficient and expert in planning & executing the conception, pricing, promotion, distribution of ideas. goods & services to create exchanges that satisfy individual & Organizational goals.
- 2. Able to promote medical tourism.

Objectives:

- 1. Establishing target customers and preparing Marketing budgets and Marketing system.
- 2. Developing a product plan in line with corporate strategy maximizing revenue, profit and customer satisfaction by delivering products on time.
- 3. Creating promotional remedial plans as well as tourist plans for individuals coming from different parts of the world.

Enrollment Form Format

Name:

Branch of Health Sciences:

Name of the College and Address:

I would like to enroll / be informed about course

By Post / E-mail / SMS

Mobile No:

E-Mail ID:

Postal Address

Signature of the participant:

Forwarded by Head of the Institution

Signature and seal



KLE ACADEMY OF HIGHER EDUCATION AND RESEARCH

Belagavi



Reaccredited **'A+'** Grade by NAAC

Placed in category 'A' by MHRD, Govt. of India

Value Added Course on on

Karyakaushalam - Skill Elevation

2022

Organized by



KLE College of Pharmacy,

Belagavi

Ph.0831-2471399, Fax: 0831-2472387 E-mail: principal@klepharm.edu. KLE Society (Karnataka Lingayat Education Society) was started in 1916 by a group of young dedicated teachers and patrons. This Society aims to empower people through education and is well recognized for its quality education and health care services. Today, KLE Society manages around 250+ institutions with more than 1lakh student strength, and 16000+ employees offering world-class education in Healthcare, Pharmacy and paramedical sciences, Engineering, Management, Law and Agriculture. The educational services include School, Pre-University, Graduate and Post Graduate education

KLE Academy of Higher Education and Research is sponsored by KLE Society was established in Belagavi in 2006 to highlight the Society's commitment to healthcare and Science education. KAHER is recognized by University Grants Commission (UGC), reaccredited "A" grade by NAAC and placed in category "A" by MHRD, Govt. of India. KAHER provides internationally accepted education and healthcare practices, with impetus on research. University takes immense pride in its top class faculty. curriculum and well equipped infrastructure. The institutions of Medicine. Dentistry, Physiotherapy, Nursing, Pharmacy and Ayurveda are under the ambit of this university.

KLE College of Pharmacy, Belagavi: is a well-reputed and ranked institution offering all professional courses of pharmacy education. All the courses run by the institution are recognized by Pharmacy Council of India, All India Council for Technical Education and University Grants Commission. The college introduced D.Pharm in 1968, B.Pharm degree course in 1975, Post Graduation in 1988, Doctoral Degree from 2000 and Pharm.D. from 2014. It has been accredited by NBA, New Delhi and has received many prestigious research grants from funding agencies such as AICTE, DST, ICMR, and VGST Govt. of Karnataka etc.

About the course:

Vision:

New age foundational selfdevelopment skills that industry demands for freshmen to face the competitive era.

- Mission:
- To mold students to handle challenges of present contemporary society
- To develop job ready talents with diverse skills
- Motivate students to achieve their goals with corporate grooming
- Eligibility:

Undergraduates and Postgraduates students

Total duration: 30 hours

Learning from the course: Students enrolled in this course will learn principles of interview techniques, basic management and leadership communication skills.

Resource persons:

• Faculty of reputed management and academic institutes

Topics:

- ✓ Developing soft skills and personality
- ✓ Verbal and nonverbal communication
- ✓ Critical thinking and Decision making
- ✓ Guiding for optimistic career (Competitive exams)
- ✓ Self-learning resources
- ✓ Time management
- ✓ Team Building and Coordination
- ✓ Interview techniques and resume building
- ✓ Group discussion etiquettes
- ✓ Be industry ready (Pharmaceutical Industrial Prospects)
- ✓ Mock aptitude test and interviews

Total time proposed: 30 Hrs

Schedule: 24th Dec 2021 to 10th June 2022

Classes: 3hrs per module

Please contact the Program Co-Ordinator for further details:

CHIEF PATRON

Dr. Prabhakar B. Kore,
Hon. Chancellor
KLE Academy of Higher Education and Research
(Deemed to be University)

PATRON

Prof. (Dr.) Vivek A Saoji

Hon. Vice-Chancellor
KLE Academy of Higher Education and Research
(Deemed to be University)

CHIEF CO-ORDINATOR

Dr. Sunil S. Jalalpure Principal,KLE College of Pharmacy, Belagavi


PROGRAM CO-ORDINATOR

Dr. Bhuvaneshwari R Sharannavar

Associate Professor KLE College of Pharmacy Belagavi

Mrs. Nisha Shirkoli

Asst. professor KLE College of Pharmacy Belagavi





Enrollment Form Format

Name:

Branch of Health Sciences:

Name of the College and Address:

I would like to enroll / be informed about course

By Post / E-mail / SMS

Mobile No:

E-Mail ID:

Postal Address

Signature of the participant:

Forwarded by Head of the Institution

Signature and seal



KLE ACADEMY OF HIGHER EDUCATION AND RESEARCH

Belagavi



Reaccredited **'A+'** Grade by NAAC

Placed in category 'A' by MHRD, Govt. of India

Value Added Course on on

Basic Entrepreneurship Skills 2023

Organized by



KLE College of Pharmacy,

Belagavi

Ph.0831-2471399, Fax: 0831-2472387 E-mail: principal@klepharm.edu. KLE Society (Karnataka Lingayat Education Society) was started in 1916 by a group of young dedicated teachers and patrons. This Society aims to empower people through education and is well recognized for its quality education and health care services. Today, KLE Society manages around 293+ institutions with 1.38+ lakh student strength, and 18000+ employees offering world-class education in Healthcare, Pharmacy and paramedical sciences, Engineering, Management, Law and Agriculture. The educational services include School, Pre-University, Graduate and Post Graduate education

KLE Academy of Higher Education and Research is sponsored by KLE Society was established in Belagavi in 2006 to highlight the Society's commitment to healthcare and Science education. KAHER is recognized by University Grants Commission (UGC), reaccredited "A+" grade by NAAC and placed in category "A" by MHRD, Govt. of India. KAHER provides internationally accepted education and healthcare practices, with impetus on research. University takes immense pride in its top class faculty. curriculum and well equipped infrastructure. The institutions of Medicine, Dentistry, Physiotherapy, Nursing, Pharmacy and Ayurveda are under the ambit of this university.

KLE College of Pharmacy, Belagavi: is a well-reputed and ranked institution offering all professional courses of pharmacy education. All the courses run by the institution are recognized by Pharmacy Council of India, All India Council for Technical Education and University Grants Commission. The college introduced D.Pharm in 1968, B.Pharm degree course in 1975, Post Graduation in 1988, Doctoral Degree from 2000 and Pharm.D. from 2014.B.Pharm program has been accredited by NBA(4th Cycle) for a period of 6 years(Up to June2025) It has been accredited by NBA, New Delhi and has received many prestigious research grants from funding agencies such as AICTE, DST, ICMR,VGST Govt. of Karnataka etc.

About the course:

Entrepreneurship can be defined as the activity of setting up a business, taking on financial risks in the hope of profit. Entrepreneurs need to explore various business opportunities from unmet needs of society, think of innovative products and solutions. Entrepreneurs need to have knowledge and skills relevant to leadership, innovations, market research, start-up establishment, intellectual property and idea management, business plan development and control, team-building, networking management and market strategies.

"Basic Entrepreneurship Skills" value added certificate course teach students principles of entrepreneurship, basic management and leadership communication skills. Course aims to improve personal characteristics, interpersonal skills, critical and creative thinking skills and practical business skills which may help students for better performance role as business, financial, management analyst and as franchise owners. This course will help you understand basic of entrepreneurship, how to turn ideas into profit, develop a business plan. Course also aims to impart you the necessary skills and confidence to make your dream a reality.

Learning from the course: Students enrolled in this course will learn principles of entrepreneurship, basic management and leadership communication skills

Resource persons:

- Faculty of reputed management and academic institutes
- Successful entrepreneurs and business people

Topics:

- √ Basic entrepreneurship skills
- √ How to start an enterprise?
- √ Financial opportunities for Entrepreneurs
- ✓ Institutional support for entrepreneurs.
- √ Leadership skills
- √ Key to Successful Entrepreneurship
- √ Marketing strategies
- √ Case studies of successful entrepreneurs

Eligibility:

Students of health science institutes who have genuine interest in Entrepreneurship or Self business, and ideal for those who are interested to start their own business.

Course is designed with 4 modules 5hrs each, Total time proposed: 20 Hrs

Final grading and evaluation

On the basis of formative, summative and continuous mode assessment which includes submission assignment, report and presentation.

Schedule: February-May 2023

Classes: 2 Hrs per week

Please contact the Program Coordinators for

further details:

Chief Patron

Dr. Prabhakar B. Kore, M.P

Hon. Chancellor, KLE University, Belagavi

Patron

Dr. Nitin Gangane
Hon. Vice-Chancellor
KLE Academy of Higher Education and Research
(Deemed to be University)

Chief Coordinator

Prof. (Dr.) Sunil S Jalalpure Principal,

KLE College of Pharmacy, Belagavi

Program Coordinators

Prof. (Dr.) Dr M S Palled,

Department of Pharmaceutical chemistry KLE College of Pharmacy, Belagavi E-mail: mspalled@klepharm.edu
Mobile: 9448634244

Dr. D.Nithyananda Sastry.

Department of Pharmacognosy KLE College of Pharmacy, Belagavi E-mail: dnsastry@yahoo.com

Mobile: 9342250794

Eligibility: Pharmacy (B. Pharm V to VIII Semester)

Duration: 45 hrs

Theory : 25 hrs

Practical: 20 hrs

Course Description : The course is designed to:

- Identify importance of Nutrition in health & wellness of different age groups.
- Know the therapeutic diet for patients suffering for various disease conditions.
- Understand the national programs related to Nutrition - Yoga - Immune system - Pharmacist.



Contact Details:

Principal, KLE College of Pharmacy Vidyanagar, Hubballi-580031.

Phone: 0836-2373174

Email: principal.klescoph@gmail.com



KLE COLLEGE OF PHARMACY HUBBALLI



A Constituent Unit of KLE Academy of Higher Education and Research, Belagavi.

Value added Course

YOGA & NUTRITION





KLE COLLEGE OF PHARMACY, HUBBALLI

Yoga & Nutrition

Eligibility : Pharmacy (B. Pharm V to VIII-Semester)

Theory : 25 hrs

Practicals : 20 hrs

Course Description

The course is designed to assist the students to acquire basic knowledge and understanding of the principles of Nutrition, Dietetics & Yoga and apply this knowledge into practice.

Need / Purpose:

Competencies

- Identify the importance of nutrition in health and wellness.
- Explain the principles and practices of Nutrition and dietetics.
- Identify nutritional needs of different age groups and plan a balanced diet for them.
- Plan therapeutic diet for patients suffering from various disease conditions.
- Prepare meals using different methods and cookery rules.
- Understand the National Programmes of Nutrition & Yoga and Role of Pharmacist.
- Boost the immune system and energy levels

Detailed Content:

Unit No.	Hours	Learning Outcomes	Content
Nutrition	1		
I	03	Define nutrition and its relationship to Health	Introduction to Nutrition Concepts Definition of Nutrition & Health Malnutrition – Under Nutrition & Over Nutrition Role of Nutrition in maintaining health Factors affecting food and nutrition Nutrients Classification Macro & Micronutrients Organic & Inorganic Energy Yielding & Non-Energy Yielding Food Classification – Food groups Origin



II	03		Balanced diet
100			 Definition, principles, steps Food guides - Basic Four Food Groups RDA - Definition, limitations, uses Food Exchange System Calculation of nutritive value of foods Dietary fibre
III	05	Describe and plan	Nutrition across life cycle
		balanced diet for different age groups, pregnancy, lactation and Sports	 Meal planning/Menu planning – Definition, principles, steps Infant and Young Child Feeding (IYCF) guidelines – breast feeding, infant foods Diet plan for different age groups – Children, adolescents and elderly Diet in pregnancy – nutritional requirements, balanced diet plan and diet for anemic pregnant women Nutrition in lactation – nutritional requirements, diet for lactating mothers Sports Diet
IV	05	Classify and	Nutritional deficiency disorders
		describe the common nutritional deficiency disorders	 Protein energy malnutrition Childhood obesity Vitamin deficiency disorders Mineral deficiency diseases
and Imi		Principles of diets	The second of Olivia 1 4 to
		in various diseases	Therapeutic / Clinical diets Definition, Objectives, Principles Modifications – Consistency, Nutrients, Feeding techniques. Diet in Diseases – Obesity, Diabetes Mellitus, CVD, Underweight, Renal diseases, Hepatic disorders Constipation, Diarrhea, Pre and Post-operative period
v	02	Describe the rules	Cookery rules & preservation of
		and preservation of nutrients	Nutrients Cooking - Methods, Advantages and Disadvantages Preservation of nutrients and prevent loss of nutrients during preparation Safe food handling and Storage of foods Food preservation, Food additives and food adulteration. Prevention of Food Adulteration Act (PFA) and Food standards Food Safety: Definition, Food safety considerations & measures
			 Definition, Food safety considerations & measures Food safety regulatory measures in India – Relevant Acts



VI	02	Describe nutritional Programs in India	National Nutritional Programmes and Role of Pharmacist.	
VII	01	Define Yoga and its relationship to Health	Introduction to Yoga: Definition and evolution of yoga, and different schools of yoga.	
VIII	01	Practice of Ashtanga Yoga rejuvenates body, maks it stronger, toned, more flexible and controlled.	Ashtanga Yoga: Yama, Niyama, Asana, Prathyahara, Pranayama, Dharana, Dhyana, Samadhi	
IX	01	Understand Panchakoshas and their functions	Pancha Kosha Theory:	
Х	01	Understand Do's and Dont's during yoga practice.	Precautions during Yoga Practice: Do's and Dont's during yoga practice. During state of exhaustion, illness, in a hurry or in an acute stress conditions. Women - asanas during their menses. Yoga & food timings.	
XI	01	Keep controlled mind, body and soul. Improve cognitive skills, such as learning and memory.	Necessity of Yoga Practice in present day: Changes in lifestyle through yoga. Impact of Food and Yoga on Mental Health: Concentration, Ability, Attention.	
Practi	icals		Total: 20 Hours	
I	01	Prayer and Loosening E Loosening of		
II	02	Surya Namaskara: • 12 steps of Surya Namaskar practice combination of 8 asanas.		
III	02	Padahastasana, Trikonasana, Ardha Chakrasana, Ardhakati Chakrasana:		
IV	02	Vrukshasana, Vajrasana, Ustrasana, Shashankasana:		
V	02	Paschimottasana, Gomukhasana, Vakrasana		
VI	02	Bhujangasana, Dhanurasana, Halasana		



VII	01	Noukasana, Pavana Muktasana, SRT
		 In Practicals 3,4,5,6,7 the following postures are to be included: Asanas combined with sitting, standing, supine and prone postures. Procedure of doing asanas. Indication, contraindications, and benefits of asanas mentioned in practicals 3,4,5,6,7.
VIII	01	Dhyana, DRT: Meditation, Deep relaxation techniques.
IX	01	Pranayama:
Х	01	Yoga Games and Feed Back: • Applications of Games in Maintaining the harmony between mind & body and personality development, etc.
XI	01	 Diet plan for different age groups – Children, adolescents and elderly
XII	01	Diet in pregnancy – nutritional requirements.
XIII	01	Balanced diet plan and diet for anemic pregnant women
XIV	01	 Nutrition in lactation – nutritional requirements, diet for lactating mothers
XV	01	Sports Diet

Explanation:

- The career as a nutritionist is less regulated. Nutritionists focus on the relationship between food and health and teach about the nutritional value of food, necessary to maintain a healthy lifestyle.
- This Value added course will provide the applications of Yoga and Nutrition in various aspects andgive students a chance to apply their knowledge in sports nutrition, clinical nutrition and other health fields.
- o Practicing yoga regularly is associated with better eating and physical activity habits.
- Yoga and stretching-strengthening exercises are effective in improving balance (as well as strength and flexibility)
- o Studies of yoga for low-back pain and neck pain have had promising results

References:

- Diet and Nutrition & Health, Talikoti, P., Puri, A. & Gupta, R. Printwell, Jaipur, 1988
- Education Values Singh, M.S., Adhyayan Publishers & Distributors, New Delhi, 2007
- Eighty four Asanas in Yoga, Buhnemann, Gudaum D.K. Printworld Pvt. Ltd., New Delhi, 2007



Remarks of External Members:

- Food is a basic necessity of life, it helps us to stay healthy and be active. Unhealthy food habits like starving, improper diet, overeating, not consuming sufficient amount of water, irregular food timings these all will lead to risk of developing various health problems like diabetes, blood pressure, heart disease, obesity etc.
- Yoga has helped people with chronic diseases to manage their symptoms and improve their quality of life
- The present course on Yoga & Nutrition is must for every Indian to have the proper healthy lifestyle.
- Exploring the students to this value added course will make them to think in a new direction.

Resource Persons:

- 1. Dr Basalinganagouda L. Patil,
 - Associate Professor & H.O.D.
 - Dept. of Swastavritta,
 - Sanjeevini Ayurveda Medical College and Hospital
 - Gokul Road, Hubballi
 - Mobile number: 9986230820
- 2. Mr. Somashekharayya Kalmath
 - Associate Professor,
 - Dept. of Nutrition & Dietetics
 - KLES Institute of nursing Sciences
 - Vidyanagar, Hubballi
 - Mobile: 9886359310
- 3. Dr. Sunil Gokhale
 - Dept. of Community Medicine KIMS,
 - Vidyanagar, Hubballi
 - Mobile: 9844490250
- Facility
- Yoga hall and labs
- Number of Seats/Intake:
- 50

Duration

45 hrs.

Fees

Rs.500=00







KLE COLLEGE OF PHARMACY BENGALURU

A CONSTITUENT UNIT OF KLE ACADEMY OF HIGHER EDUCATION & RESEARCH, BELAGAVI







VALUE ADDED COURSE IN

AROMATHERAPY

VALUE ADDED COURSE IN AROMATHERAPY

KLE COLLEGE OF PHARMACY, BENGALURU

(A Constituent College of, KLE Academy of Higher Education and Research)

Course Name: Aromatherapy

Aromatherapy helps one to get peaceful mind along with peaceful attitude. Many of the ailments are naturally healed or treated by aromatherapy. Bring the change in routine with a new learning and applying the same to heal the various parts of a body and mind professionally. Get into the celestial world of essential oils and Nature's wonder. Join Certificate course in aromatherapy course and training.

KLE College of Pharmacy, Bengaluru, offers the Certificate course in Aromatherapy, empowering the candidates with all necessary theoretical and practical knowledge of the course content.

Objectives:

- ✓ Provide a basic understanding of how to use essential oils safely for health and wellness.
- ✓ Understand essential oil dilution rates.
- ✓ Learn basic methods of extraction and identification of essential oils.
- ✓ To know the properties of essential oils and its adulterants.
- ✓ Gain knowledge of formulating natural aroma products
- ✓ Become aware of precautions and contraindications before applying an aromatherapy treatment.

Course outcome:

- > You can become your personal guide to alternative healing.
- > You'll learn about the methods of extracting essential oils and their uses.
- > You can become entrepreneur.
- ➤ The various carrier oils and their benefits when mixed, and be guided through creating your own blends.
- > Aromatherapy can either supplement another healing art, such as massage or reflexology, or can be practiced on its own.
- > Aromatherapy careers are recognized as an excellent natural healing method to promote wellness and enhance mood through fragrant substances.
- > Many also utilize their aromatherapy education as an added component to enhance an existing natural or allopathic health care practice. Often, trained aromatherapists successfully incorporate their newly gained knowledge in their current professional health care practice.

Eligibility	Duration	Programme Convener	Programme coordinator
B.Pharm (During 4 th yr) /	3 months	Dr. Rajamma.A.J	Dr. Raman Dang
Pharm D.(After 3 rd yr)		Principal	Principal, KLECOP.
B.Sc, BSc Horti.		Professor & HOD,	Dr. Rajamma AJ
		KLECOP,	Professor & HOD,
		Bengaluru	KLECOP, Bengaluru

Here are a few potential aromatherapy career opportunities:

- Aromatherapeutic counsellor
- Entrepreneur
- Essential oil store manager
- Essential oil production manufacturer
- Custom aromatherapy blender or formulator
- Community holistic health clinic participator
- Aromatherapy consulting business entrepreneur
- Essential oils retailer
- Aromatherapy writer and book author
- Aromatherapy tutor

Course content:

- 1. The History of Aromatherapy
- 2. Introduction to Essential Oils and Aromatherapy
- 3. Specific essential oil blending techniques used by herbalists and aromatherapists
- 4. Basic skills and techniques for incorporating essential oils into your daily routine
- 5. In depth understanding of properties essential oils and their healing properties
- 6. Instruction on creating your own essential oil blends with free blend recipes (Formulation)

Module	Contents	hrs
MODULE 1	Introduction to aromatherapy	1
Theory		
	Discovering aromatherapy	1
	Aroma therapy-past, present and future	1
MODULE 2 Theory	Exploring essential oils &how essential oils are produced	1
	The therapeutic properties of important 20+essential oils	1
MODULE 3 Practicals	Hydrosols and preparation of hydrosols	2
	Best ways to use hydrosols	2
MODULE 4 Theory	Exploring carrier (base) Oils	1
	The basics about vegetable fixed oils using as carrier	1
	Criteria's to select carrier oil	1
MODULE 5 Theory	Toxicity and safety of essential oils	1
	Approaches for safe use of essential oil	1
MODULE 6 Practiclas	Blending and creating essential oil combination for summertime	2
	Blending and creating essential oil combination for wintertime	2
	Blending and creating favourite essential oils that is right one for you	2
MODULE 7 Practiclas	Blending and creating a hand cleanser	2
	Blending and creating a body massage oil	2
	Essential oil combination for children body massage	2
MODULE 8 Practiclas	Diffusing essential oils, how to make a personal inhaler	2
	Aromatherapy for depression and anxiety	2
MODULE 9 Practiclas	Essential oil for Hair therapy	2
	Aromatherapy for hair fall prevention	2
MODULE 10 Practiclas	Essential oil for skin therapy	2
	Aromatherapy for skin health	2
	Formulations of your choice	4
******Note	Theory in week days Practicals on Saturday	
	1 racticals on Saturday	

(Formulation of your choice)

Some of the products are listed below for different types of skin are

Cleanser

Toner

Moisturiser

Lotion

Fairness cream

Anti-wrinkle cream

Face packs

Face scrubs

Sun protection lotion

Cleansing oils and Gel

Exfoliating Creams

Treatment for wrinkles

Anti-aging

Pigmentation

Scars

Under-eye dark circles

Facial oils

Lip care - Lip Balm/Lip Gloss/Sun protection

Hand and Foot treatment- Lemon/Butter/Cuticle cream

Foot cream- Rose water/Chamomile and Lavender water/Deodrants/MulthaniMitti (Clay) Kasturi Arshna/Shea Butter

Aromatic hair treatments:

Scalp treatment oil

Lice treatment oil

Anti-Dandruff oil

Preventing Hair Fall oil

For Grey Hair

Shampoo for normal hair

Anti-Dandruff Shampoo

Aromatic Mehndi

Aromatic Shikekai (Soap Nut Powder)

Aromatic HealthCare Treatments are available for:

Headache

Sinusitis

Migraine

Feet cracks

Hair Rinse

Constipation

Oral Hygiene

Eczema

Arthritis/Rheumatism/Muscle Pain Menstrual problems General allergies and Health Disorders

Aromatherapy helps maintain emotional balance. Mental Health Care Treatments are available for: Stress

Tension
Depression
Anxiety



KLE ACADEMY OF HIGHER EDUCATION & RESEARCH

Accredited "A" Grade by NAAC (2nd Cycle) & Placed in Category "A" by MHRD (Gol)

INSTITUTE OF PHYSIOTHERAPY BELAGAVI - KARNATAKA





Value Added Course on COMMUNICATION SKILLS



Value Added Course on Communication Skills

PREAMBLE

Communication skills is a training program for individuals to develop their interpersonal skills and build rapport with others in the community. It covers effective communication strategies to enhance understanding all forms of communication with others.

OBJECTIVE

To communicate and pass the information to others, accept the messages from others and get the work done by understanding the communication aptly

DURATION: 2 days (16 hours)

MEDIUM OF INSTRUCTION: English

FREQUENCY: Twice a Year

No. of Seats: 100

CONTENT

- → Definition of Communication Skills
- → Modes of Communication
- → Types of Communication
- → Code and Content of Communication Skills
- → Stimulus and response of Communication Skills
- → Effective Public Speaking
- → Ethics in Communication
- → Assessment of Communication Skills



KLE ACADEMY OF HIGHER EDUCATION & RESEARCH

Accredited "A" Grade by NAAC (2nd Cycle) & Placed in Category "A" by MHRD (Gol)

INSTITUTE OF PHYSIOTHERAPY BELAGAVI - KARNATAKA





Value Added Course on Stress Management



Value Added Course on Stress Management

PREAMBLE

Stress in day-today life is a common concern and has implications on quality of life and health parameters. Difficulty/inability to manage work life matters causes stress in students. Identification and managing stress early will benefit the mental and physical health of students. Hence, this course has been planned/designed to help students identify and manage stress during their academic life and in turn apply the same in later life

OBJECTIVE

- → To understand the nature and impact of stress on health and behavior.
- → To identify signs of stress.
- → To understand the impact of stress on physical and mental health.
- → To understand and practice different methods to minimize and overcome the effects of stress.
- → Apply these methods in life situations.

DURATION: 2 days (16 hours)

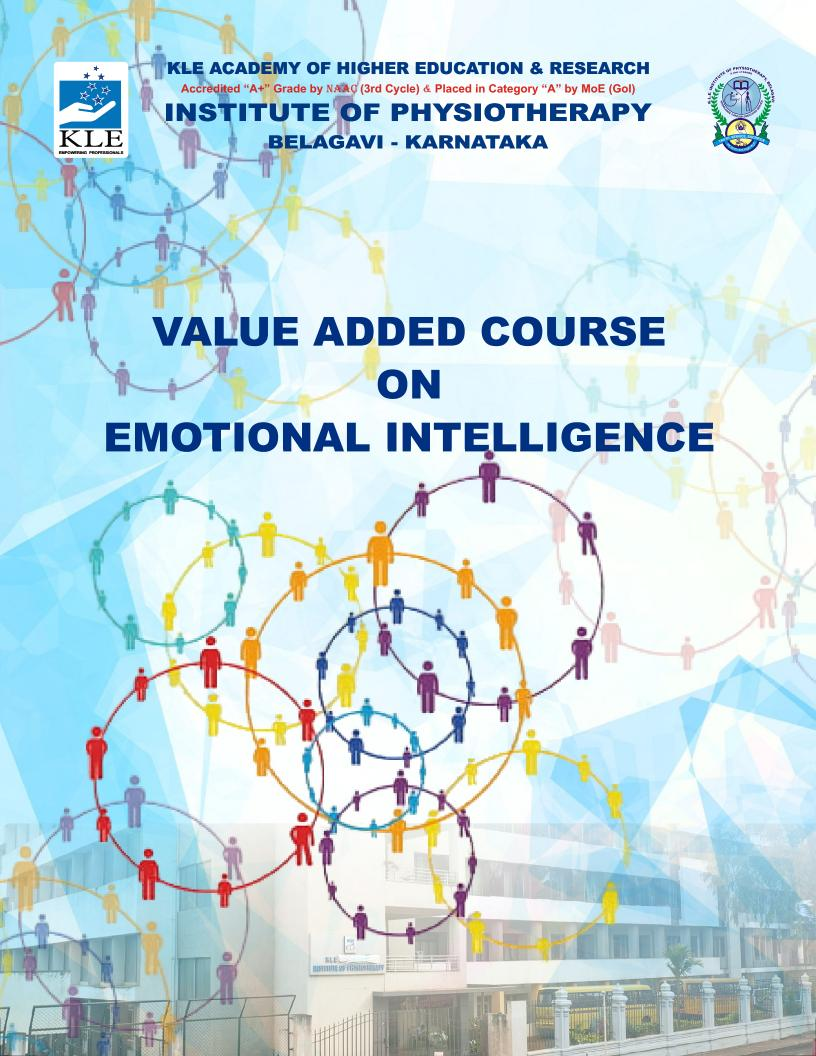
MEDIUM OF INSTRUCTION: English

FREQUENCY: Twice a Year

No. of Seats: 100

CONTENT

- → Definition and types of stress
- → Stress assessment
- → Stress management
- → Anger management





Value Added Course on Emotional Intelligence

PREAMBLE

→ Emotional intelligence (EQ) describes ability, capacity, skill or self-perceived ability to identify, assess, and manage the emotions of one's self, of others and of groups. emotional intelligence varies from one person to another. While some people are gifted by birth in the way they understand and deal with people, others may need help to build their emotional skills. A high EQ helps you to build relationships, reduce team stress, defuse conflict and improve job satisfaction.

OBJECTIVE

- To define and explain the value of emotional and social intelligence for professional success
- ❖ To assess your current emotional and social intelligence skills
- To evaluate your strengths and weaknesses to build self-awareness
- To identify areas of growth in self-management and be able to implement strategies of self-regulation
- ❖ To compare and contrast between empathy and sympathy.
- ❖ To implement strategies to help build relationships and connections at work

DURATION: 15 hours

MEDIUM OF INSTRUCTION: English

FREQUENCY: Once a year

No. of Seats: 50

CONTENT

- → Introduction to Emotional Intelligence
- → Self Awareness
- → Self-Management
- → Social Awareness and Empathy
- → Relationship Management



KLE ACADEMY OF HIGHER EDUCATION & RESEARCH

Accredited "A+" Grade by NAAC (3rd Cycle) & Placed in Category "A" by MoE (Gol)

INSTITUTE OF PHYSIOTHERAPY BELAGAVI - KARNATAKA



VALUE ADDED COURSE ON ENTREPRENEURSHIP





Value Added Course on Entrepreneurship

PREAMBLE

→ Entrepreneurship plays an influential role in the economic growth and development of the country. As the world economy is changing so is the dynamism of the business world. The aim of this course is to instill and kindle the spirit of Entrepreneurship amongst students. The idea of this course is to create "job providers rather than job seekers".

OBJECTIVE

- ❖ To develop Entrepreneurial mindset among students and to enable students to appreciate the dynamic changes happening in the economy.
- ❖ To acquaint the students about the role of Entrepreneurship in the growth and economic development of the nation and types of Entrepreneurship
- ❖ To promote Entrepreneurship as life-skills to improve quality of life, skills of creation and management of entrepreneurial pursuits.

DURATION: 15 hours

MEDIUM OF INSTRUCTION: English

FREQUENCY: Once a year

No. of Seats: 50

CONTENT

- → Introduction to Entrepreneurship
- → Concept and Functions
- → Types of Entrepreneurs
- → Factors influencing entrepreneurship
- → Organization Forms
- → Idea generation



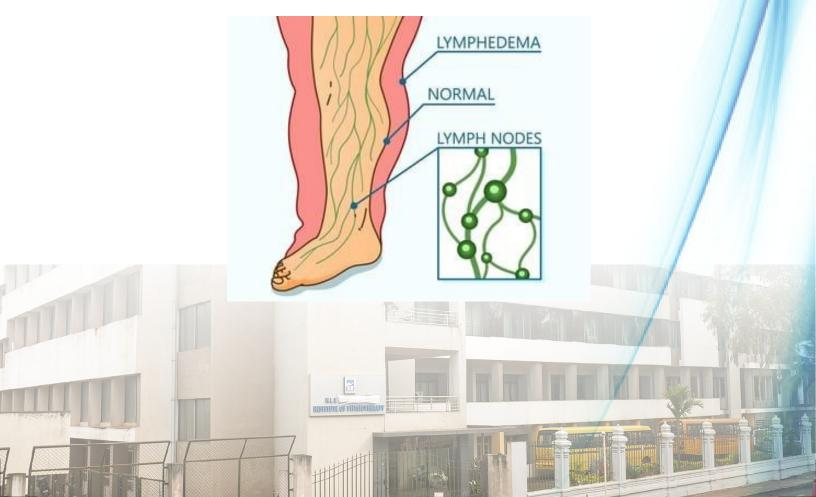
KLE ACADEMY OF HIGHER EDUCATION & RESEARCH

Accredited "A+" Grade by NAAC (3rd Cycle) & Placed in Category "A" by MoE (Gol)

INSTITUTE OF PHYSIOTHERAPY BELAGAVI - KARNATAKA



VALUE ADDED COURSE ON INTRODUCTION TO LYMPHEDEMA MANAGEMENT



VALUE ADDED COURSE ON



PREAMBLE

→ Lymphedema is a common complication in medical conditions like cancer which is preventable in the early stages. Therefore this value added course will add on to the basic knowledge of prevention and treatment of lymphedema with exercises and bandaging

OBJECTIVE

- Identify the components of the lymphatic system and its function.
- ❖ Identify indications and contraindications for Manual Lymph Drainage (MLD) and Complete Decongestive Therapy (CDT).
- ❖ Able to perform MLD sequences and apply compression bandaging for patients with upper and lower extremity lymphedema

DURATION: 15 hours

MEDIUM OF INSTRUCTION: English

TARGET AUDIENCE: BPT Interns

FREQUENCY: Once a year

No. of Seats: 20 Physiotherapy Interns

CONTENT

- → Anatomy, physiology and pathology of the lymphatic system.
- → Introduction to Lymphedema.
- → Comprehensive Lymphedema assessment.
- → Remedial exercises and skin care.
- → Multilayer bandaging techniques.
- → Principles and application of manual lymphatic drainage.
- → Home maintenance program.



KLE ACADEMY OF HIGHER EDUCATION & RESEARCH

Accredited "A+" Grade by NAAC (3rd Cycle) & Placed in Category "A" by MoE (Gol)

INSTITUTE OF PHYSIOTHERAPY BELAGAVI - KARNATAKA



VALUE ADDED COURSE ON PRE PLACEMENT TRAINING



VALUE ADDED COURSE ON

PRE PLACEMENT TRAINING

PREAMBLE

- → The corporate world, as we all know is quite challenging and rewarding the same amount. In order to meet this exceptional demand one has to ensure no stone is left un-turned in supersizing oneself.
- → This "Pre placement Training" Program specially designed to ensure our students are well equipped with knowledge and skill require to step outside in a competitive world

OBJECTIVE

- ❖ To bridge the gap that currently exists between the industry & fresh professionals.
- To build the logical and reasoning knowledge.
- ❖ Ability to handle pressure and stress during selection process.
- To have a professional profile.

DURATION: 15 hours

MEDIUM OF INSTRUCTION: English

TARGET AUDIENCE: BPT Interns and Post Graduates

MODE AND FREQUENCY: Hybrid Mode and once a year

No. of Seats: All interns and PGs admited for the academic year

CONTENT

- → Introduction To The Program
- → Personal And Professional Goal Setting
- → Aptitude Training-1
- → Logical Training -1, Aptitude Training II
- → Tips And Tricks To Build A Professional Profile
- → Interview Skills
- → Mock Interview



KLE ACADEMY OF HIGHER EDUCATION & RESEARCH

Accredited "A" Grade by NAAC (2nd Cycle) & Placed in Category "A" by MHRD (Gol)

INSTITUTE OF PHYSIOTHERAPY BELAGAVI - KARNATAKA





Value Added Course on Life Skills Training

Value Added Course on Life Skills Training

PREAMBLE

Life skills are abilities for adaptive and positive behavior that enables humans to deal effectively with demands and challenges of life. WHO has identified 10 skills that are essential for an individual to live a productive and satisfying life. These are problem solving, critical thinking, empathy, managing/ coping with stress and emotions, communication skills, interpersonal; relationship skills, decision making, self-awareness. These are most essential for today's youth who face various challenges in everyday life due to societal pressure and self-confidence issues.

OBJECTIVE

- → To understand different life skills and their importance
- → To understand and apply these skills and improve quality of life

DURATION: 2 days (16 hours)

MEDIUM OF INSTRUCTION: English

FREQUENCY: Twice a Year

No. of Seats: 100

CONTENT

- → What are life skills? Why are they needed?
- → Activities to understand various life skills
- → How to apply/ use life skills in everyday life?



KLE ACADEMY OF HIGHER EDUCATION & RESEARCH

Accredited "A" Grade by NAAC (2nd Cycle) & Placed in Category "A" by MHRD (Gol)

INSTITUTE OF PHYSIOTHERAPY BELAGAVI - KARNATAKA



Value Added Course on Interpersonal Relationship



Value Added Course on Interpersonal Relationship



PREAMBLE

- → Interpersonal Relationship is an important component in managing relationship between any 2 persons
- → Good relation between 2 persons improves output and avoids conflicts
- → Interpersonal relationship requires effort to nurture & maintain to ensure smooth functioning in day to day life
- → Interpersonal relationship helps to improve all aspects of life

This course is designed to imbibe good Interpersonal relationship in order to achieve high level of performance and output.

OBJECTIVE

To learn the concept of Interpersonal relationship for improving personal, social and behavioral aspects of individual

DURATION: 2 days (16 hours)

MEDIUM OF INSTRUCTION: English

FREQUENCY: Twice a Year

No. of Seats: 100

CONTENT

- → Definition of Interpersonal relationship
- → Behavior, attitude, ego
- → Rapport
- → Transactional activity
- → Language
- **→** Evaluation



KAHER INSTITUTE OF NURSING SCIENCES



A Constituent of unit of

KLE Academy of Higher Education & Research (Deemed-to-be-University) Accredited 'A' Grade by NAAC (2nd Cycle) Placed in Category 'A' by MHRD (Gol)

NEHRU NAGAR, BELAGAVI- 590010, KARNATAKA, INDIA Office: 091-831-2472303, Fax: 091-831-2475103, Email: principalnursingbgm@yahoo.com Website:

http:/klenursingbgm.edu.in Recognized by: Indian Nursing Council (New Delhi- Karnataka Nursing Council (Bengaluru, Karnataka)





PAIN MANAGEMENT

DEPARTMENT OF MEDICAL SURGICAL

NURSING

Name of the Course : "PAIN MANAGEMENT"

Aim of the Course : To enhance knowledge about the

phenomenon of pain, pain alleviation by means of drugs and other methods and providing practice in pain measurement

and documentation.

Objectives of the Course

❖ Prepares students for advanced practice roles as clinical experts.

- Apply theoretical, patho physiological and pharmacological principles and evidence base in implementing therapies /interventions in pain management.
- ❖ Students will be able to explain the origin of pain and different mechanism of pain treatments.
- ❖ Identify, analyze and assess causes of pain and evaluate the patients nursing needs in and its treatment.
- Carry out nursing interventions independently and in cross professional co-operation to mitigate pain in the patient and document nursing interventions.


Duration of course : 3 months

Course Fees: Free for KAHER students

Class Schedule: Every Saturday from 2pm to 5pm

Eligibility : The course is open for all undergraduates

Medium of Instruction: English Intake Capability : 100



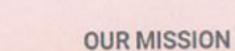


a sphere.aastrika.org/public/home










Transforming birthing experience of millions



Latest

This is where you'll see which topics are in news right now.



Value added course on Psychosocial Rehabilitation

The main focus of rehabilitation is on: 1. Achieving as full a physical and



Session 1 - NSSK (Navjaat Shishu Suraksha Karyakram)

NSSK known as Navjaat Shishu Surakasha Karyakram is a training module childbirth is stated as a human right and



Continuous Support During Childbirth

.

Continuous support for women during



Basics of Breastfeeding Course

Audience: Healthcare workers and parents Approximate Time: 1.5 hours Type of



Point c Online Point of

Learnin



About Us

An initiative of

A Collaboration with

Endorsing



KLE ACADEMY OF HIGHER EDUCATION & RESEARCH INSTITUTE OF NURSING SCIENCES





VALUE ADDED COURSE

DIABETIC CARE NURSING

Nursing staff have an important role and clear responsibilities when treating patients with diabetes or who are having tests to diagnose diabetes. This role and associated responsibilities will be specified in local workplace guidance and policies and by each member of the nursing team's level of competence.

Course Objectives:

- Understand the concepts of Diabetic care nursing.
- To understand the effective treatment to normalize blood glucose and decrease complications.
- To stress the importance of complying with the prescribed treatment program.

COURSE OUTLINE

nysiology	2 hour 5 hours 5 hours 5 hours	Lecture cum Discussion Presentations
, ,,	5 hours	2. Presentations
es e e e e e e e e e e e e e e e e e e		2. Presentations
	5 hours	
		3. Assignment Submission
ons &	3 hours	4. Role plays
	10 hours	
Total	30 hours	
		10 hours

Duration: 30 Hours

Class Schedule: Every Saturday (3pm to 5 pm)

Intake: 30 per batch

Course Coordinator:

Mr. Sanjeev Badli Senior Tutor KAHER, INS, Belagavi **Contact Details:**

Office: 0831-2472303

Mail: principalnursingbgm@yahoo.com

Name of the course: National Guidelines on Infant & Young Child Feeding

Aim of the course: To provide knowledge and skills for feeding of Infant and Young children.

Objectives of the course:

1. Enhance optimal IYCF in other exceptionally

2. Contribute to the prevention and reduction of childhood and maternal malnutrition

3. Promote, protect and support exclusive breastfeeding.

Duration: 30 hours

Periodicity of course: February, March and April Month of every year

Course fees: Free

Class schedule: Every Tuesday, Thursday and Saturday from 5pm to 6pm

Eligibility: The course is for all Bsc III Year (UG students)

Medium of instruction: English

Intake capacity: 100 per batch, 80% attendance to get Certificate

Contact Details of Course Coordinator:

Mr. Umesh Nandgaon
Asst. Professor
Department of Child Health Nursing
KAHER Institute of Nursing Sciences
Nehru Nagar, Belagavi - 590010, Karnataka State
Email: klechn2020@gmail.com Phone No.: 9886219851

Department of Child Health Nursing
KAHER Institute of Nursing Sciences Belagavi



KLE ACADEMY OF HIGHER EDUCATION & RESEARCH

Accredited 'A' Grade by NAAC (2nd Cycle)

Placed in Category 'A' by MHRD (Gol)




INSTITUTE OF NURSING SCIENCES BELAGAVI

Department of Child Health Nursing

VALUE ADDED COURSE ON

"NATIONAL GUIDELINES ON INFANT & YOUNG CHILD FEEDING"



Introduction to the Course:

Malnutrition undermines individual wellbeing, reduces national productivity, and is the result of direct and underlying causes in a variety of sectors, which are in turn dependent on wider economic, social and political factors. Infant and young child feeding (IYCF) programming is an intervention which can have a significant impact on reducing mortality and morbidity in young children of under nutrition and other related diseases. In fact, broad coverage of breastfeeding and complementary feeding interventions can reduce about 20% of deaths in young children. After focusing predominately on the management of acute malnutrition the nutrition strategies and plans highlighted the necessity and value of shifting the focus and/or parallel focus to more preventative programming and especially to IYCF.

The overall goal of the strategy is to improve through optimal feeding; the nutritional status, growth and development, health, and thus the survival of infants and young children.

Department of Child Health Nursing KAHER Institute of Nursing Sciences Belagavi

Time Table for Value Added Course

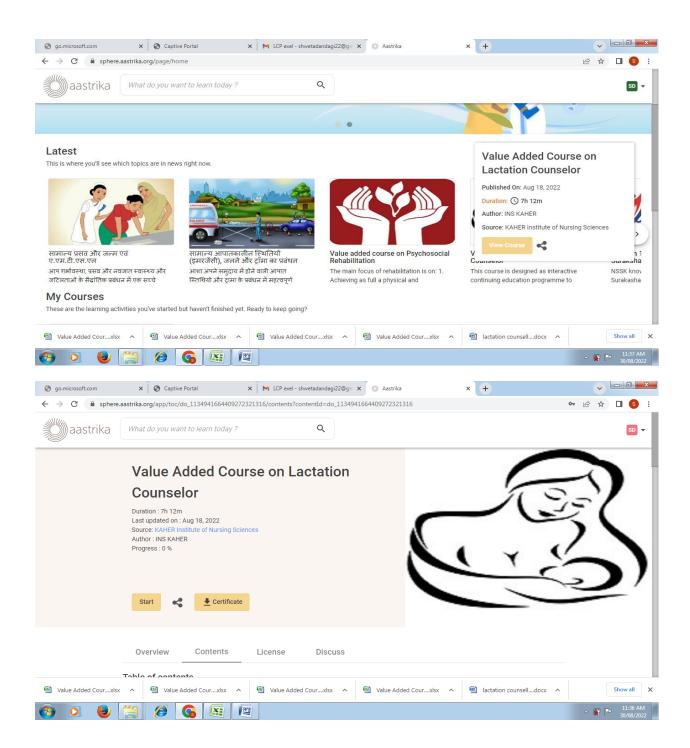
From February 2022 to April 2022

Name of th Teacher	ie	Date/Month	Tuesday	Thursday	Saturday
Mrs. Vaishali (Unit I & V		1,3,8 & 10 Feb	5-6	5-6	
Mr. Mahalin (Unit II)	g M	15 & 17 Feb	5-6	5-6	
Mr. Umesh (Unit II)	N	3, 8 & 10 March	5-6	5-6	Feb 22, 24 &
Mrs. Priyank (Unit III)		15, 22 & 24 March	5-6	5-6	19,21 April
Mr. Gavi Salin (Unit IV)		5, 7 & 12 April	5-6	5-6	

Future Prospects:

This value added course can be taken in addition to the current degree especially for UG (B.Sc. Nursing III year) students. Such a short course helps to update student's knowledge and skills. This course is a great way to fill the gaps in knowledge and give competitive edge.

Value Added Course on Lactation Counselor ON ASTRIKA





INSTITUTE OF NURSING SCIENCES

A Constituent Unit of KLE Academy of Higher Education and Research (Deemed-to-be-University)



Accredited 'A' Grade by NAAC (2nd Cycle) Placed in Category 'A' by MHRD (Gol) NEHRU NAGAR, BELAGAVI - 590010, KARNATAKA, INDIA

Office: 091-831-2472303. Fax: 091-831-2475103. Email: principalnursingbgm/a yahoo.com

Website: http://klenursingbgm.edu.in

Recognized by: Indian Nursing Council (New Delhi) - Karnataka Nursing Council (Bengaluru, Karnataka)

Date: - 27/06/2022

Report on Value added course "Respectful Maternity Care".

Value added course on "Respectful Maternity Care" was offered by Department of OBG Nursing, KAHER Institute of Nursing Sciences, Belagavi on Aastrika Sphere online learning platform.

This module will enable students to be a part of the voice that advocates for women's rights during childbirth and learn how to provide compassionate care to the mother during childbirth which is the most vulnerable at the same time most joyous phase of her life.

The course is open for faculty and students of final year M.Sc. B.Sc. and GNM students. The theory was taught by using the module online and practical was taught during their clinical postings. The duration of the course is 30 hours. (7h 20m online module, 2h 30m videos and 20 hours Practical). The students have to complete the theory part before their postings to the clinical area. The evaluation and final grading were assigned to students based on their response to the questions after each module at Aastrika platform. An e-certificate will get generated after their successful course completion. Total 92 BSc students were benefited by the course. From KAHER Institute of Nursing Sciences, Belagavi.



INSTITUTE OF NURSING SCIENCES

A Constituent Unit of KLE Academy of Higher Education and Research (Deemed-to-be-University)



Accredited 'A' Grade by NAAC (2nd Cycle) Placed in Category 'A' by MHRD (Gol) NEHRU NAGAR, BELAGAVI - 590010, KARNATAKA, INDIA

Office: 091-831-2472303. Fax: 091-831-2475103. Email: principalnursingbgm(a yahoo.com

Website: http://klenursingbgm.edu.in

website: http://klenursingbgm.edu.in Recognized by : Indian Nursing Council (New Delhi) - Karnataka Nursing Council (Bengaluru, Karnataka)

Name of	Name of the	Name of the	Duration (hours	s)	Total	No of Students
the Course	Department	Course Coordinator	Theory	Practical	Hours	form INS
Respectful Maternity Care	OBG Nursing	Mrs. Laxmi Kamat	10 (7h 20m online module, 2h 30m videos)	20	30	92

Respectful Maternity Care (M1-S1-U4) Respectful Maternity Care (M1-S1-U4) Duration: 7h 20m Last updated on: May 31, 2022 Source: Fernandez Foundation Author: Evita Fernandez India Kaur Progress: 0 %	aastrika	What do you want to learn toda	33 ³ Q	
Durstion : 7h 20m Lest updated on : May 31, 2022 Source: Fornandez Foundation Aurhor: Evita Fernandez India Kaur		Respectful Mat	ternity Care (M1-	
Author: Evita Fernandez Indic 195		S1-U4)		
Author: Evita Fernandez mole indicate		Respectful Maternity Ca	re (M1-S1-U4)	FERNA
Start < Certificate		Last updated on : May 31, 2022 Source: Farnandez Foundation Author : Evita Fernandez Indie Kaur		FOUND
		Start Cortific	ate.	

Co-Ordinator KAHER INS, Belagavi KAHER INS, Belagavi

Principal KAHER INS, Belagavi





CERTIFICATE OF COMPLETION

Respectful Maternity Care (M1-S1-U4) by Ujwala Gawde Pandurang Completed On 2022-01-22












KLE Academy of Higher Education & Research, Deemed-to-be-University,

& HOSPITAL YELLUR ROAD BELAGAVI – 590 005.

Ph: 0831-2413863/2413862, Fax: 0831-2493777 www.klehomoeo.edu.in e-mail:kleuhmc@gmail.com prinhomeo@kledeemeduniversity.edu.in

VALUE ADDED COURSE ON

COUNSELLING SKILLS FUNDAMENTALS





Venue: Sushruta Hall ,KLE Centenary Charitable Hospital

Name of the course- COUNSELLING SKILLS FUNDAMENTALS

 Aim- The course aims to equip individuals with the fundamental knowledge and skills in counselling

Objectives-

- Delineate the key elements of successful helping
- Analyze personal values that could impact the helping relationship
- 3. Demonstrate how to clarify key issues
- Demonstrate attending skills
- Demonstrate active listening skills and responding skills
- 6. Demonstrate the skill of probing
- 7. Demonstrate the skill of summarizing
- Duration of the course -20 hrs
- Timing of the course- Saturday 3:00pm to 5:00pm
- Eligibility Criteria-UG students, Interns, and PG's
- Resource Person- Dr. Antony Carvelho
- Future Prospects

The course will help the students understand human behavior at different stages, recognize behavioral problems and examine strategies for positive behavior,, relate counselling theory to issues in counselling, develop an ethical approach to counselling.

Contact Details:

Dr. Rupali A. Telang M.D. (Hom)

Course Co-Ordinator,

KLE HOMOEOPATHIC MEDICAL COLLGE, YELLUR ROAD, BELAGAVI.

Email ID -kleuhmc@gmail.com

Ph no-0831-2413863